FY 2020-2021 Performance Evaluation System Report

LOUISIANA STATE CIVIL SERVICE

Byron P. Decoteau, Jr. Director Louisiana State Civil Service



Table of Contents

Statewide Summary	1
Department of Agriculture and Forestry	2
Department of Children and Family Services	4
Department of Corrections	
Department of Economic Development	
Department of Education	21
Department of Environmental Quality	
Department of Insurance	
Department of Natural Resources	
Department of Public Safety	
Department of Revenue	
State Civil Service Agencies	43
Department of Treasury	
Department of Wildlife and Fisheries	
Department of Culture, Recreation and Tourism	
Department of Transportation and Development/Sabine River Auth/LAPELS	61
Division of Administration	66
Education – Other	
Executive Department/Boards	79
Higher Education	104
Housing Authorities	
Louisiana Department of Health	
Louisiana Health Care Services Division	
Louisiana Workforce Commission	228
Office of Juvenile Justice	
Office of the Lieutenant Governor	
Ports, Levees Boards, Fresh Water Districts	
Public Service Commission	
Retirement Systems	
Secretary of State	
Veterans Affairs	
List of individual agencies who reported	
List of individual agencies with employee count who did not report	

FY20-21 Performance Evaluation System Report

In accordance with Civil Service Rule 10.10(b), state agencies are required to submit an annual Performance Evaluation System (PES) report to the Director of State Civil Service. The evaluations reported in this document are for the fiscal year (FY) which ended June 30, 2021.

The documents which are included in this report are as follows:

STATEWIDE SUMMARY REPORTS

The statewide summary report provides statistical information for all major departments, which reported PES information to State Civil Service for FY 2020-2021. It details the:

- number of employees that were rated;
- number of employees that were rated "Exceptional";
- number of employees that were rated "Successful";
- number of employees that were rated "Needs Improvement/Unsuccessful";
- number of employees that were "Not Evaluated"; and
- number of employees that were "Unrated".

The summary report also includes a graphical depiction of PES ratings for FY 2020-2021.

MAJOR AGENCY REPORTS

These reports provide the statistical data by major department and by individual agency. For example, the summary for the Department of Corrections includes all prisons, which fall under Corrections, including the Office of Adult Probation and Parole as well as Prison Enterprises. In addition, the report includes the PES data from each agency. Each major department summary includes the same categories of information as the Statewide Summary Report.

Statewide Unrated Evaluations for Fiscal Year 2020-2021

For Fiscal Year 2020-2021, there was a 0.53% increase in the statewide percentage of unrated employees, which was reported as 0.83% for Fiscal Year 2019-2020. The overall "Unrated" percentage was 1.36% of 34,364 classified employees for whom ratings were reported in Fiscal Year 2020-2021, and total number of ratings conducted represents 222 less employees for which evaluations were conducted than in Fiscal Year 2019-2020.

Unrated Category

The "Unrated" category reflects the number of employees for which an official evaluation as defined in Chapter 10 of the State Civil Service rules was conducted in violation of the rule. For example, any rating conducted outside of the specified time parameters established in Chapter 10 would constitute a rule violation, thereby resulting in an evaluation of "Unrated" for the employee.

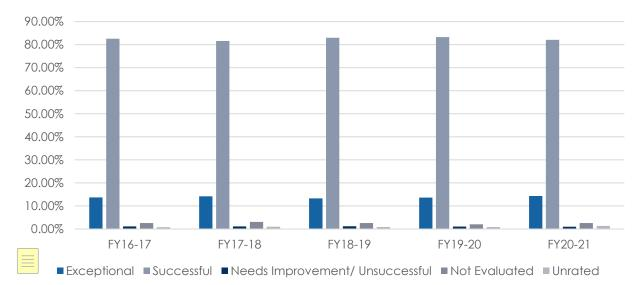
Not Evaluated Category

The "Not Evaluated" category allows for the evaluation of employees who transferred between agencies or were hired near the end of the evaluation year. This category provides a mechanism for supervisors to assign an evaluation without penalty when an employee has worked at the new agency fewer than three months within the performance evaluation year, and the appointing authority has determined that an insufficient amount of time has elapsed to conduct an adequate evaluation of the new employee. The "Not Evaluated" category is distinguished from the "Unrated" evaluations which are used when violations of Chapter 10 of the State Civil Service Rules occur.

AGENCIES NOT REPORTING

Included in this report is a list of agencies that did not report employee evaluations for Fiscal Year 2020-2021.

Performance Evaluations – 5-Year Trend



The chart below depicts the Statewide Summary over the last five fiscal years.

Trend of Statewide Performance Evaluations					
	FY16-17	FY17-18	FY18-19	FY19-20	FY20-21
Exceptional	13.70%	14.18%	13.25%	13.65%	14.32%
Successful	82.56%	81.61%	83.00%	83.26%	82.12%
Needs Improvement/ Unsuccessful	1.15%	1.11%	1.17%	1.09%	0.99%
Not Evaluated	2.59%	3.10%	2.58%	2.00%	2.57%
Unrated	0.79%	0.97%	0.87%	0.83%	1.36%



PES Annual Report - Fiscal Year 2020-2021

Department	Pages
STATEWIDE	1
DEPARTMENT OF AGRICULTURE AND FORESTRY	2-3
DEPARTMENT OF CHILDREN & FAMILY SERVICES	4 – 5
DEPARTMENT OF CORRECTIONS	6 – 17
DEPARTMENT OF ECONOMIC DEVELOPMENT	18 – 20
DEPARTMENT OF EDUCATION	21 – 22
DEPARTMENT OF ENVIRONMENTAL QUALITY	23 – 24
DEPARTMENT OF INSURANCE	25 – 26
DEPARTMENT OF NATURAL RESOURCES	27 – 31
DEPARTMENT OF PUBLIC SAFETY	32 – 40
DEPARTMENT OF REVENUE	41 – 42
DEPARTMENT OF STATE CIVIL SERVICE AGENCIES	43 – 46
DEPARTMENT OF TREASURY	47 – 48
DEPARTMENT OF WILDLIFE AND FISHERIES	49 – 53
DEPT OF CULTURE, RECREATION AND TOURISM	54 - 60
DEPT OF TRANSPORTATION AND DEVELOPMENT	61 – 65
DIVISION OF ADMINISTRATION	66 – 72
EDUCATION - OTHER	73 – 78
EXECUTIVE DEPARTMENT / BOARDS	79 – 103
HIGHER EDUCATION	104 – 138
HOUSING AUTHORITIES	139 – 195
LOUISIANA DEPARTMENT OF HEALTH	196 – 224
LOUISIANA HEALTH CARE SERVICES DIVISION	225 – 227
LOUISIANA WORKFORCE COMMISSION	228 – 231
OFFICE OF JUVENILE JUSTICE	232 – 233
OFFICE OF THE LIEUTENANT GOVERNOR	234 – 235

PORTS, LEVEE BOARDS, FRESH WATER DISTRICTS	236 – 254
PUBLIC SERVICE COMMISSION	255 – 256
RETIREMENT SYSTEMS	257 – 261
SECRETARY OF STATE	262 – 263
VETERANS AFFAIRS	264 – 270
REPORTING AGENCY LIST	271 – 276
NON-REPORTING AGENCY LIST	277

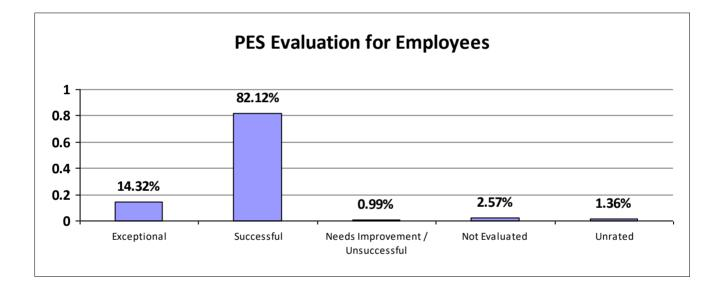


STATE CIVIL SERVICE

PES Annual Report - Fiscal Year 2020-2021

STATEWIDE

Performance Year 07/01/2020 - 06/30/2021	Total # of Employees	Total %
Number of employees that were rated	34,364	100%
Number of employees that were rated Exceptional	4,922	14.32%
Number of employees that were rated Successful	28,220	82.12%
Number of employees that were rated Needs Improvement/Unsuccessful	339	0.99%
Number of employees that were Not Evaluated	883	2.57%
Number of employees that were Unrated	468	1.36%



Information contained within this report reflects unaudited data provided directly to the Louisiana Department of State Civil Service by each state agency. Inconsistencies found throughout the report may be attributed to personnel changes not properly reflected in the agency's human resources information system during the performance evaluation period.



PES Annual Report - Fiscal Year 2020-2021

Major Department: DEPARTMENT OF AGRICULTURE AND FORESTRY

Performance Year 07/01/2020 - 06/30/2021	Total # of Employees	Total %
Number of employees that were rated	522	100%
Number of employees that were unrated	0	0.00%
Number of employees that were rated Exceptional	46	9%
Number of employees that were rated Successful	465	89.08%
Number of employees that were rated Needs Improvement / Unsuccessful	2	0%
Number of employees that were rated Not Evaluated	9	1.72%
Number of employees that were rated Unrated	0	0%

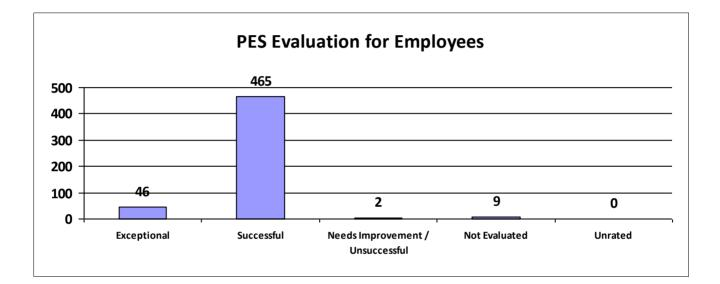


STATE CIVIL SERVICE

PES Annual Report - Fiscal Year 2020-2021

Agency: DAF-Agriculture & Forestry

Performance Year 07/01/2020 - 06/30/2021	Total # of Employees	Total %
Number of employees that were rated	522	100%
Number of employees that were unrated	0	0%





PES Annual Report - Fiscal Year 2020-2021

Major Department: DEPARTMENT OF CHILDREN & FAMILY SERVICES

Performance Year 07/01/2020 - 06/30/2021	Total # of Employees	Total %
Number of employees that were rated	3,206	100%
Number of employees that were unrated	59	1.84%
Number of employees that were rated Exceptional	113	4%
Number of employees that were rated Successful	3,005	93.73%
Number of employees that were rated Needs Improvement / Unsuccessful	28	1%
Number of employees that were rated Not Evaluated	60	1.87%
Number of employees that were rated Unrated	59	2%

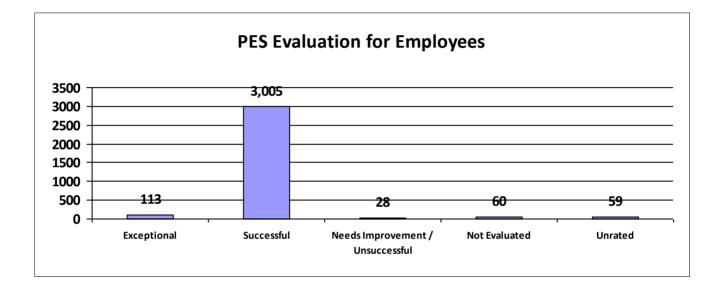


STATE CIVIL SERVICE

PES Annual Report - Fiscal Year 2020-2021

Agency: DCFS-Off of Children & Family Services

Performance Year 07/01/2020 - 06/30/2021	Total # of Employees	Total %
Number of employees that were rated	3,206	100%
Number of employees that were unrated	59	2%





PES Annual Report - Fiscal Year 2020-2021

Major Department: DEPARTMENT OF CORRECTIONS

Performance Year 07/01/2020 - 06/30/2021	Total # of Employees	Total %
Number of employees that were rated	4,157	100%
Number of employees that were unrated	0	0.00%
Number of employees that were rated Exceptional	604	15%
Number of employees that were rated Successful	3,399	81.77%
Number of employees that were rated Needs Improvement / Unsuccessful	13	0%
Number of employees that were rated Not Evaluated	141	3.39%
Number of employees that were rated Unrated	0	0%

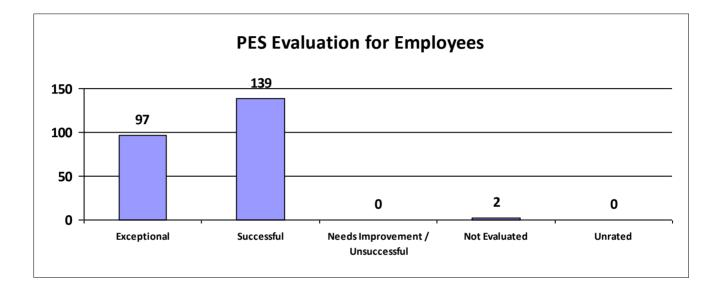


STATE CIVIL SERVICE

PES Annual Report - Fiscal Year 2020-2021

Agency: DOC-Administration

Performance Year 07/01/2020 - 06/30/2021	Total # of Employees	Total %
Number of employees that were rated	238	100%
Number of employees that were unrated	0	0%



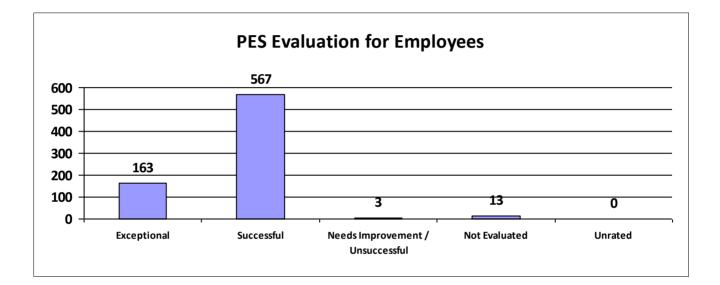


STATE CIVIL SERVICE

PES Annual Report - Fiscal Year 2020-2021

Agency: DOC-Adult Probation and Parole

Performance Year 07/01/2020 - 06/30/2021	Total # of Employees	Total %
Number of employees that were rated	746	100%
Number of employees that were unrated	0	0%



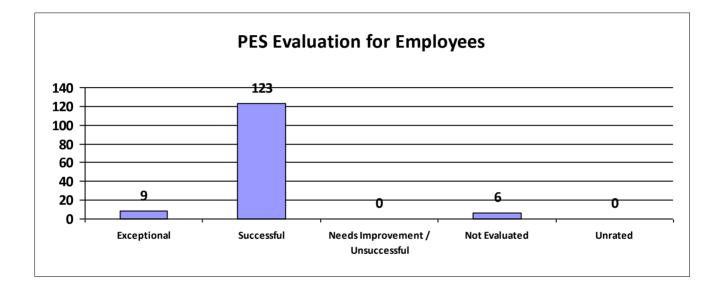


STATE CIVIL SERVICE

PES Annual Report - Fiscal Year 2020-2021

Agency: DOC-Allen Correctional Centr

Performance Year 07/01/2020 - 06/30/2021	Total # of Employees	Total %
Number of employees that were rated	138	100%
Number of employees that were unrated	0	0%



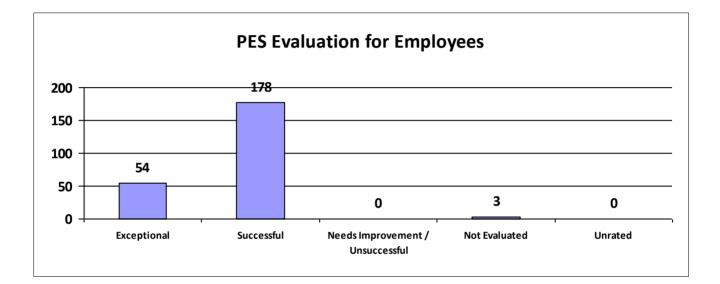


STATE CIVIL SERVICE

PES Annual Report - Fiscal Year 2020-2021

Agency: DOC-David Wade Correction Ctr

Performance Year 07/01/2020 - 06/30/2021	Total # of Employees	Total %
Number of employees that were rated	235	100%
Number of employees that were unrated	0	0%



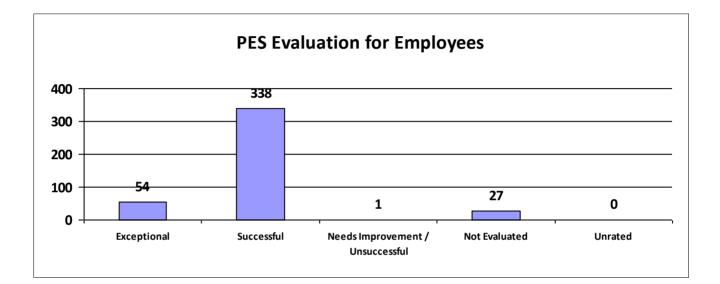


STATE CIVIL SERVICE

PES Annual Report - Fiscal Year 2020-2021

Agency: DOC-Dixon Correctional Inst

Performance Year 07/01/2020 - 06/30/2021	Total # of Employees	Total %
Number of employees that were rated	420	100%
Number of employees that were unrated	0	0%



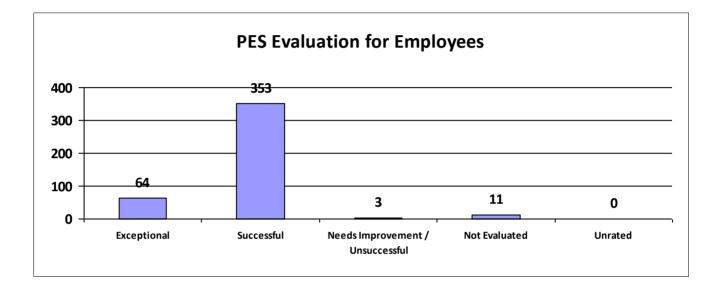


STATE CIVIL SERVICE

PES Annual Report - Fiscal Year 2020-2021

Agency: DOC-Elayn Hunt Correction Ctr

Performance Year 07/01/2020 - 06/30/2021	Total # of Employees	Total %
Number of employees that were rated	431	100%
Number of employees that were unrated	0	0%



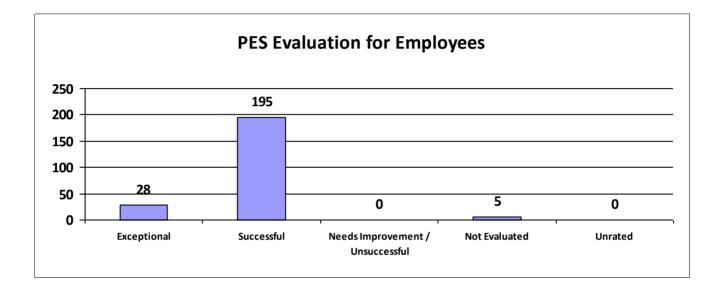


STATE CIVIL SERVICE

PES Annual Report - Fiscal Year 2020-2021

Agency: DOC-La Correctional Inst Women

Performance Year 07/01/2020 - 06/30/2021	Total # of Employees	Total %
Number of employees that were rated	228	100%
Number of employees that were unrated	0	0%



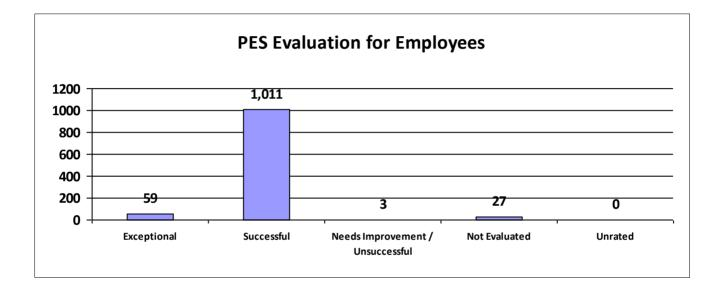


STATE CIVIL SERVICE

PES Annual Report - Fiscal Year 2020-2021

Agency: DOC-La State Penitentiary

Performance Year 07/01/2020 - 06/30/2021	Total # of Employees	Total %
Number of employees that were rated	1,100	100%
Number of employees that were unrated	0	0%



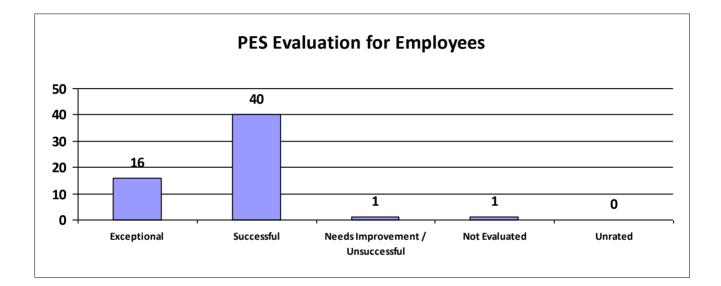


STATE CIVIL SERVICE

PES Annual Report - Fiscal Year 2020-2021

Agency: DOC-Prison Enterprises

Performance Year 07/01/2020 - 06/30/2021	Total # of Employees	Total %
Number of employees that were rated	58	100%
Number of employees that were unrated	0	0%



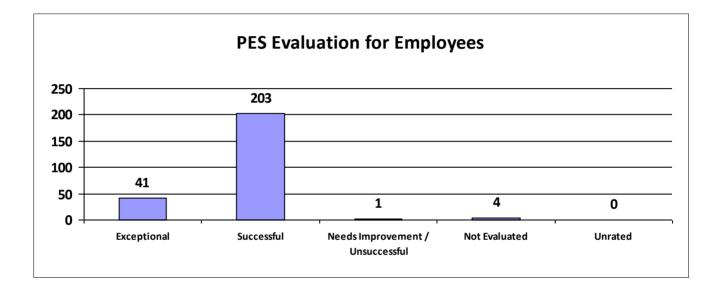


STATE CIVIL SERVICE

PES Annual Report - Fiscal Year 2020-2021

Agency: DOC-Rayburn Correctional Ctr

Performance Year 07/01/2020 - 06/30/2021	Total # of Employees	Total %
Number of employees that were rated	249	100%
Number of employees that were unrated	0	0%



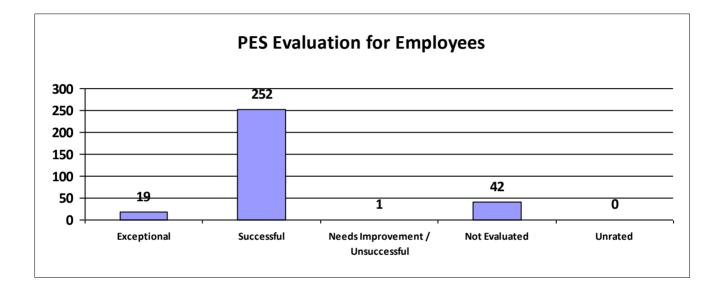


STATE CIVIL SERVICE

PES Annual Report - Fiscal Year 2020-2021

Agency: DOC-Raymond Laborde Corr Ctr

Performance Year 07/01/2020 - 06/30/2021	Total # of Employees	Total %
Number of employees that were rated	314	100%
Number of employees that were unrated	0	0%





PES Annual Report - Fiscal Year 2020-2021

Major Department: DEPARTMENT OF ECONOMIC DEVELOPMENT

Performance Year 07/01/2020 - 06/30/2021	Total # of Employees	Total %
Number of employees that were rated	58	100%
Number of employees that were unrated	0	0.00%
Number of employees that were rated Exceptional	24	41%
Number of employees that were rated Successful	31	53.45%
Number of employees that were rated Needs Improvement / Unsuccessful	1	2%
Number of employees that were rated Not Evaluated	2	3.45%
Number of employees that were rated Unrated	0	0%

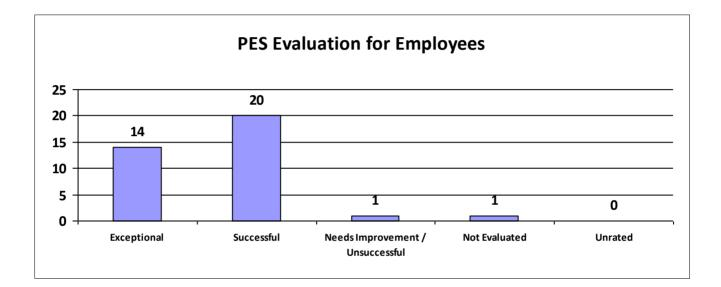


STATE CIVIL SERVICE

PES Annual Report - Fiscal Year 2020-2021

Agency: DED-Off of Business Development

Performance Year 07/01/2020 - 06/30/2021	Total # of Employees	Total %
Number of employees that were rated	36	100%
Number of employees that were unrated	0	0%



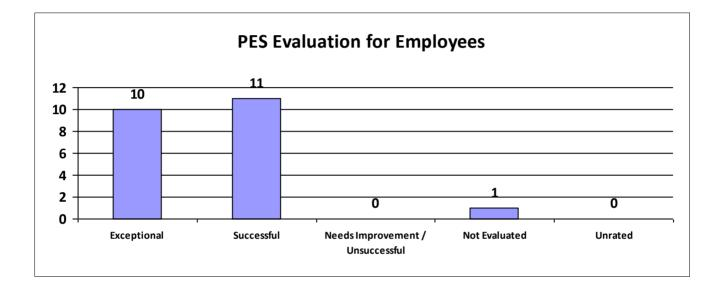


STATE CIVIL SERVICE

PES Annual Report - Fiscal Year 2020-2021

Agency: DED-Off of the Secretary

Performance Year 07/01/2020 - 06/30/2021	Total # of Employees	Total %
Number of employees that were rated	22	100%
Number of employees that were unrated	0	0%





PES Annual Report - Fiscal Year 2020-2021

Major Department: DEPARTMENT OF EDUCATION

Performance Year 07/01/2020 - 06/30/2021	Total # of Employees	Total %
Number of employees that were rated	410	100%
Number of employees that were unrated	0	0.00%
Number of employees that were rated Exceptional	56	14%
Number of employees that were rated Successful	335	81.71%
Number of employees that were rated Needs Improvement / Unsuccessful	1	0%
Number of employees that were rated Not Evaluated	18	4.39%
Number of employees that were rated Unrated	0	0%

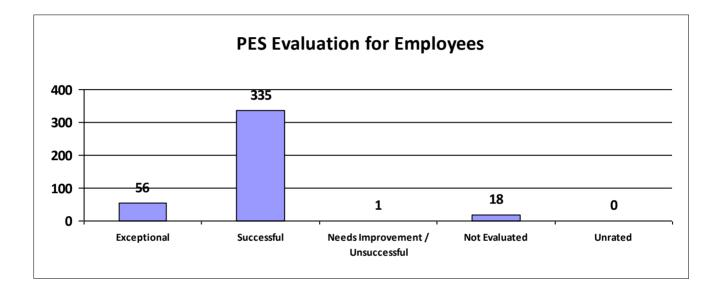


STATE CIVIL SERVICE

PES Annual Report - Fiscal Year 2020-2021

Agency: DOE-State Activities

Performance Year 07/01/2020 - 06/30/2021	Total # of Employees	Total %
Number of employees that were rated	410	100%
Number of employees that were unrated	0	0%





PES Annual Report - Fiscal Year 2020-2021

Major Department: DEPARTMENT OF ENVIRONMENTAL QUALITY

Performance Year 07/01/2020 - 06/30/2021	Total # of Employees	Total %
Number of employees that were rated	651	100%
Number of employees that were unrated	0	0.00%
Number of employees that were rated Exceptional	63	10%
Number of employees that were rated Successful	570	87.56%
Number of employees that were rated Needs Improvement / Unsuccessful	8	1%
Number of employees that were rated Not Evaluated	10	1.54%
Number of employees that were rated Unrated	0	0%

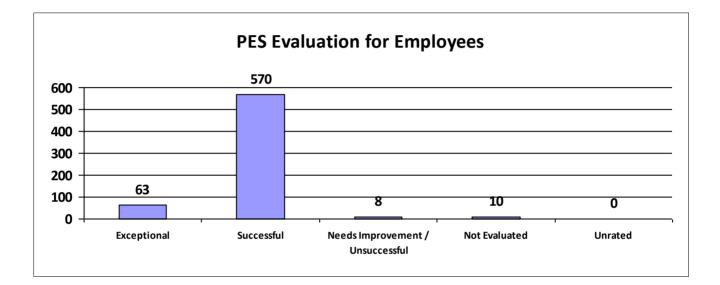


STATE CIVIL SERVICE

PES Annual Report - Fiscal Year 2020-2021

Agency: Dept of Environmental Quality

Performance Year 07/01/2020 - 06/30/2021	Total # of Employees	Total %
Number of employees that were rated	651	100%
Number of employees that were unrated	0	0%





PES Annual Report - Fiscal Year 2020-2021

Major Department: DEPARTMENT OF INSURANCE

Performance Year 07/01/2020 - 06/30/2021	Total # of Employees	Total %
Number of employees that were rated	190	100%
Number of employees that were unrated	0	0.00%
Number of employees that were rated Exceptional	7	4%
Number of employees that were rated Successful	182	95.79%
Number of employees that were rated Needs Improvement / Unsuccessful	0	0%
Number of employees that were rated Not Evaluated	1	0.53%
Number of employees that were rated Unrated	0	0%

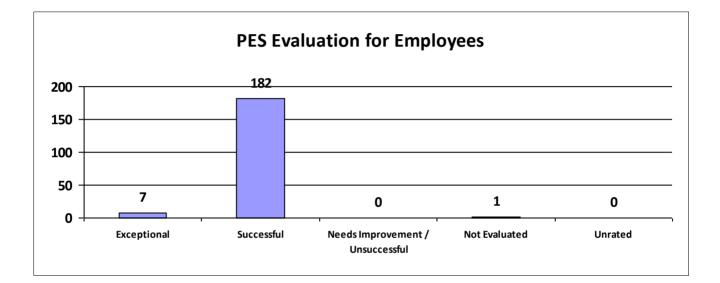


STATE CIVIL SERVICE

PES Annual Report - Fiscal Year 2020-2021

Agency: DOI-Commissioner of Insurance

Performance Year 07/01/2020 - 06/30/2021	Total # of Employees	Total %
Number of employees that were rated	190	100%
Number of employees that were unrated	0	0%





PES Annual Report - Fiscal Year 2020-2021

Major Department: DEPARTMENT OF NATURAL RESOURCES

Performance Year 07/01/2020 - 06/30/2021	Total # of Employees	Total %
Number of employees that were rated	254	100%
Number of employees that were unrated	0	0.00%
Number of employees that were rated Exceptional	54	21%
Number of employees that were rated Successful	197	77.56%
Number of employees that were rated Needs Improvement / Unsuccessful	0	0%
Number of employees that were rated Not Evaluated	3	1.18%
Number of employees that were rated Unrated	0	0%

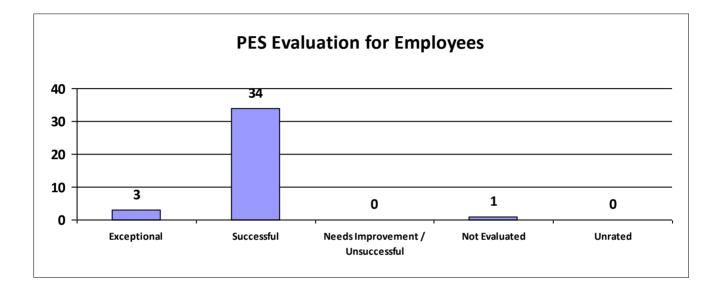


STATE CIVIL SERVICE

PES Annual Report - Fiscal Year 2020-2021

Agency: DNR-Off of Coastal Management

Performance Year 07/01/2020 - 06/30/2021	Total # of Employees	Total %
Number of employees that were rated	38	100%
Number of employees that were unrated	0	0%



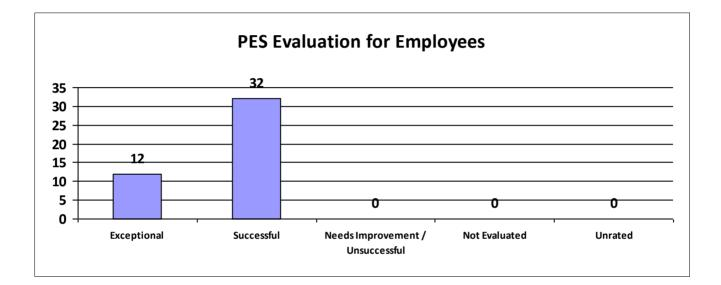


STATE CIVIL SERVICE

PES Annual Report - Fiscal Year 2020-2021

Agency: DNR-Off of Mineral Resources

Performance Year 07/01/2020 - 06/30/2021	Total # of Employees	Total %
Number of employees that were rated	44	100%
Number of employees that were unrated	0	0%



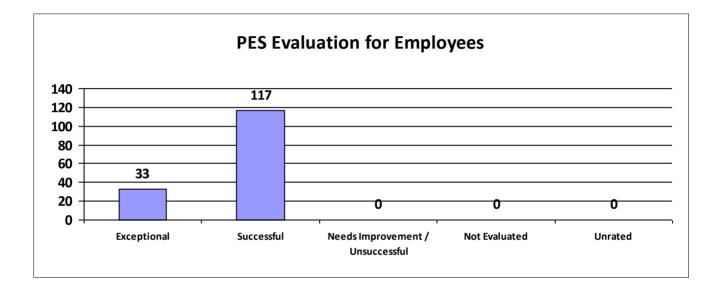


STATE CIVIL SERVICE

PES Annual Report - Fiscal Year 2020-2021

Agency: DNR-Office of Conservation

Performance Year 07/01/2020 - 06/30/2021	Total # of Employees	Total %
Number of employees that were rated	150	100%
Number of employees that were unrated	0	0%



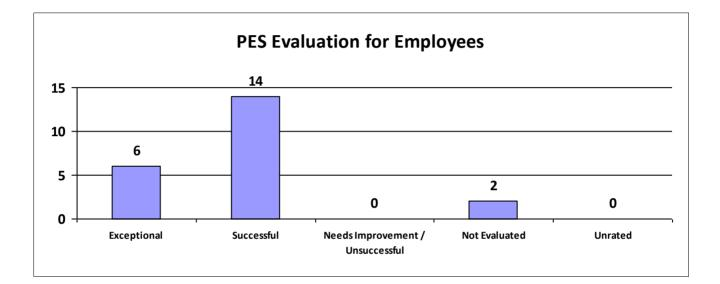


STATE CIVIL SERVICE

PES Annual Report - Fiscal Year 2020-2021

Agency: DNR-Office of the Secretary

Performance Year 07/01/2020 - 06/30/2021	Total # of Employees	Total %
Number of employees that were rated	22	100%
Number of employees that were unrated	0	0%





PES Annual Report - Fiscal Year 2020-2021

Major Department: DEPARTMENT OF PUBLIC SAFETY

Performance Year 07/01/2020 - 06/30/2021	Total # of Employees	Total %
Number of employees that were rated	2,226	100%
Number of employees that were unrated	7	0.31%
Number of employees that were rated Exceptional	908	41%
Number of employees that were rated Successful	1,288	57.86%
Number of employees that were rated Needs Improvement / Unsuccessful	10	0%
Number of employees that were rated Not Evaluated	20	0.90%
Number of employees that were rated Unrated	7	0%

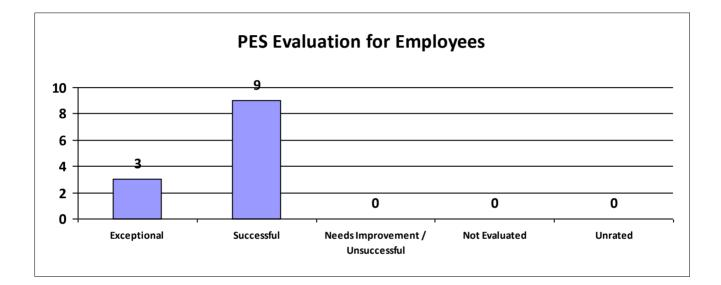


STATE CIVIL SERVICE

PES Annual Report - Fiscal Year 2020-2021

Agency: DPS-La Highway Safety Comm

Performance Year 07/01/2020 - 06/30/2021	Total # of Employees	Total %
Number of employees that were rated	12	100%
Number of employees that were unrated	0	0%



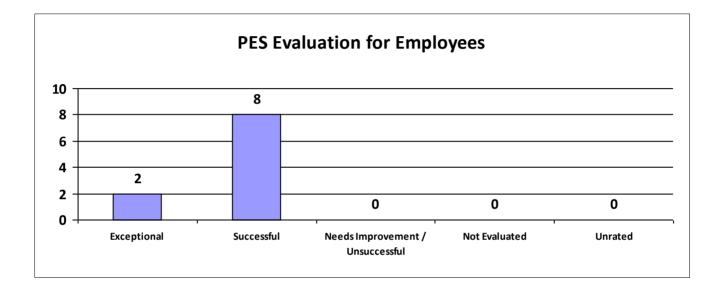


STATE CIVIL SERVICE

PES Annual Report - Fiscal Year 2020-2021

Agency: DPS-Liquefied Petrol Gas Comm

Performance Year 07/01/2020 - 06/30/2021	Total # of Employees	Total %
Number of employees that were rated	10	100%
Number of employees that were unrated	0	0%



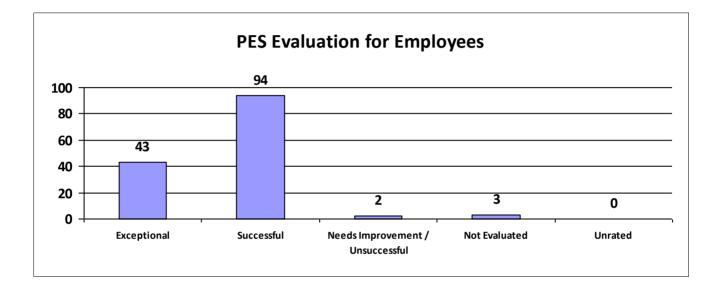


STATE CIVIL SERVICE

PES Annual Report - Fiscal Year 2020-2021

Agency: DPS-Off of State Fire Marshal

Performance Year 07/01/2020 - 06/30/2021	Total # of Employees	Total %
Number of employees that were rated	142	100%
Number of employees that were unrated	0	0%



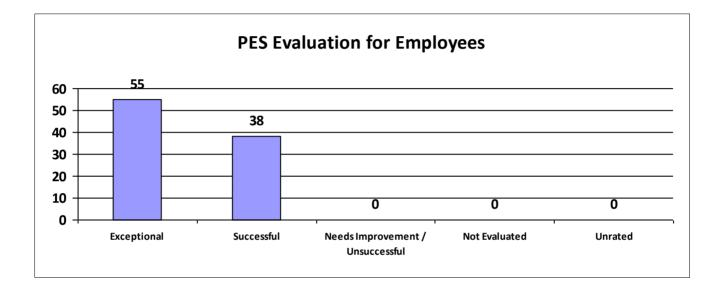


STATE CIVIL SERVICE

PES Annual Report - Fiscal Year 2020-2021

Agency: DPS-Office of Mgt and Finance

Performance Year 07/01/2020 - 06/30/2021	Total # of Employees	Total %
Number of employees that were rated	93	100%
Number of employees that were unrated	0	0%



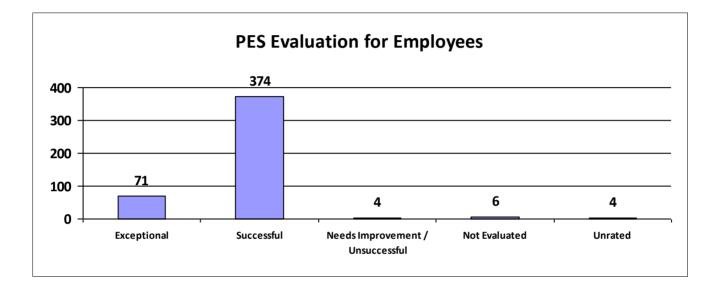


STATE CIVIL SERVICE

PES Annual Report - Fiscal Year 2020-2021

Agency: DPS-Office of Motor Vehicles

Performance Year 07/01/2020 - 06/30/2021	Total # of Employees	Total %
Number of employees that were rated	455	100%
Number of employees that were unrated	4	1%



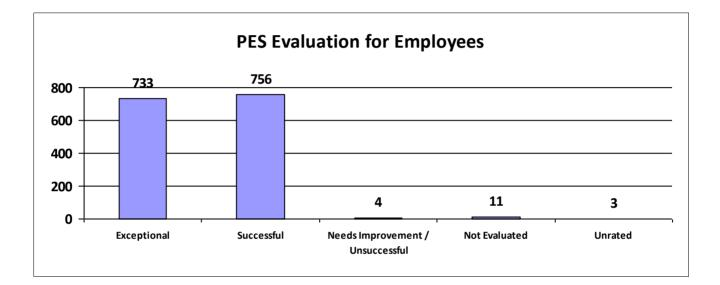


STATE CIVIL SERVICE

PES Annual Report - Fiscal Year 2020-2021

Agency: DPS-Office of State Police

Performance Year 07/01/2020 - 06/30/2021	Total # of Employees	Total %
Number of employees that were rated	1,504	100%
Number of employees that were unrated	3	0%



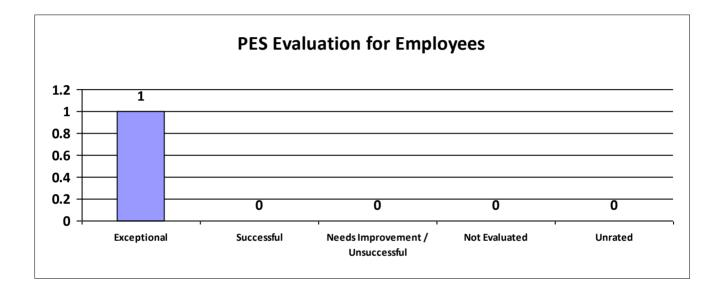


STATE CIVIL SERVICE

PES Annual Report - Fiscal Year 2020-2021

Agency: Private Investigator Examiners

Performance Year 07/01/2020 - 06/30/2021	Total # of Employees	Total %
Number of employees that were rated	1	100%
Number of employees that were unrated	0	0%



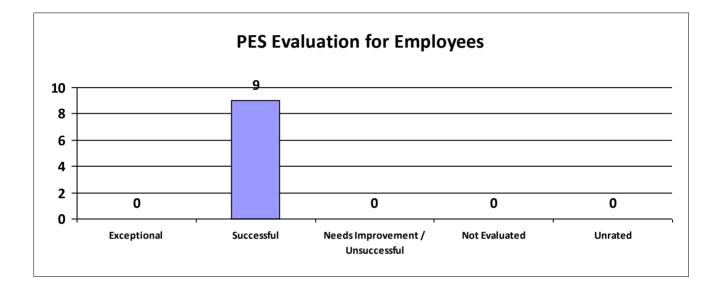


STATE CIVIL SERVICE

PES Annual Report - Fiscal Year 2020-2021

Agency: Private Security Examiners

Performance Year 07/01/2020 - 06/30/2021	Total # of Employees	Total %
Number of employees that were rated	9	100%
Number of employees that were unrated	0	0%





PES Annual Report - Fiscal Year 2020-2021

Major Department: DEPARTMENT OF REVENUE

Performance Year 07/01/2020 - 06/30/2021	Total # of Employees	Total %
Number of employees that were rated	585	100%
Number of employees that were unrated	1	0.17%
Number of employees that were rated Exceptional	25	4%
Number of employees that were rated Successful	541	92.48%
Number of employees that were rated Needs Improvement / Unsuccessful	14	2%
Number of employees that were rated Not Evaluated	5	0.85%
Number of employees that were rated Unrated	1	0%

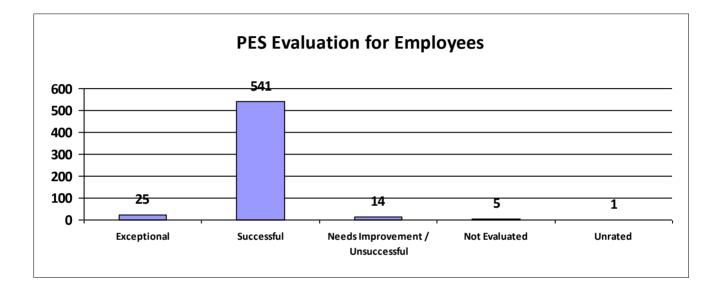


STATE CIVIL SERVICE

PES Annual Report - Fiscal Year 2020-2021

Agency: DOR-Office of Revenue

Performance Year 07/01/2020 - 06/30/2021	Total # of Employees	Total %
Number of employees that were rated	585	100%
Number of employees that were unrated	1	0%





PES Annual Report - Fiscal Year 2020-2021

Major Department: DEPARTMENT OF STATE CIVIL SERVICE AGENCIES

Performance Year 07/01/2020 - 06/30/2021	Total # of Employees	Total %
Number of employees that were rated	151	100%
Number of employees that were unrated	0	0.00%
Number of employees that were rated Exceptional	24	16%
Number of employees that were rated Successful	125	82.78%
Number of employees that were rated Needs Improvement / Unsuccessful	1	1%
Number of employees that were rated Not Evaluated	1	0.66%
Number of employees that were rated Unrated	0	0%

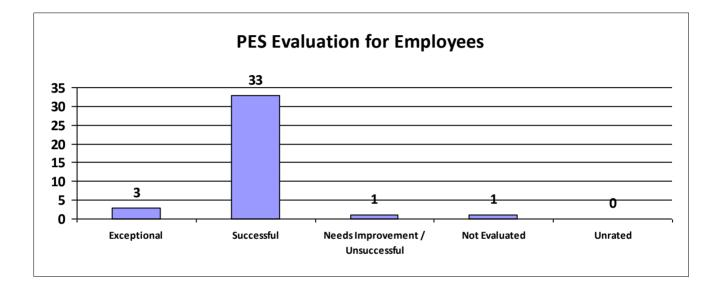


STATE CIVIL SERVICE

PES Annual Report - Fiscal Year 2020-2021

Agency: CS-Ethics Administration

Performance Year 07/01/2020 - 06/30/2021	Total # of Employees	Total %
Number of employees that were rated	38	100%
Number of employees that were unrated	0	0%



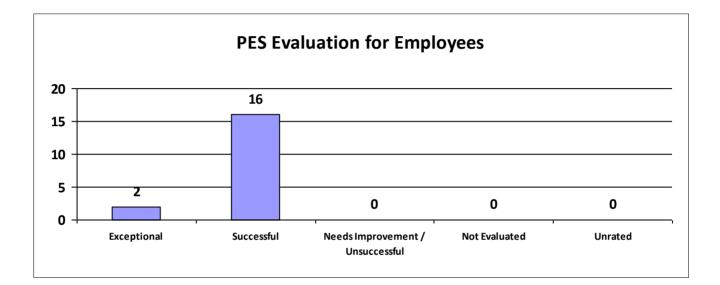


STATE CIVIL SERVICE

PES Annual Report - Fiscal Year 2020-2021

Agency: CS-Municipal Fire & Police

Performance Year 07/01/2020 - 06/30/2021	Total # of Employees	Total %
Number of employees that were rated	18	100%
Number of employees that were unrated	0	0%



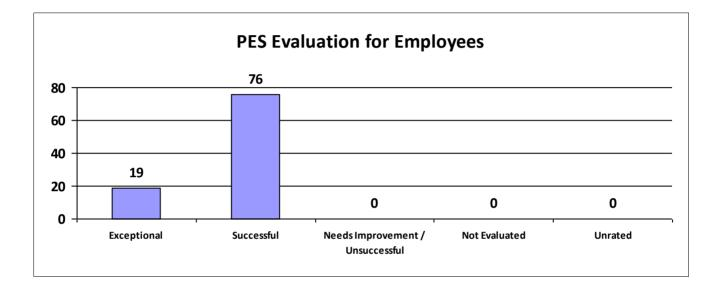


STATE CIVIL SERVICE

PES Annual Report - Fiscal Year 2020-2021

Agency: CS-State Civil Service

Performance Year 07/01/2020 - 06/30/2021	Total # of Employees	Total %
Number of employees that were rated	95	100%
Number of employees that were unrated	0	0%





PES Annual Report - Fiscal Year 2020-2021

Major Department: DEPARTMENT OF TREASURY

Performance Year 07/01/2020 - 06/30/2021	Total # of Employees	Total %
Number of employees that were rated	39	100%
Number of employees that were unrated	0	0.00%
Number of employees that were rated Exceptional	10	26%
Number of employees that were rated Successful	27	69.23%
Number of employees that were rated Needs Improvement / Unsuccessful	0	0%
Number of employees that were rated Not Evaluated	2	5.13%
Number of employees that were rated Unrated	0	0%

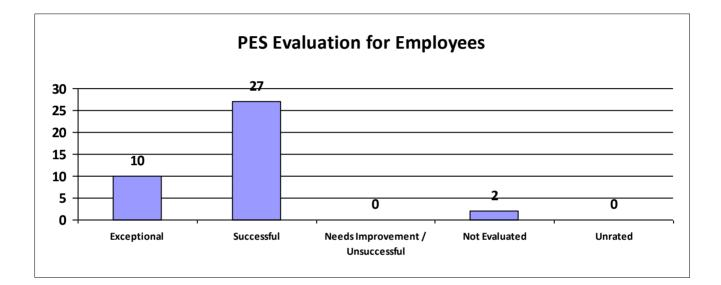


STATE CIVIL SERVICE

PES Annual Report - Fiscal Year 2020-2021

Agency: STO-State Treasurer

Performance Year 07/01/2020 - 06/30/2021	Total # of Employees	Total %
Number of employees that were rated	39	100%
Number of employees that were unrated	0	0%





PES Annual Report - Fiscal Year 2020-2021

Major Department: DEPARTMENT OF WILDLIFE AND FISHERIES

Performance Year 07/01/2020 - 06/30/2021	Total # of Employees	Total %
Number of employees that were rated	699	100%
Number of employees that were unrated	0	0.00%
Number of employees that were rated Exceptional	15	2%
Number of employees that were rated Successful	676	96.71%
Number of employees that were rated Needs Improvement / Unsuccessful	0	0%
Number of employees that were rated Not Evaluated	8	1.14%
Number of employees that were rated Unrated	0	0%

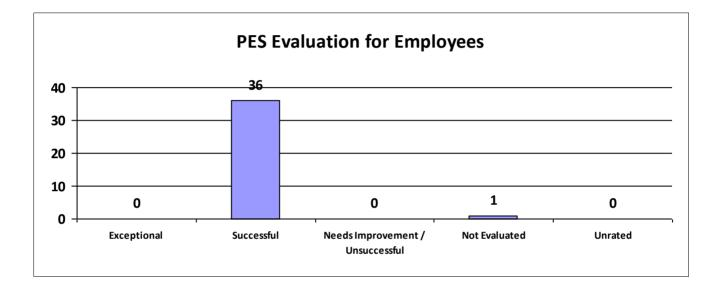


STATE CIVIL SERVICE

PES Annual Report - Fiscal Year 2020-2021

Agency: WLF-Off of Mgt & Finance

Performance Year 07/01/2020 - 06/30/2021	Total # of Employees	Total %
Number of employees that were rated	37	100%
Number of employees that were unrated	0	0%



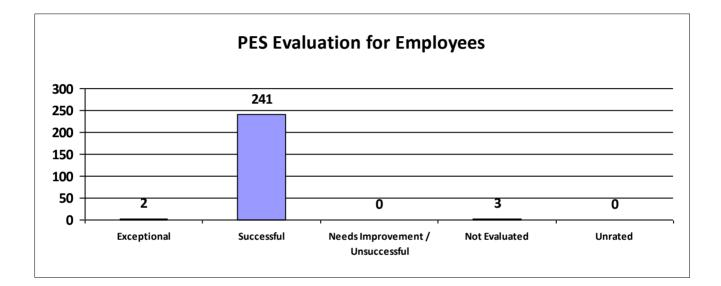


STATE CIVIL SERVICE

PES Annual Report - Fiscal Year 2020-2021

Agency: WLF-Off of Secretary

Performance Year 07/01/2020 - 06/30/2021	Total # of Employees	Total %
Number of employees that were rated	246	100%
Number of employees that were unrated	0	0%



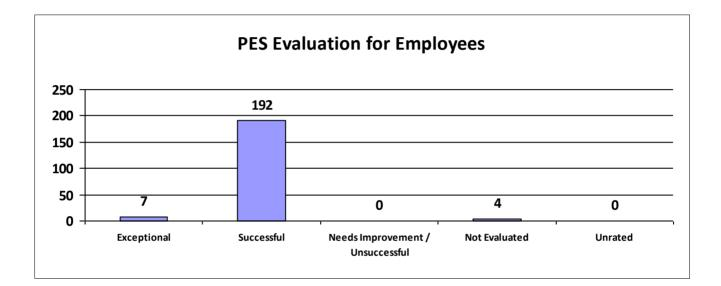


STATE CIVIL SERVICE

PES Annual Report - Fiscal Year 2020-2021

Agency: WLF-Office of Wildlife

Performance Year 07/01/2020 - 06/30/2021	Total # of Employees	Total %
Number of employees that were rated	203	100%
Number of employees that were unrated	0	0%



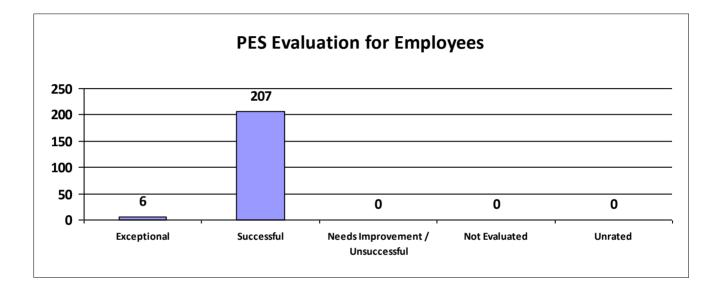


STATE CIVIL SERVICE

PES Annual Report - Fiscal Year 2020-2021

Agency: WLF-Office of Fisheries

Performance Year 07/01/2020 - 06/30/2021	Total # of Employees	Total %
Number of employees that were rated	213	100%
Number of employees that were unrated	0	0%





PES Annual Report - Fiscal Year 2020-2021

Major Department: DEPT OF CULTURE, RECREATION AND TOURISM

Performance Year 07/01/2020 - 06/30/2021	Total # of Employees	Total %
Number of employees that were rated	483	100%
Number of employees that were unrated	0	0.00%
Number of employees that were rated Exceptional	74	15%
Number of employees that were rated Successful	401	83.02%
Number of employees that were rated Needs Improvement / Unsuccessful	4	1%
Number of employees that were rated Not Evaluated	4	0.83%
Number of employees that were rated Unrated	0	0%

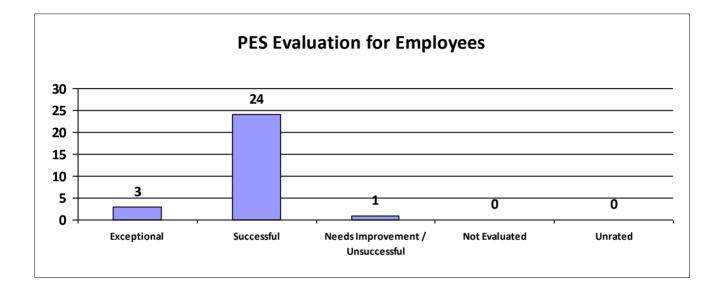


STATE CIVIL SERVICE

PES Annual Report - Fiscal Year 2020-2021

Agency: CRT-Off of Cultural Dev

Performance Year 07/01/2020 - 06/30/2021	Total # of Employees	Total %
Number of employees that were rated	28	100%
Number of employees that were unrated	0	0%



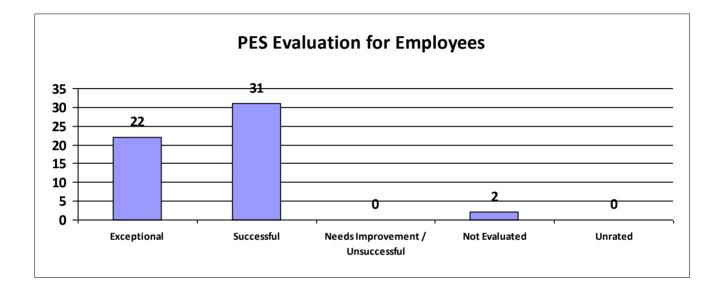


STATE CIVIL SERVICE

PES Annual Report - Fiscal Year 2020-2021

Agency: CRT-Off of State Museum

Performance Year 07/01/2020 - 06/30/2021	Total # of Employees	Total %
Number of employees that were rated	55	100%
Number of employees that were unrated	0	0%



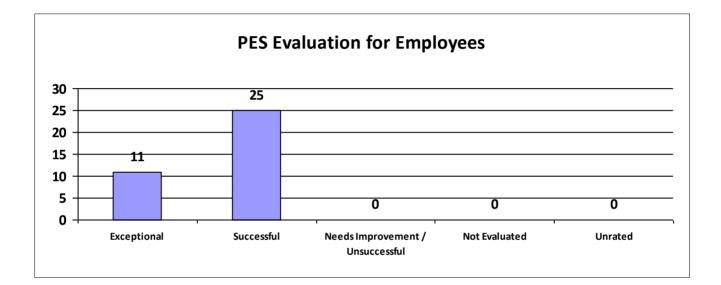


STATE CIVIL SERVICE

PES Annual Report - Fiscal Year 2020-2021

Agency: CRT-Off of the Secretary

Performance Year 07/01/2020 - 06/30/2021	Total # of Employees	Total %
Number of employees that were rated	36	100%
Number of employees that were unrated	0	0%



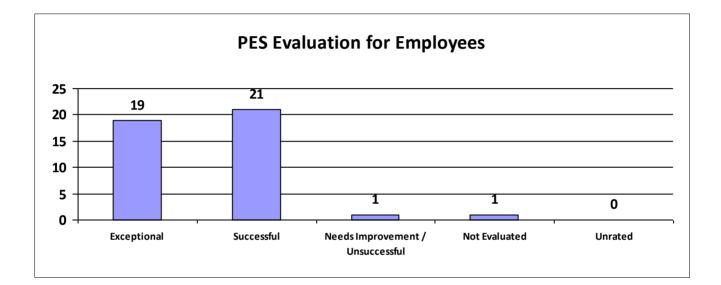


STATE CIVIL SERVICE

PES Annual Report - Fiscal Year 2020-2021

Agency: CRT-Off of the State Library

Performance Year 07/01/2020 - 06/30/2021	Total # of Employees	Total %
Number of employees that were rated	42	100%
Number of employees that were unrated	0	0%



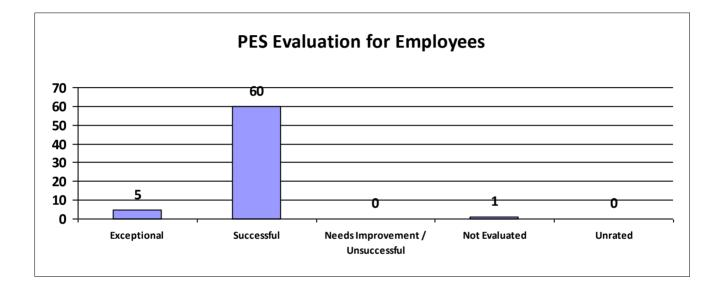


STATE CIVIL SERVICE

PES Annual Report - Fiscal Year 2020-2021

Agency: CRT-Off of Tourism

Performance Year 07/01/2020 - 06/30/2021	Total # of Employees	Total %
Number of employees that were rated	66	100%
Number of employees that were unrated	0	0%



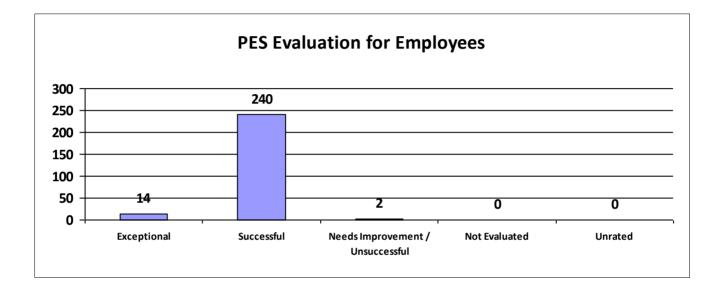


STATE CIVIL SERVICE

PES Annual Report - Fiscal Year 2020-2021

Agency: CRT-Office of State Parks

Performance Year 07/01/2020 - 06/30/2021	Total # of Employees	Total %
Number of employees that were rated	256	100%
Number of employees that were unrated	0	0%





PES Annual Report - Fiscal Year 2020-2021

Major Department: DEPT OF TRANSPORTATION AND DEVELOPMENT

Performance Year 07/01/2020 - 06/30/2021	Total # of Employees	Total %
Number of employees that were rated	3,878	100%
Number of employees that were unrated	3	0.08%
Number of employees that were rated Exceptional	537	14%
Number of employees that were rated Successful	3,235	83.42%
Number of employees that were rated Needs Improvement / Unsuccessful	15	0%
Number of employees that were rated Not Evaluated	91	2.35%
Number of employees that were rated Unrated	3	0%

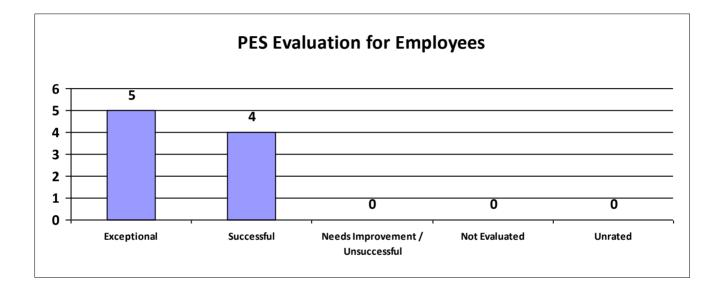


STATE CIVIL SERVICE

PES Annual Report - Fiscal Year 2020-2021

Agency: Bd of Reg Prof Eng & Land Surv

Performance Year 07/01/2020 - 06/30/2021	Total # of Employees	Total %
Number of employees that were rated	9	100%
Number of employees that were unrated	0	0%



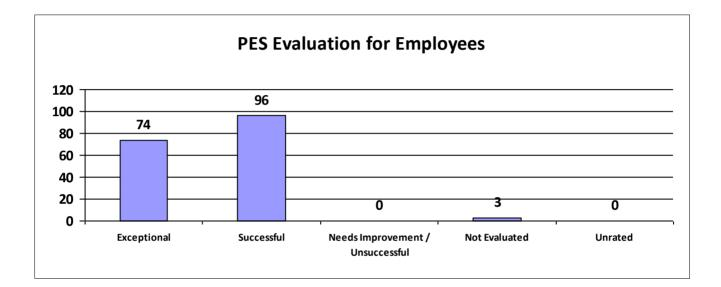


STATE CIVIL SERVICE

PES Annual Report - Fiscal Year 2020-2021

Agency: DOTD-Administration

Performance Year 07/01/2020 - 06/30/2021	Total # of Employees	Total %
Number of employees that were rated	173	100%
Number of employees that were unrated	0	0%



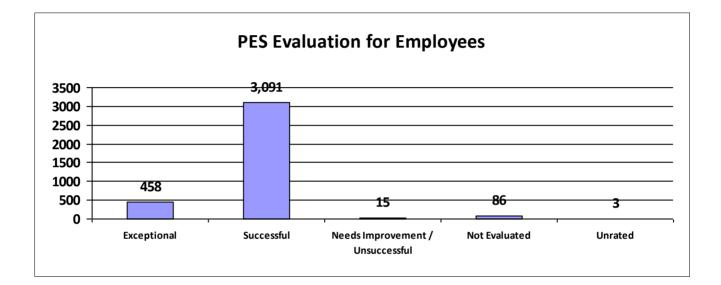


STATE CIVIL SERVICE

PES Annual Report - Fiscal Year 2020-2021

Agency: DOTD-Engineering & Operations

Performance Year 07/01/2020 - 06/30/2021	Total # of Employees	Total %
Number of employees that were rated	3,650	100%
Number of employees that were unrated	3	0%



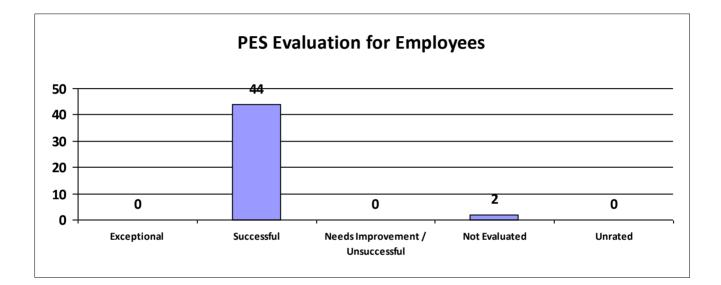


STATE CIVIL SERVICE

PES Annual Report - Fiscal Year 2020-2021

Agency: DOTD-Sabine River Authority

Performance Year 07/01/2020 - 06/30/2021	Total # of Employees	Total %
Number of employees that were rated	46	100%
Number of employees that were unrated	0	0%





PES Annual Report - Fiscal Year 2020-2021

Major Department: DIVISION OF ADMINISTRATION

Performance Year 07/01/2020 - 06/30/2021	Total # of Employees	Total %
Number of employees that were rated	146	100%
Number of employees that were unrated	3	2.05%
Number of employees that were rated Exceptional	7	5%
Number of employees that were rated Successful	131	89.73%
Number of employees that were rated Needs Improvement / Unsuccessful	0	0%
Number of employees that were rated Not Evaluated	8	5.48%
Number of employees that were rated Unrated	3	2%

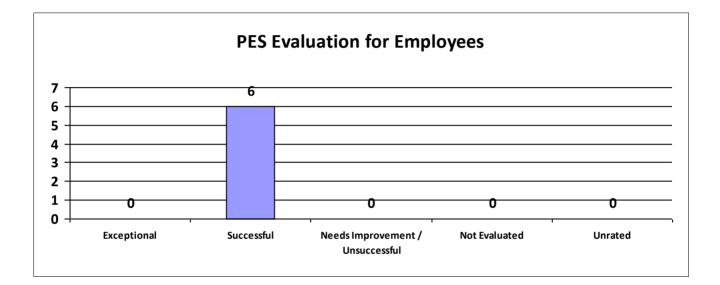


STATE CIVIL SERVICE

PES Annual Report - Fiscal Year 2020-2021

Agency: DOA-Fed Property Assistance

Performance Year 07/01/2020 - 06/30/2021	Total # of Employees	Total %
Number of employees that were rated	6	100%
Number of employees that were unrated	0	0%



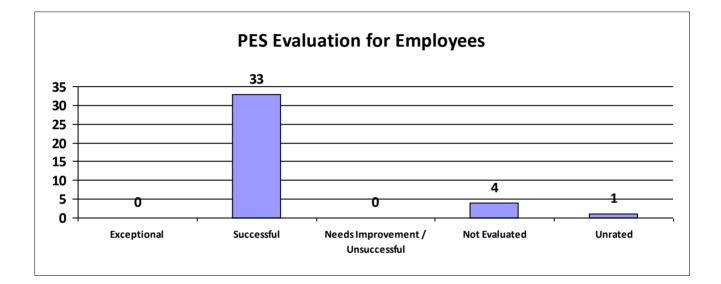


STATE CIVIL SERVICE

PES Annual Report - Fiscal Year 2020-2021

Agency: DOA-La Property Assist Agency

Performance Year 07/01/2020 - 06/30/2021	Total # of Employees	Total %
Number of employees that were rated	37	100%
Number of employees that were unrated	1	3%



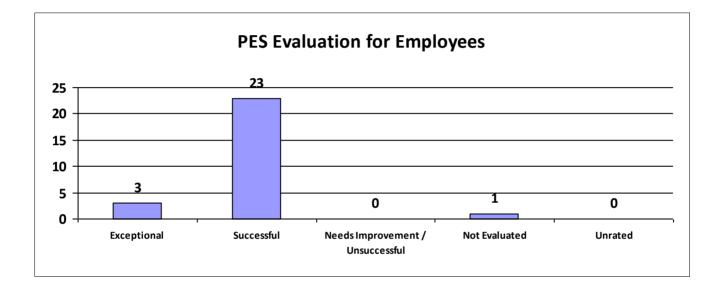


STATE CIVIL SERVICE

PES Annual Report - Fiscal Year 2020-2021

Agency: DOA-Louisiana Tax Commission

Performance Year 07/01/2020 - 06/30/2021	Total # of Employees	Total %
Number of employees that were rated	27	100%
Number of employees that were unrated	0	0%



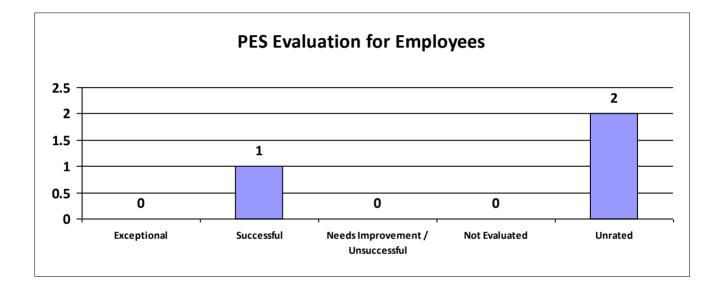


STATE CIVIL SERVICE

PES Annual Report - Fiscal Year 2020-2021

Agency: DOA-Off of Aircraft Services

Performance Year 07/01/2020 - 06/30/2021	Total # of Employees	Total %
Number of employees that were rated	1	100%
Number of employees that were unrated	2	200%



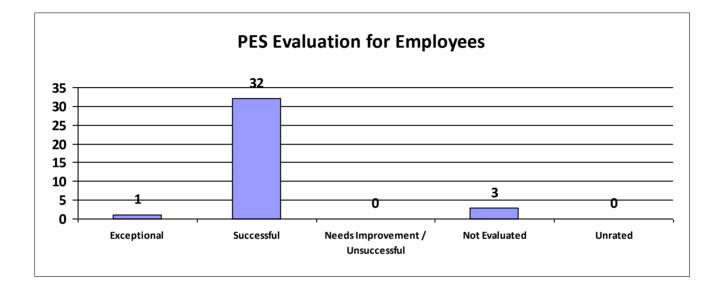


STATE CIVIL SERVICE

PES Annual Report - Fiscal Year 2020-2021

Agency: DOA-Office of Group Benefits

Performance Year 07/01/2020 - 06/30/2021	Total # of Employees	Total %
Number of employees that were rated	36	100%
Number of employees that were unrated	0	0%



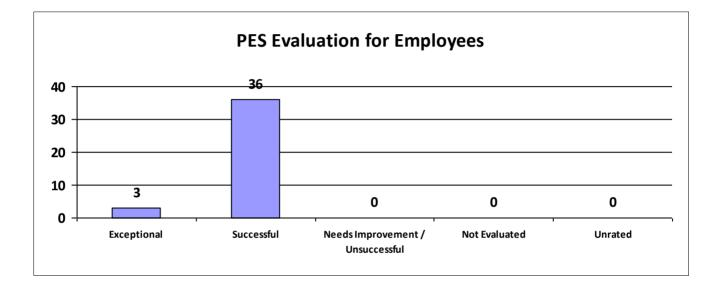


STATE CIVIL SERVICE

PES Annual Report - Fiscal Year 2020-2021

Agency: DOA-Office of Risk Management

Performance Year 07/01/2020 - 06/30/2021	Total # of Employees	Total %
Number of employees that were rated	39	100%
Number of employees that were unrated	0	0%





STATE CIVIL SERVICE

PES Annual Report - Fiscal Year 2020-2021

Major Department: EDUCATION - OTHER

Performance Year 07/01/2020 - 06/30/2021	Total # of Employees	Total %
Number of employees that were rated	113	100%
Number of employees that were unrated	0	0.00%
Number of employees that were rated Exceptional	16	14%
Number of employees that were rated Successful	93	82.30%
Number of employees that were rated Needs Improvement / Unsuccessful	3	3%
Number of employees that were rated Not Evaluated	1	0.88%
Number of employees that were rated Unrated	0	0%

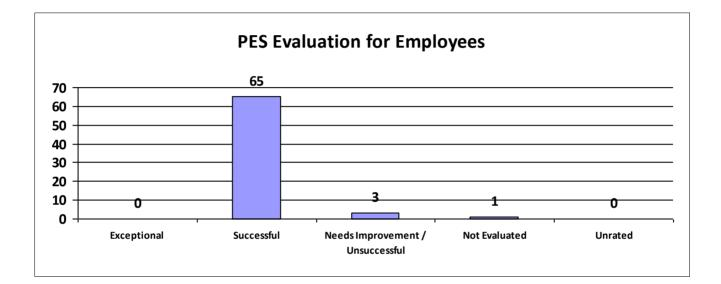


STATE CIVIL SERVICE

PES Annual Report - Fiscal Year 2020-2021

Agency: SSC - Special School District

Performance Year 07/01/2020 - 06/30/2021	Total # of Employees	Total %
Number of employees that were rated	69	100%
Number of employees that were unrated	0	0%



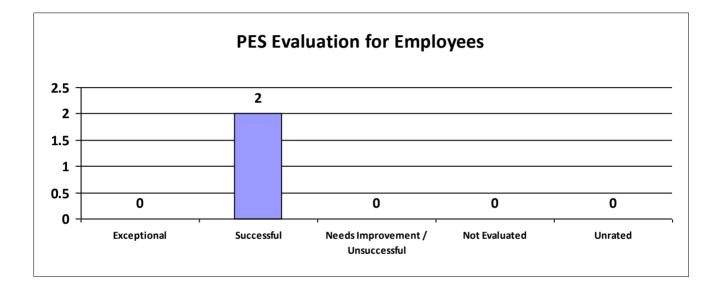


STATE CIVIL SERVICE

PES Annual Report - Fiscal Year 2020-2021

Agency: SSC-JDL La Sch Math Sci & Arts

Performance Year 07/01/2020 - 06/30/2021	Total # of Employees	Total %
Number of employees that were rated	2	100%
Number of employees that were unrated	0	0%



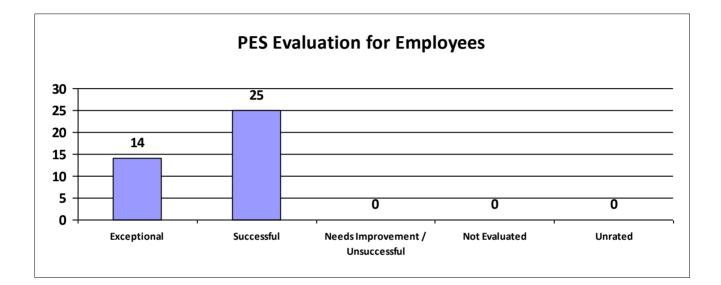


STATE CIVIL SERVICE

PES Annual Report - Fiscal Year 2020-2021

Agency: SSC-La Educational TV Author

Performance Year 07/01/2020 - 06/30/2021	Total # of Employees	Total %
Number of employees that were rated	39	100%
Number of employees that were unrated	0	0%






STATE CIVIL SERVICE

PES Annual Report - Fiscal Year 2020-2021

Agency: SSC-La Schools for Deaf & Visually Imprd

Performance Year 07/01/2020 - 06/30/2021	Total # of Employees	Total %
Number of employees that were rated	0	0%
Number of employees that were unrated	0	0%



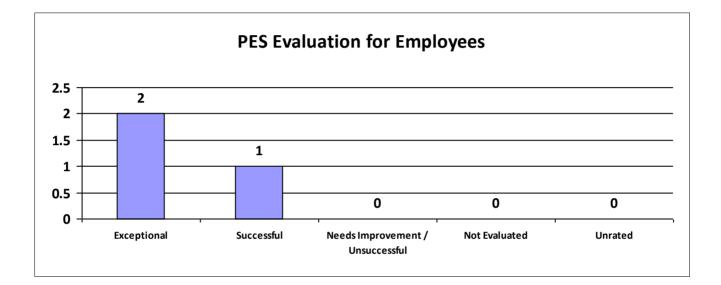


STATE CIVIL SERVICE

PES Annual Report - Fiscal Year 2020-2021

Agency: SSC-N O Ctr for Creative Arts

Performance Year 07/01/2020 - 06/30/2021	Total # of Employees	Total %
Number of employees that were rated	3	100%
Number of employees that were unrated	0	0%





STATE CIVIL SERVICE

PES Annual Report - Fiscal Year 2020-2021

Major Department: EXECUTIVE DEPARTMENT / BOARDS

Performance Year 07/01/2020 - 06/30/2021	Total # of Employees	Total %
Number of employees that were rated	2,002	100%
Number of employees that were unrated	2	0.10%
Number of employees that were rated Exceptional	185	9%
Number of employees that were rated Successful	1,744	87.11%
Number of employees that were rated Needs Improvement / Unsuccessful	15	1%
Number of employees that were rated Not Evaluated	58	2.90%
Number of employees that were rated Unrated	2	0%

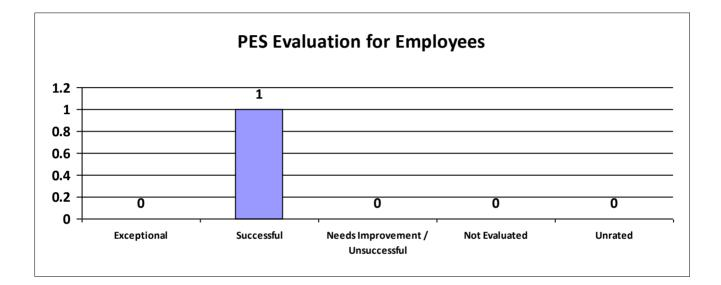


STATE CIVIL SERVICE

PES Annual Report - Fiscal Year 2020-2021

Agency: Arch Examrs La St Bd /Gov

Performance Year 07/01/2020 - 06/30/2021	Total # of Employees	Total %
Number of employees that were rated	1	100%
Number of employees that were unrated	0	0%






STATE CIVIL SERVICE

PES Annual Report - Fiscal Year 2020-2021

Agency: Cemetery Bd La /Gov

Performance Year 07/01/2020 - 06/30/2021	Total # of Employees	Total %
Number of employees that were rated	1	100%
Number of employees that were unrated	0	0%



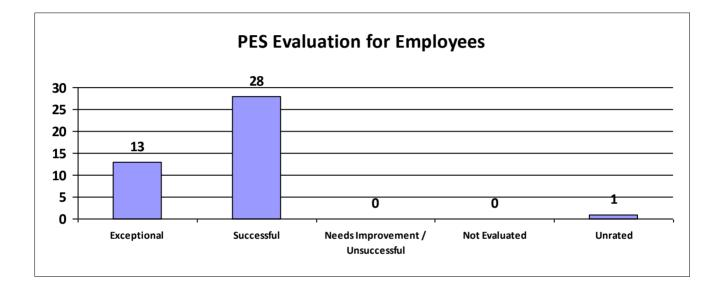


STATE CIVIL SERVICE

PES Annual Report - Fiscal Year 2020-2021

Agency: Contractor Lic Bd La St /Gov

Performance Year 07/01/2020 - 06/30/2021	Total # of Employees	Total %
Number of employees that were rated	41	100%
Number of employees that were unrated	1	2%



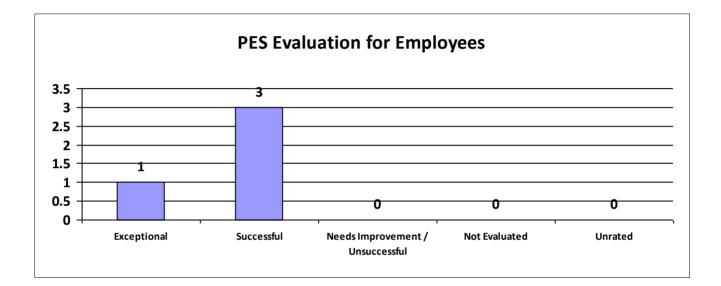


STATE CIVIL SERVICE

PES Annual Report - Fiscal Year 2020-2021

Agency: CPAs La St Bd /Gov

Performance Year 07/01/2020 - 06/30/2021	Total # of Employees	Total %
Number of employees that were rated	4	100%
Number of employees that were unrated	0	0%



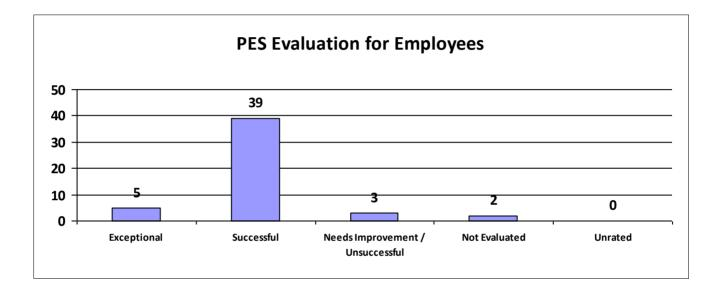


STATE CIVIL SERVICE

PES Annual Report - Fiscal Year 2020-2021

Agency: CS-Div of Administrative Law

Performance Year 07/01/2020 - 06/30/2021	Total # of Employees	Total %
Number of employees that were rated	49	100%
Number of employees that were unrated	0	0%



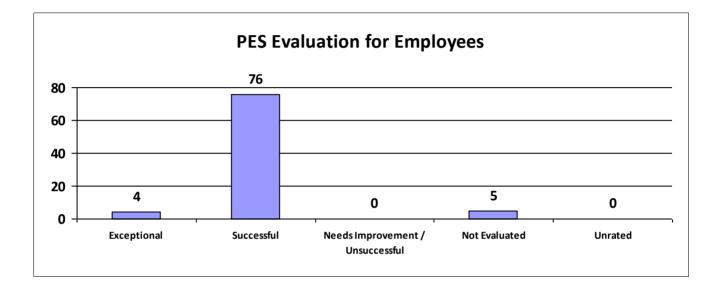


STATE CIVIL SERVICE

PES Annual Report - Fiscal Year 2020-2021

Agency: DOA-Office Of St Procurement

Performance Year 07/01/2020 - 06/30/2021	Total # of Employees	Total %
Number of employees that were rated	85	100%
Number of employees that were unrated	0	0%



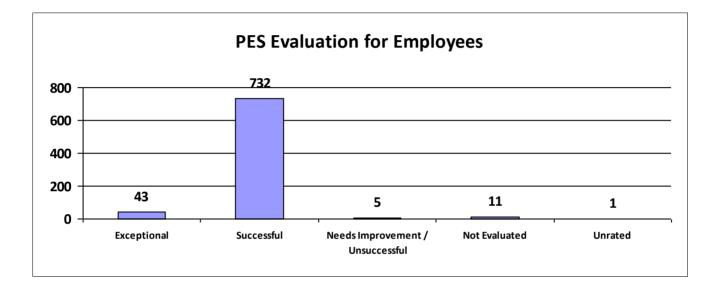


STATE CIVIL SERVICE

PES Annual Report - Fiscal Year 2020-2021

Agency: DOA-Office of Technology Svcs

Performance Year 07/01/2020 - 06/30/2021	Total # of Employees	Total %
Number of employees that were rated	791	100%
Number of employees that were unrated	1	0%



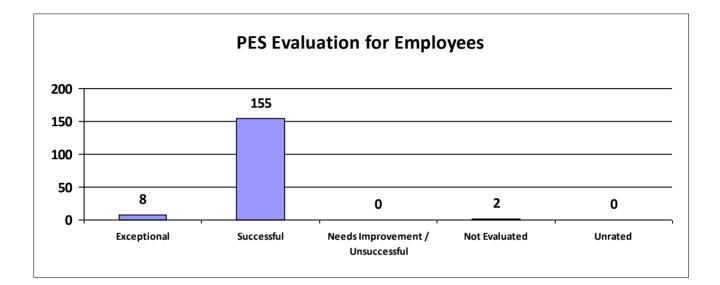


STATE CIVIL SERVICE

PES Annual Report - Fiscal Year 2020-2021

Agency: GOV-Coast Prot & Restor Auth

Performance Year 07/01/2020 - 06/30/2021	Total # of Employees	Total %
Number of employees that were rated	165	100%
Number of employees that were unrated	0	0%






STATE CIVIL SERVICE

PES Annual Report - Fiscal Year 2020-2021

Agency: Gov-Dept of Military Affairs

Performance Year 07/01/2020 - 06/30/2021	Total # of Employees	Total %
Number of employees that were rated	1	100%
Number of employees that were unrated	0	0%



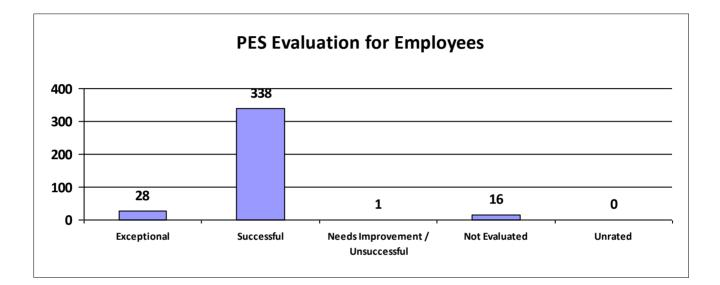


STATE CIVIL SERVICE

PES Annual Report - Fiscal Year 2020-2021

Agency: Gov-Div of Administration

Performance Year 07/01/2020 - 06/30/2021	Total # of Employees	Total %
Number of employees that were rated	383	100%
Number of employees that were unrated	0	0%



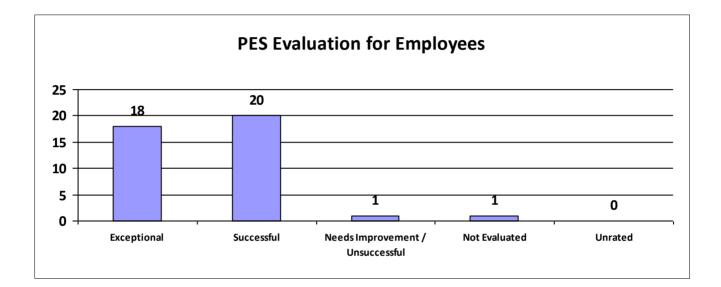


STATE CIVIL SERVICE

PES Annual Report - Fiscal Year 2020-2021

Agency: Gov-La Comm Law Enforce Adm CJ

Performance Year 07/01/2020 - 06/30/2021	Total # of Employees	Total %
Number of employees that were rated	40	100%
Number of employees that were unrated	0	0%



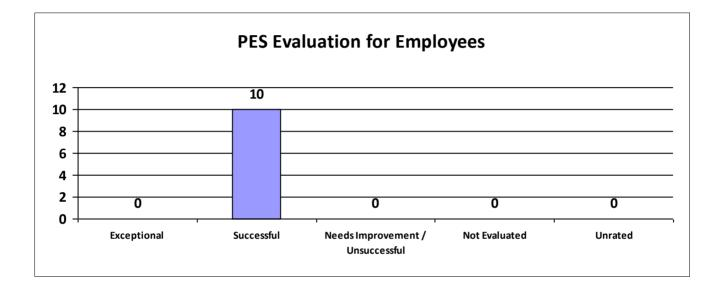


STATE CIVIL SERVICE

PES Annual Report - Fiscal Year 2020-2021

Agency: Gov-LA Public Defender Board

Performance Year 07/01/2020 - 06/30/2021	Total # of Employees	Total %
Number of employees that were rated	10	100%
Number of employees that were unrated	0	0%



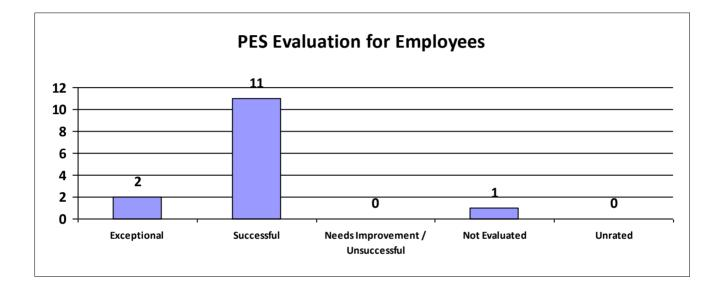


STATE CIVIL SERVICE

PES Annual Report - Fiscal Year 2020-2021

Agency: GOV-La St Racing Commission

Performance Year 07/01/2020 - 06/30/2021	Total # of Employees	Total %
Number of employees that were rated	14	100%
Number of employees that were unrated	0	0%



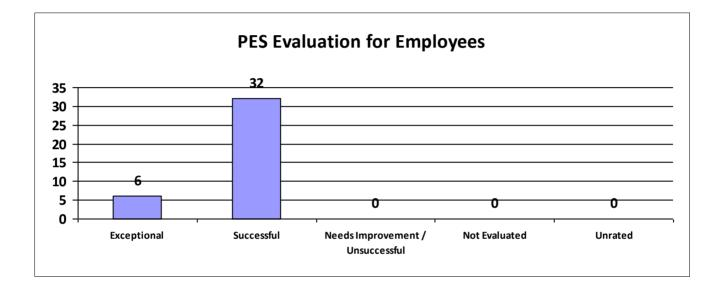


STATE CIVIL SERVICE

PES Annual Report - Fiscal Year 2020-2021

Agency: Gov-Mental Health Advocacy Ser

Performance Year 07/01/2020 - 06/30/2021	Total # of Employees	Total %
Number of employees that were rated	38	100%
Number of employees that were unrated	0	0%



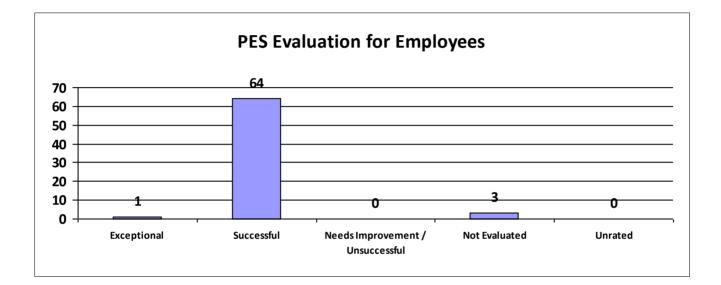


STATE CIVIL SERVICE

PES Annual Report - Fiscal Year 2020-2021

Agency: Gov-Office of Elderly Affairs

Performance Year 07/01/2020 - 06/30/2021	Total # of Employees	Total %
Number of employees that were rated	68	100%
Number of employees that were unrated	0	0%



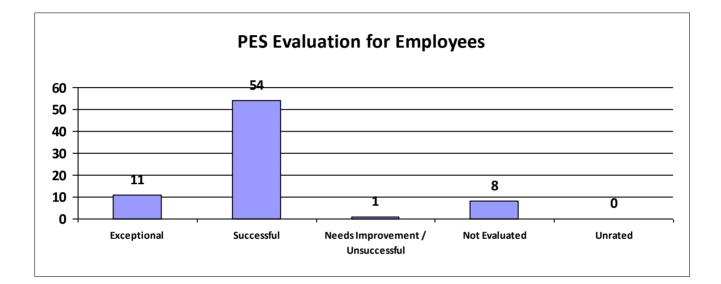


STATE CIVIL SERVICE

PES Annual Report - Fiscal Year 2020-2021

Agency: GOV-Office of Financial Instit

Performance Year 07/01/2020 - 06/30/2021	Total # of Employees	Total %
Number of employees that were rated	74	100%
Number of employees that were unrated	0	0%



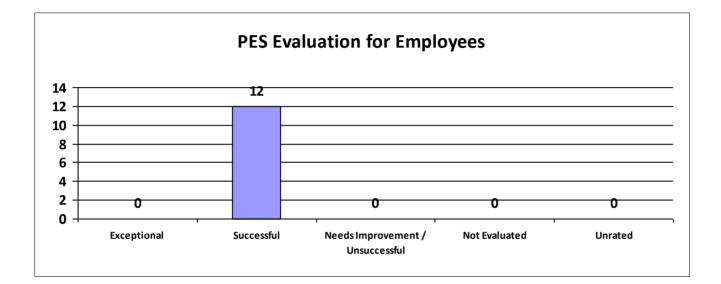


STATE CIVIL SERVICE

PES Annual Report - Fiscal Year 2020-2021

Agency: Gov-Office of Inspector Gen

Performance Year 07/01/2020 - 06/30/2021	Total # of Employees	Total %
Number of employees that were rated	12	100%
Number of employees that were unrated	0	0%



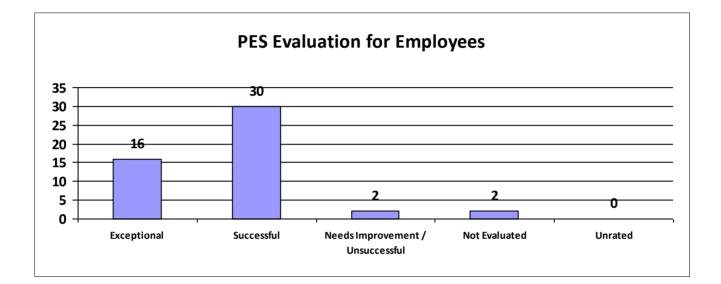


STATE CIVIL SERVICE

PES Annual Report - Fiscal Year 2020-2021

Agency: La Patients Compensation Fund

Performance Year 07/01/2020 - 06/30/2021	Total # of Employees	Total %
Number of employees that were rated	50	100%
Number of employees that were unrated	0	0%



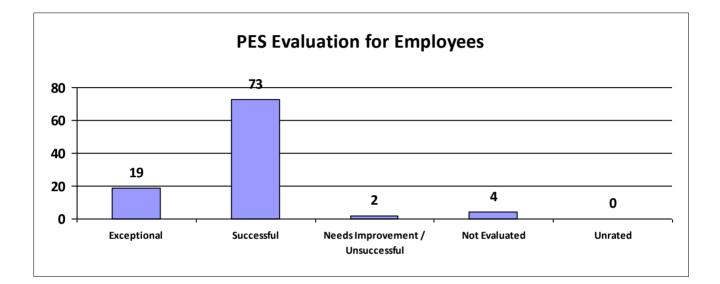


STATE CIVIL SERVICE

PES Annual Report - Fiscal Year 2020-2021

Agency: Louisiana Housing Corporation

Performance Year 07/01/2020 - 06/30/2021	Total # of Employees	Total %
Number of employees that were rated	98	100%
Number of employees that were unrated	0	0%



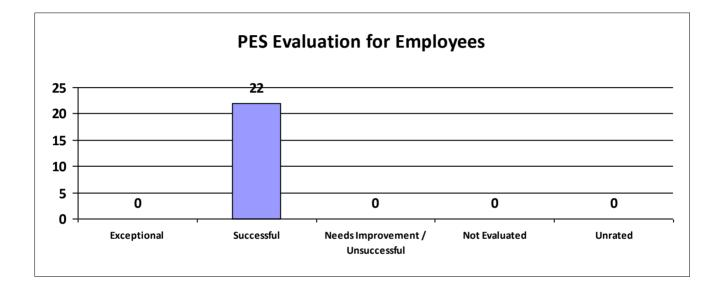


STATE CIVIL SERVICE

PES Annual Report - Fiscal Year 2020-2021

Agency: Motor Vehicle Comm La /Gov

Performance Year 07/01/2020 - 06/30/2021	Total # of Employees	Total %
Number of employees that were rated	22	100%
Number of employees that were unrated	0	0%



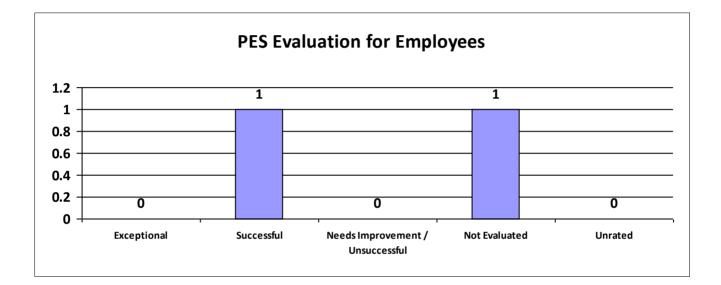


STATE CIVIL SERVICE

PES Annual Report - Fiscal Year 2020-2021

Agency: Real Est Appr Bd Cert La /Gov

Performance Year 07/01/2020 - 06/30/2021	Total # of Employees	Total %
Number of employees that were rated	2	100%
Number of employees that were unrated	0	0%



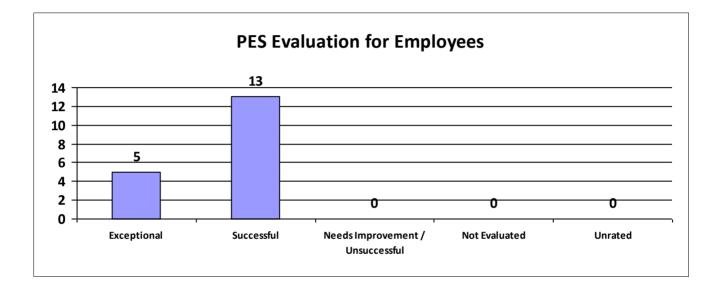


STATE CIVIL SERVICE

PES Annual Report - Fiscal Year 2020-2021

Agency: Real Estate Comm La /Gov

Performance Year 07/01/2020 - 06/30/2021	Total # of Employees	Total %
Number of employees that were rated	18	100%
Number of employees that were unrated	0	0%



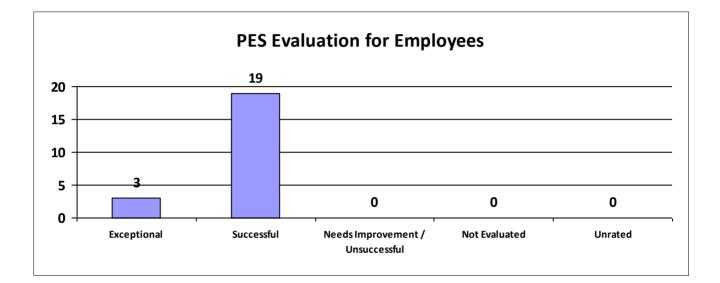


STATE CIVIL SERVICE

PES Annual Report - Fiscal Year 2020-2021

Agency: State Board of Cosmetology

Performance Year 07/01/2020 - 06/30/2021	Total # of Employees	Total %
Number of employees that were rated	22	100%
Number of employees that were unrated	0	0%



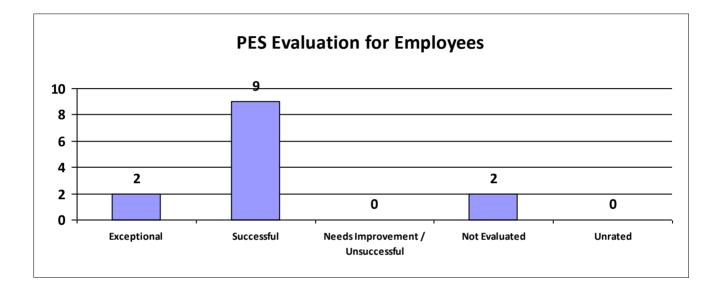


STATE CIVIL SERVICE

PES Annual Report - Fiscal Year 2020-2021

Agency: Used Mtr Veh&Parts Comm /Gov

Performance Year 07/01/2020 - 06/30/2021	Total # of Employees	Total %
Number of employees that were rated	13	100%
Number of employees that were unrated	0	0%





STATE CIVIL SERVICE

PES Annual Report - Fiscal Year 2020-2021

Major Department: HIGHER EDUCATION

Performance Year 07/01/2020 - 06/30/2021	Total # of Employees	Total %
Number of employees that were rated	3,953	100%
Number of employees that were unrated	203	5.14%
Number of employees that were rated Exceptional	784	20%
Number of employees that were rated Successful	3,027	76.57%
Number of employees that were rated Needs Improvement / Unsuccessful	42	1%
Number of employees that were rated Not Evaluated	100	2.53%
Number of employees that were rated Unrated	203	5%

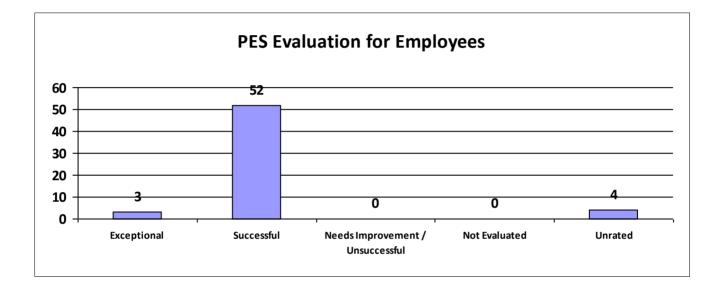


STATE CIVIL SERVICE

PES Annual Report - Fiscal Year 2020-2021

Agency: Baton Rouge Community College

Performance Year 07/01/2020 - 06/30/2021	Total # of Employees	Total %
Number of employees that were rated	55	100%
Number of employees that were unrated	4	7%



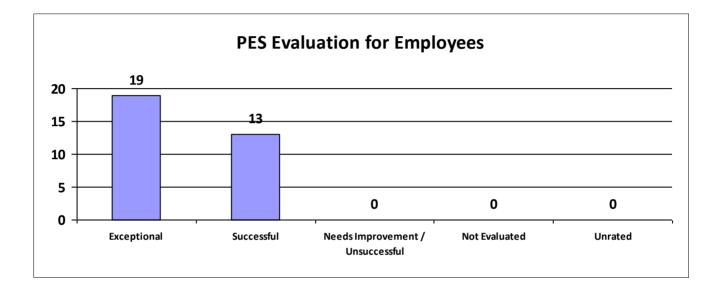


STATE CIVIL SERVICE

PES Annual Report - Fiscal Year 2020-2021

Agency: Bossier Community College

Performance Year 07/01/2020 - 06/30/2021	Total # of Employees	Total %
Number of employees that were rated	32	100%
Number of employees that were unrated	0	0%



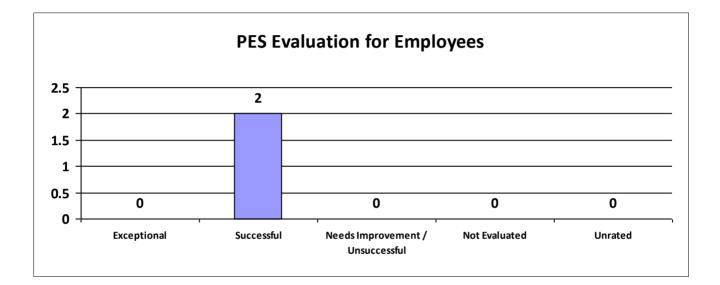


STATE CIVIL SERVICE

PES Annual Report - Fiscal Year 2020-2021

Agency: Central LA Tech Comm College

Performance Year 07/01/2020 - 06/30/2021	Total # of Employees	Total %
Number of employees that were rated	2	100%
Number of employees that were unrated	0	0%



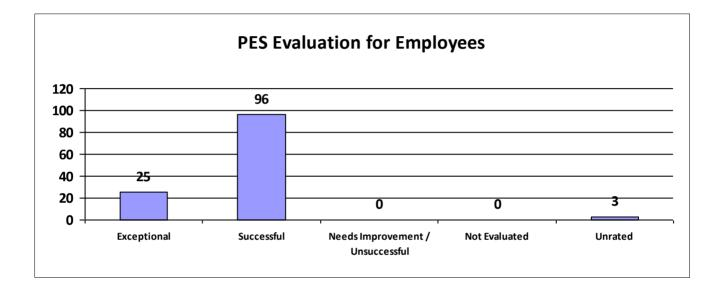


STATE CIVIL SERVICE

PES Annual Report - Fiscal Year 2020-2021

Agency: Delgado Community College

Performance Year 07/01/2020 - 06/30/2021	Total # of Employees	Total %
Number of employees that were rated	121	100%
Number of employees that were unrated	3	2%



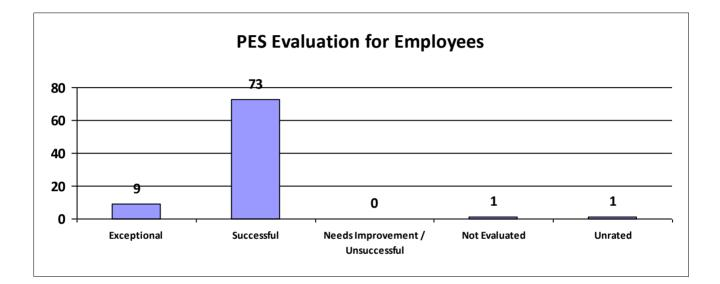


STATE CIVIL SERVICE

PES Annual Report - Fiscal Year 2020-2021

Agency: Grambling State University

Performance Year 07/01/2020 - 06/30/2021	Total # of Employees	Total %
Number of employees that were rated	83	100%
Number of employees that were unrated	1	1%



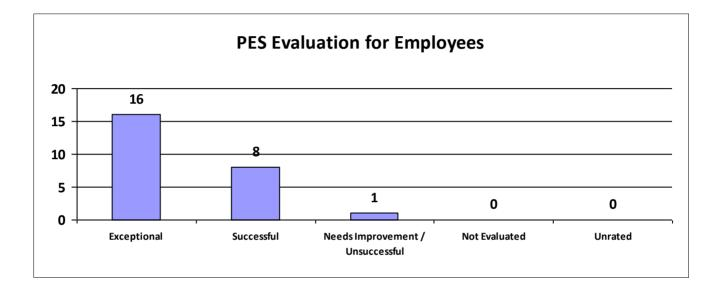


STATE CIVIL SERVICE

PES Annual Report - Fiscal Year 2020-2021

Agency: HED-Board of Regents

Performance Year 07/01/2020 - 06/30/2021	Total # of Employees	Total %
Number of employees that were rated	25	100%
Number of employees that were unrated	0	0%



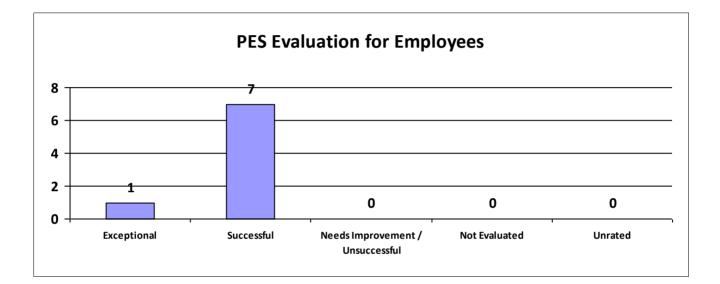


STATE CIVIL SERVICE

PES Annual Report - Fiscal Year 2020-2021

Agency: L.E.Fletcher Tech Comm College

Performance Year 07/01/2020 - 06/30/2021	Total # of Employees	Total %
Number of employees that were rated	8	100%
Number of employees that were unrated	0	0%






STATE CIVIL SERVICE

PES Annual Report - Fiscal Year 2020-2021

Agency: La Comm/Tech College BdSup-NP

Performance Year 07/01/2020 - 06/30/2021	Total # of Employees	Total %
Number of employees that were rated	0	0%
Number of employees that were unrated	0	0%



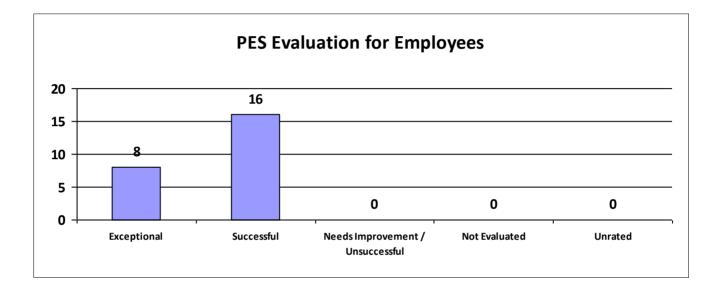


STATE CIVIL SERVICE

PES Annual Report - Fiscal Year 2020-2021

Agency: La Delta Community College-NP

Performance Year 07/01/2020 - 06/30/2021	Total # of Employees	Total %
Number of employees that were rated	24	100%
Number of employees that were unrated	0	0%



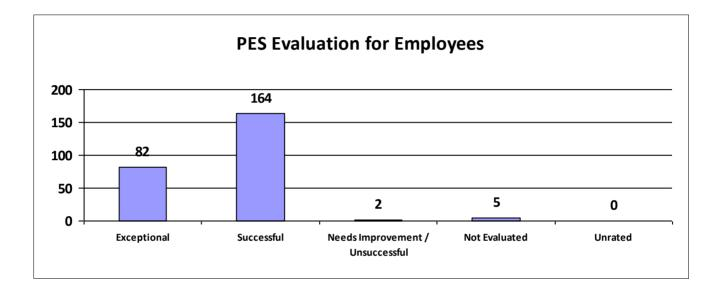


STATE CIVIL SERVICE

PES Annual Report - Fiscal Year 2020-2021

Agency: La Tech University

Performance Year 07/01/2020 - 06/30/2021	Total # of Employees	Total %
Number of employees that were rated	253	100%
Number of employees that were unrated	0	0%



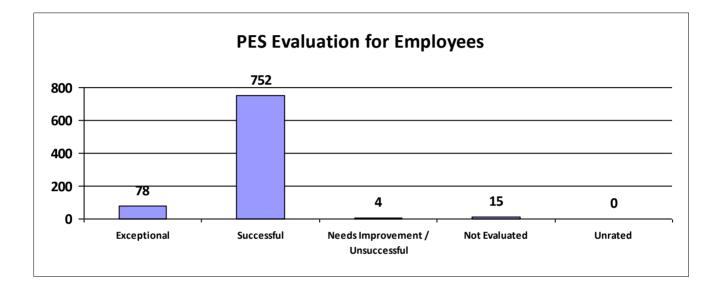


STATE CIVIL SERVICE

PES Annual Report - Fiscal Year 2020-2021

Agency: LSU A & M College

Performance Year 07/01/2020 - 06/30/2021	Total # of Employees	Total %
Number of employees that were rated	849	100%
Number of employees that were unrated	0	0%



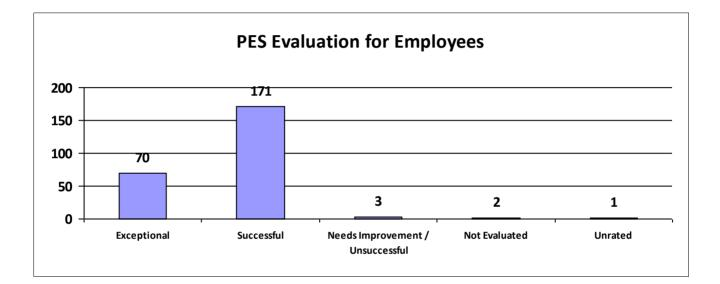


STATE CIVIL SERVICE

PES Annual Report - Fiscal Year 2020-2021

Agency: LSU-Agriculture Center

Performance Year 07/01/2020 - 06/30/2021	Total # of Employees	Total %
Number of employees that were rated	246	100%
Number of employees that were unrated	1	0%



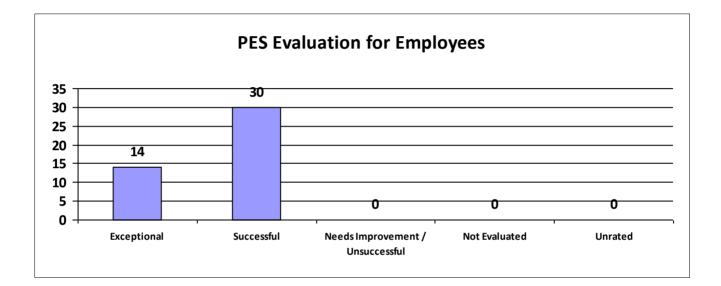


STATE CIVIL SERVICE

PES Annual Report - Fiscal Year 2020-2021

Agency: LSU-Alexandria

Performance Year 07/01/2020 - 06/30/2021	Total # of Employees	Total %
Number of employees that were rated	44	100%
Number of employees that were unrated	0	0%



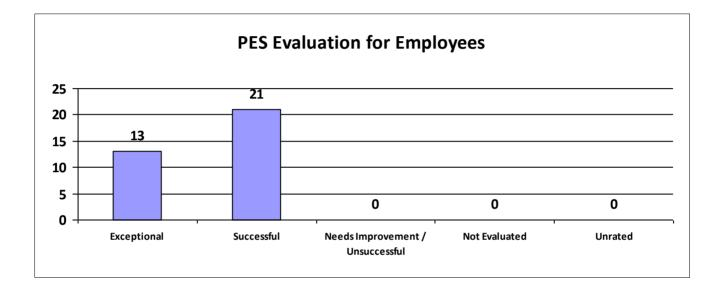


STATE CIVIL SERVICE

PES Annual Report - Fiscal Year 2020-2021

Agency: LSU-Eunice

Performance Year 07/01/2020 - 06/30/2021	Total # of Employees	Total %
Number of employees that were rated	34	100%
Number of employees that were unrated	0	0%



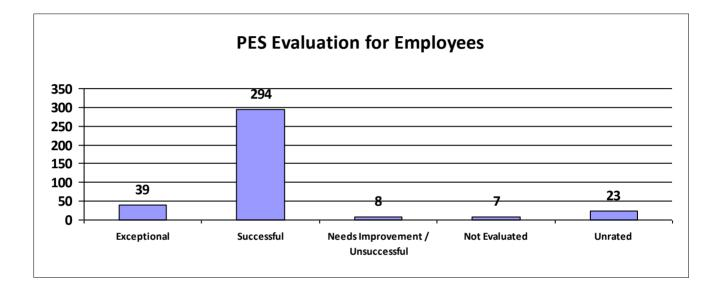


STATE CIVIL SERVICE

PES Annual Report - Fiscal Year 2020-2021

Agency: LSU-Health Sciences Center NO

Performance Year 07/01/2020 - 06/30/2021	Total # of Employees	Total %
Number of employees that were rated	348	100%
Number of employees that were unrated	23	7%



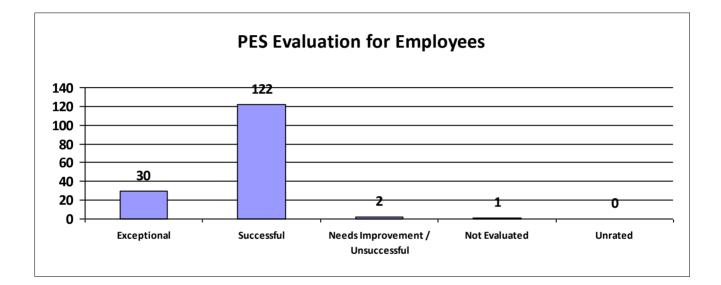


STATE CIVIL SERVICE

PES Annual Report - Fiscal Year 2020-2021

Agency: LSU-Health Sciences Ctr Shreve

Performance Year 07/01/2020 - 06/30/2021	Total # of Employees	Total %
Number of employees that were rated	155	100%
Number of employees that were unrated	0	0%



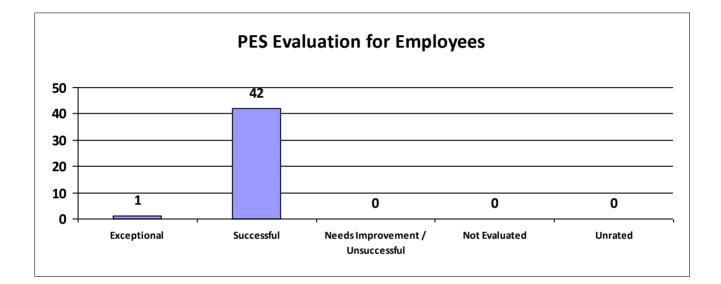


STATE CIVIL SERVICE

PES Annual Report - Fiscal Year 2020-2021

Agency: LSU-Pennington Biomedical Res

Performance Year 07/01/2020 - 06/30/2021	Total # of Employees	Total %
Number of employees that were rated	43	100%
Number of employees that were unrated	0	0%



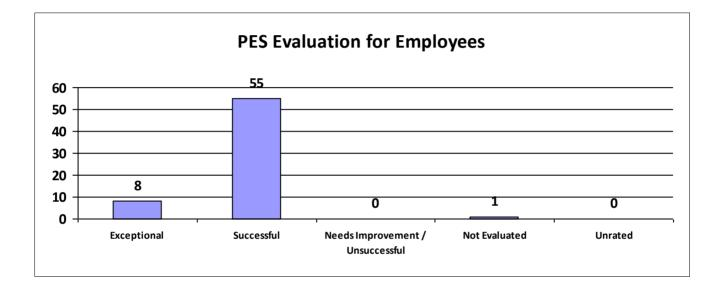


STATE CIVIL SERVICE

PES Annual Report - Fiscal Year 2020-2021

Agency: LSU-Shreveport

Performance Year 07/01/2020 - 06/30/2021	Total # of Employees	Total %
Number of employees that were rated	64	100%
Number of employees that were unrated	0	0%



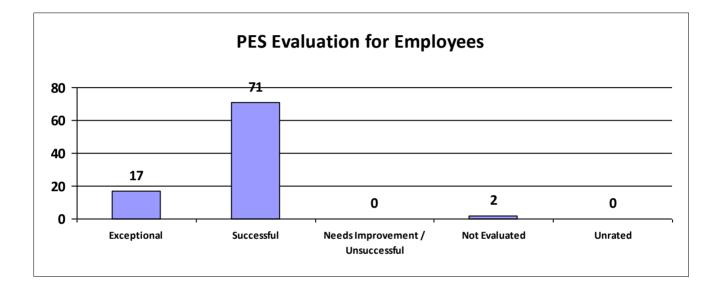


STATE CIVIL SERVICE

PES Annual Report - Fiscal Year 2020-2021

Agency: McNeese State University

Performance Year 07/01/2020 - 06/30/2021	Total # of Employees	Total %
Number of employees that were rated	90	100%
Number of employees that were unrated	0	0%



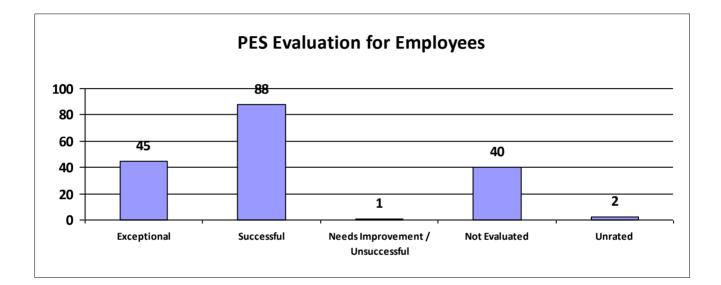


STATE CIVIL SERVICE

PES Annual Report - Fiscal Year 2020-2021

Agency: Nicholls State University

Performance Year 07/01/2020 - 06/30/2021	Total # of Employees	Total %
Number of employees that were rated	174	100%
Number of employees that were unrated	2	1%



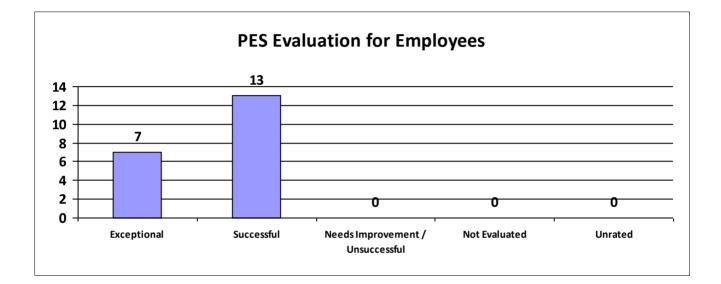


STATE CIVIL SERVICE

PES Annual Report - Fiscal Year 2020-2021

Agency: Northshore Tech Comm College

Performance Year 07/01/2020 - 06/30/2021	Total # of Employees	Total %
Number of employees that were rated	20	100%
Number of employees that were unrated	0	0%






STATE CIVIL SERVICE

PES Annual Report - Fiscal Year 2020-2021

Agency: Northwest LA Tech Comm College

Performance Year 07/01/2020 - 06/30/2021	Total # of Employees	Total %
Number of employees that were rated	1	100%
Number of employees that were unrated	0	0%



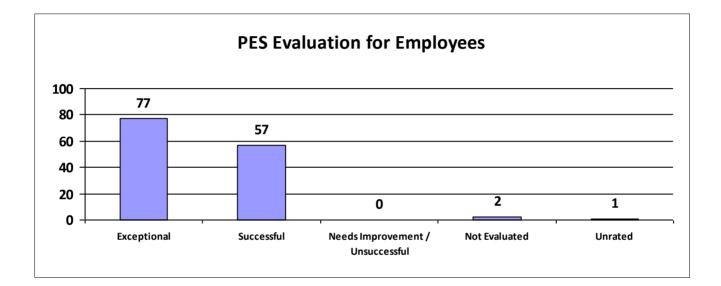


STATE CIVIL SERVICE

PES Annual Report - Fiscal Year 2020-2021

Agency: Northwestern State University

Performance Year 07/01/2020 - 06/30/2021	Total # of Employees	Total %
Number of employees that were rated	136	100%
Number of employees that were unrated	1	1%



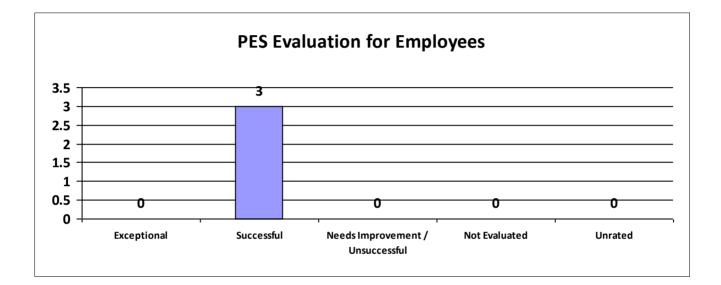


STATE CIVIL SERVICE

PES Annual Report - Fiscal Year 2020-2021

Agency: Nunez Community College

Performance Year 07/01/2020 - 06/30/2021	Total # of Employees	Total %
Number of employees that were rated	3	100%
Number of employees that were unrated	0	0%



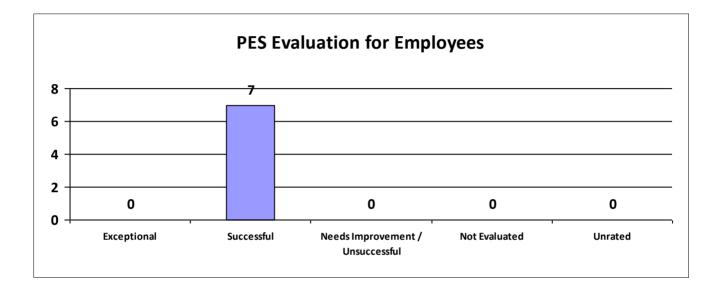


STATE CIVIL SERVICE

PES Annual Report - Fiscal Year 2020-2021

Agency: River Parish Comm College-NP

Performance Year 07/01/2020 - 06/30/2021	Total # of Employees	Total %
Number of employees that were rated	7	100%
Number of employees that were unrated	0	0%



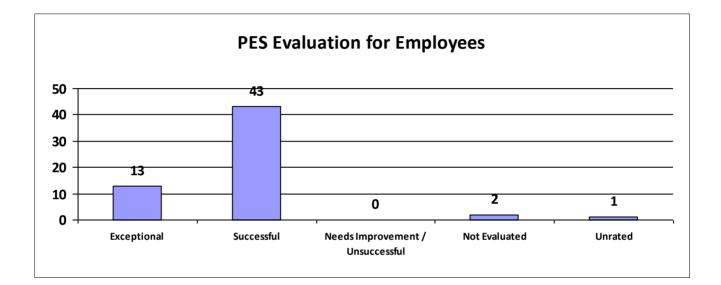


STATE CIVIL SERVICE

PES Annual Report - Fiscal Year 2020-2021

Agency: South La Community College-NP

Performance Year 07/01/2020 - 06/30/2021	Total # of Employees	Total %
Number of employees that were rated	58	100%
Number of employees that were unrated	1	2%



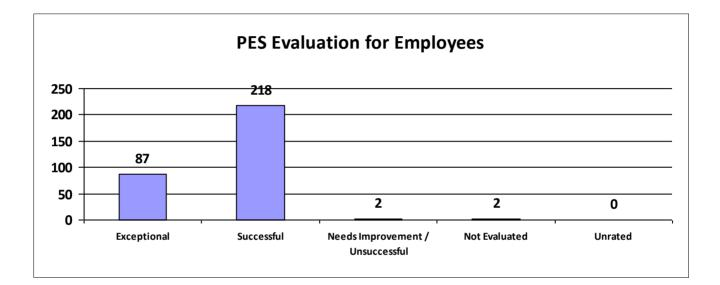


STATE CIVIL SERVICE

PES Annual Report - Fiscal Year 2020-2021

Agency: Southeastern La University

Performance Year 07/01/2020 - 06/30/2021	Total # of Employees	Total %
Number of employees that were rated	309	100%
Number of employees that were unrated	0	0%



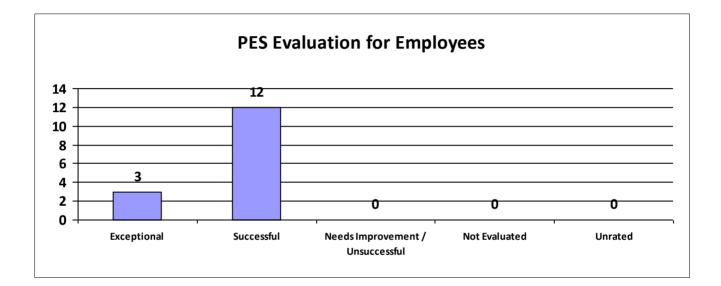


STATE CIVIL SERVICE

PES Annual Report - Fiscal Year 2020-2021

Agency: Sowela Tech Comm College

Performance Year 07/01/2020 - 06/30/2021	Total # of Employees	Total %
Number of employees that were rated	15	100%
Number of employees that were unrated	0	0%



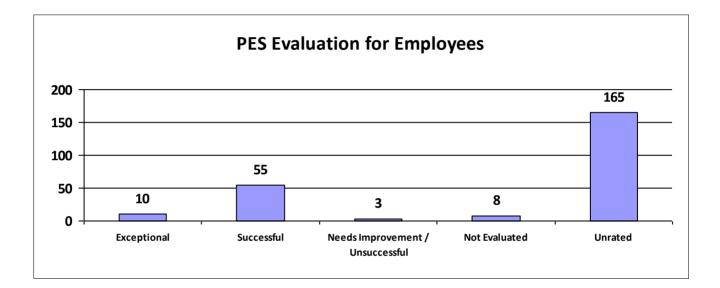


STATE CIVIL SERVICE

PES Annual Report - Fiscal Year 2020-2021

Agency: SU A & M College

Performance Year 07/01/2020 - 06/30/2021	Total # of Employees	Total %
Number of employees that were rated	76	100%
Number of employees that were unrated	165	217%



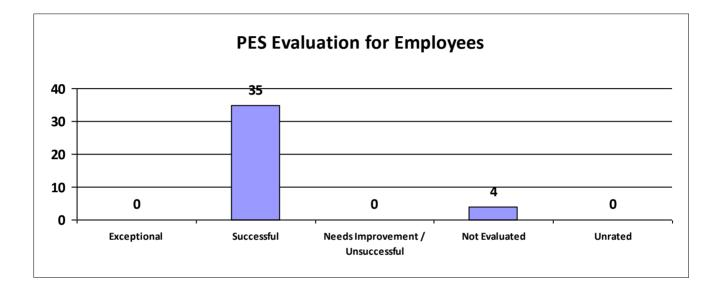


STATE CIVIL SERVICE

PES Annual Report - Fiscal Year 2020-2021

Agency: SU New Orleans

Performance Year 07/01/2020 - 06/30/2021	Total # of Employees	Total %
Number of employees that were rated	39	100%
Number of employees that were unrated	0	0%



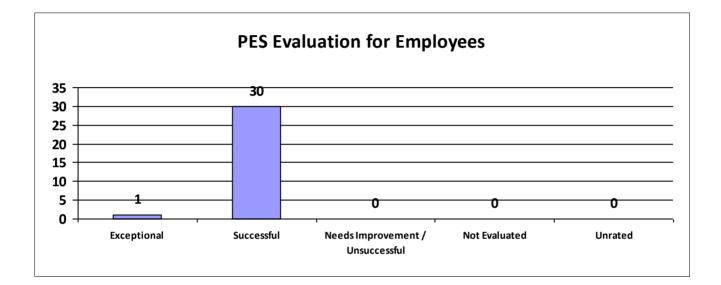


STATE CIVIL SERVICE

PES Annual Report - Fiscal Year 2020-2021

Agency: SU Shreveport

Performance Year 07/01/2020 - 06/30/2021	Total # of Employees	Total %
Number of employees that were rated	31	100%
Number of employees that were unrated	0	0%



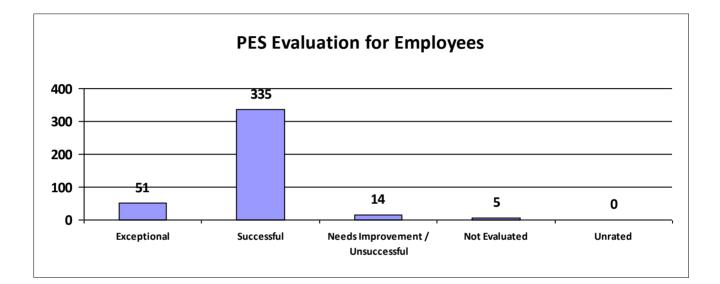


STATE CIVIL SERVICE

PES Annual Report - Fiscal Year 2020-2021

Agency: University of La-Lafayette

Performance Year 07/01/2020 - 06/30/2021	Total # of Employees	Total %
Number of employees that were rated	405	100%
Number of employees that were unrated	0	0%



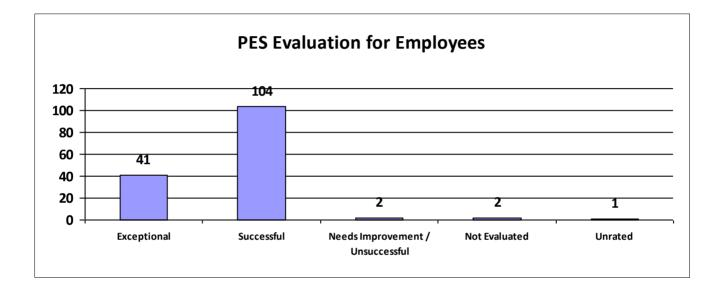


STATE CIVIL SERVICE

PES Annual Report - Fiscal Year 2020-2021

Agency: University of La-Monroe

Performance Year 07/01/2020 - 06/30/2021	Total # of Employees	Total %
Number of employees that were rated	149	100%
Number of employees that were unrated	1	1%



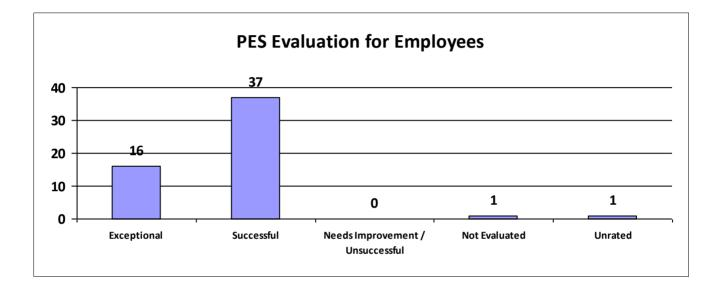


STATE CIVIL SERVICE

PES Annual Report - Fiscal Year 2020-2021

Agency: University of New Orleans

Performance Year 07/01/2020 - 06/30/2021	Total # of Employees	Total %
Number of employees that were rated	54	100%
Number of employees that were unrated	1	2%





STATE CIVIL SERVICE

PES Annual Report - Fiscal Year 2020-2021

Major Department: HOUSING AUTHORITIES

Performance Year 07/01/2020 - 06/30/2021	Total # of Employees	Total %
Number of employees that were rated	281	100%
Number of employees that were unrated	2	0.71%
Number of employees that were rated Exceptional	22	8%
Number of employees that were rated Successful	252	89.68%
Number of employees that were rated Needs Improvement / Unsuccessful	4	1%
Number of employees that were rated Not Evaluated	3	1.07%
Number of employees that were rated Unrated	2	1%

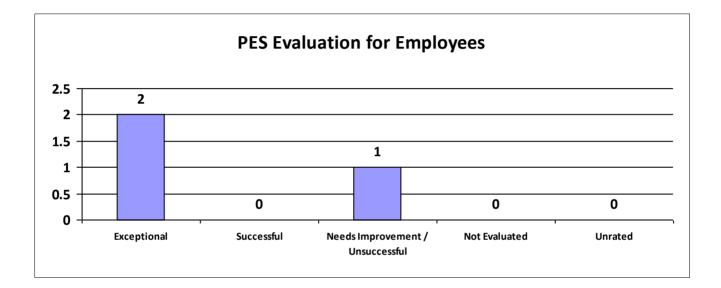


STATE CIVIL SERVICE

PES Annual Report - Fiscal Year 2020-2021

Agency: Abbeville Housing Authority

Performance Year 07/01/2020 - 06/30/2021	Total # of Employees	Total %
Number of employees that were rated	3	100%
Number of employees that were unrated	0	0%



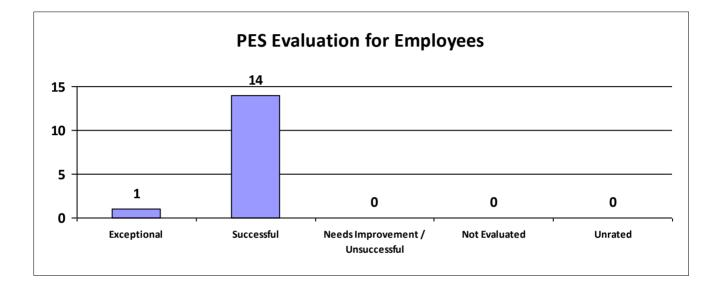


STATE CIVIL SERVICE

PES Annual Report - Fiscal Year 2020-2021

Agency: Alexandria Housing Authority

Performance Year 07/01/2020 - 06/30/2021	Total # of Employees	Total %
Number of employees that were rated	15	100%
Number of employees that were unrated	0	0%



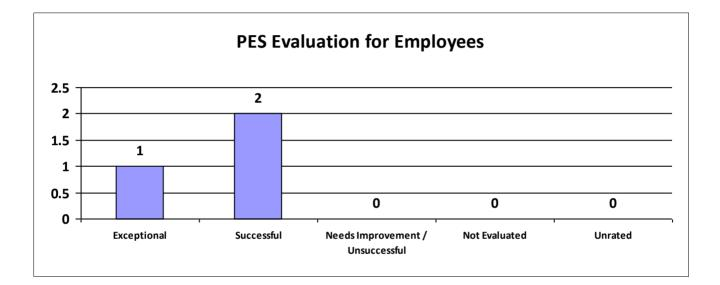


STATE CIVIL SERVICE

PES Annual Report - Fiscal Year 2020-2021

Agency: Berwick Housing Authority

Performance Year 07/01/2020 - 06/30/2021	Total # of Employees	Total %
Number of employees that were rated	3	100%
Number of employees that were unrated	0	0%






STATE CIVIL SERVICE

PES Annual Report - Fiscal Year 2020-2021

Agency: Bogalusa Housing Authority

Performance Year 07/01/2020 - 06/30/2021	Total # of Employees	Total %
Number of employees that were rated	2	100%
Number of employees that were unrated	0	0%



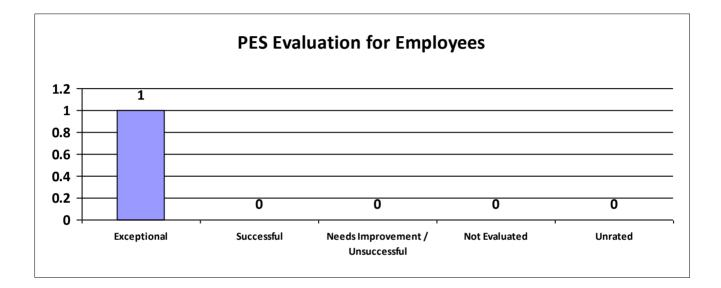


STATE CIVIL SERVICE

PES Annual Report - Fiscal Year 2020-2021

Agency: Breaux Bridge Housing Authority

Performance Year 07/01/2020 - 06/30/2021	Total # of Employees	Total %
Number of employees that were rated	1	100%
Number of employees that were unrated	0	0%



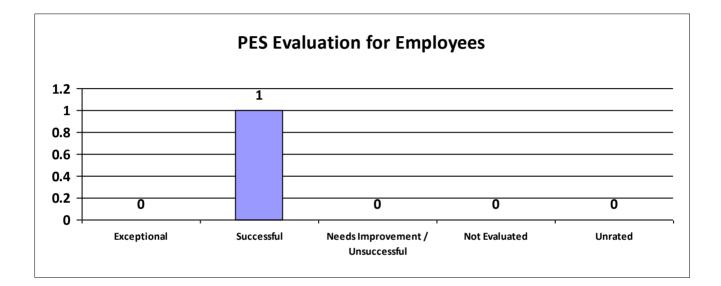


STATE CIVIL SERVICE

PES Annual Report - Fiscal Year 2020-2021

Agency: Caldwell Parish Housing Authority

Performance Year 07/01/2020 - 06/30/2021	Total # of Employees	Total %
Number of employees that were rated	1	100%
Number of employees that were unrated	0	0%



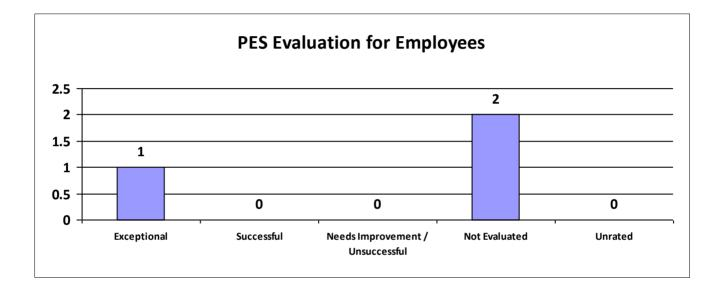


STATE CIVIL SERVICE

PES Annual Report - Fiscal Year 2020-2021

Agency: Church Point Housing Authority

Performance Year 07/01/2020 - 06/30/2021	Total # of Employees	Total %
Number of employees that were rated	3	100%
Number of employees that were unrated	0	0%



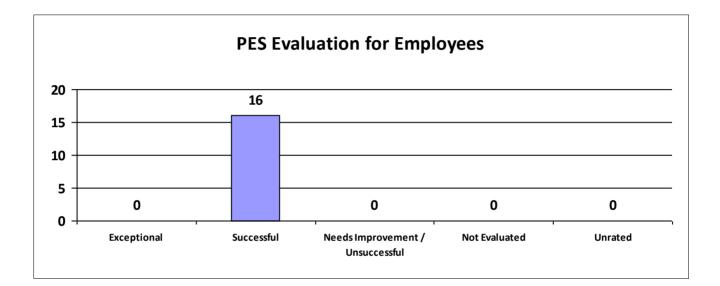


STATE CIVIL SERVICE

PES Annual Report - Fiscal Year 2020-2021

Agency: City of Natchitoches Housing Authority

Performance Year 07/01/2020 - 06/30/2021	Total # of Employees	Total %
Number of employees that were rated	16	100%
Number of employees that were unrated	0	0%



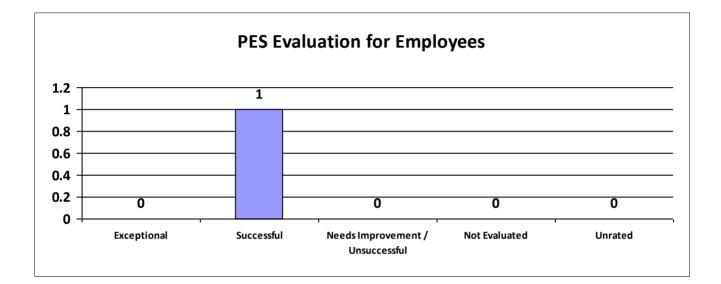


STATE CIVIL SERVICE

PES Annual Report - Fiscal Year 2020-2021

Agency: Colfax Housing Authority

Performance Year 07/01/2020 - 06/30/2021	Total # of Employees	Total %
Number of employees that were rated	1	100%
Number of employees that were unrated	0	0%



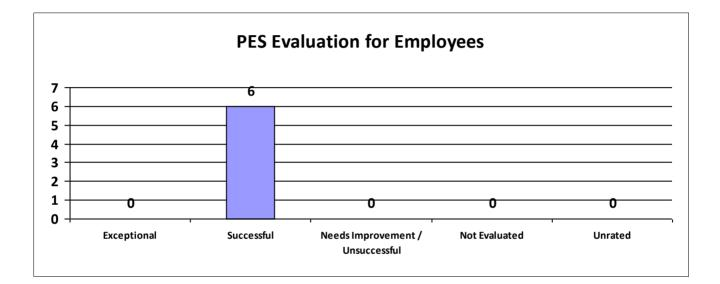


STATE CIVIL SERVICE

PES Annual Report - Fiscal Year 2020-2021

Agency: Crowley Housing Authority

Performance Year 07/01/2020 - 06/30/2021	Total # of Employees	Total %
Number of employees that were rated	6	100%
Number of employees that were unrated	0	0%



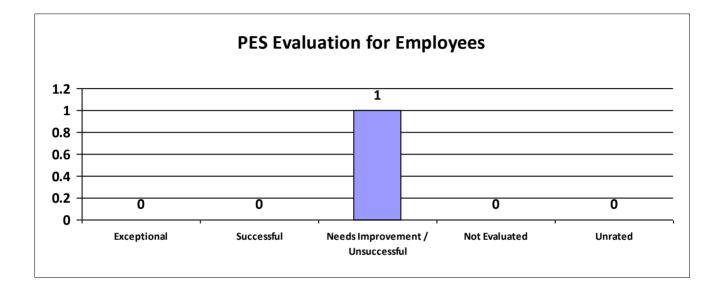


STATE CIVIL SERVICE

PES Annual Report - Fiscal Year 2020-2021

Agency: Delcambre Housing Authority

Performance Year 07/01/2020 - 06/30/2021	Total # of Employees	Total %
Number of employees that were rated	1	100%
Number of employees that were unrated	0	0%






STATE CIVIL SERVICE

PES Annual Report - Fiscal Year 2020-2021

Agency: DeQuincy Housing Authority

Performance Year 07/01/2020 - 06/30/2021	Total # of Employees	Total %
Number of employees that were rated	2	100%
Number of employees that were unrated	0	0%



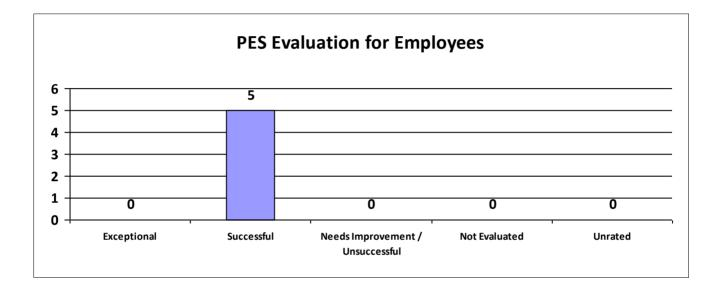


STATE CIVIL SERVICE

PES Annual Report - Fiscal Year 2020-2021

Agency: DeRidder Housing Authority

Performance Year 07/01/2020 - 06/30/2021	Total # of Employees	Total %
Number of employees that were rated	5	100%
Number of employees that were unrated	0	0%



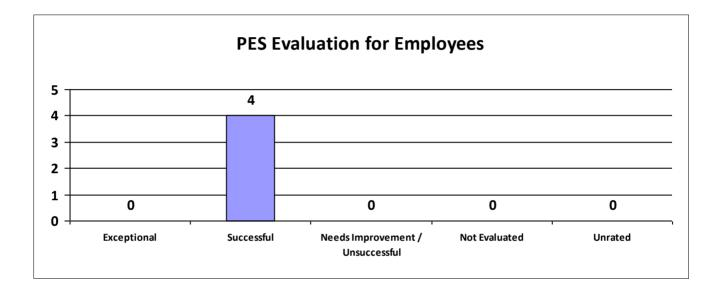


STATE CIVIL SERVICE

PES Annual Report - Fiscal Year 2020-2021

Agency: Donaldsonville Housing Authority

Performance Year 07/01/2020 - 06/30/2021	Total # of Employees	Total %
Number of employees that were rated	4	100%
Number of employees that were unrated	0	0%






STATE CIVIL SERVICE

PES Annual Report - Fiscal Year 2020-2021

Agency: Elton Housing Authority

Performance Year 07/01/2020 - 06/30/2021	Total # of Employees	Total %
Number of employees that were rated	1	100%
Number of employees that were unrated	0	0%



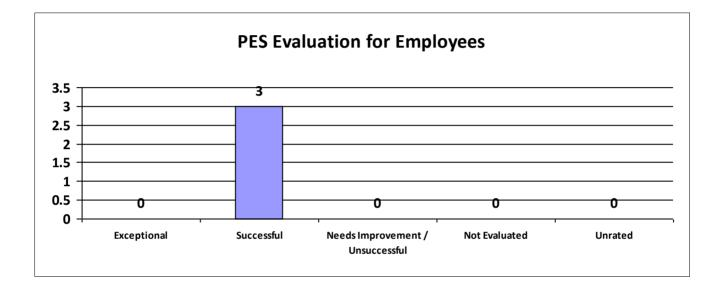


STATE CIVIL SERVICE

PES Annual Report - Fiscal Year 2020-2021

Agency: Eunice Housing Authority

Performance Year 07/01/2020 - 06/30/2021	Total # of Employees	Total %
Number of employees that were rated	3	100%
Number of employees that were unrated	0	0%






STATE CIVIL SERVICE

PES Annual Report - Fiscal Year 2020-2021

Agency: Haynesville Housing Authority

Performance Year 07/01/2020 - 06/30/2021	Total # of Employees	Total %
Number of employees that were rated	1	100%
Number of employees that were unrated	0	0%






STATE CIVIL SERVICE

PES Annual Report - Fiscal Year 2020-2021

Agency: Homer Housing Authority

Performance Year 07/01/2020 - 06/30/2021	Total # of Employees	Total %
Number of employees that were rated	2	100%
Number of employees that were unrated	0	0%



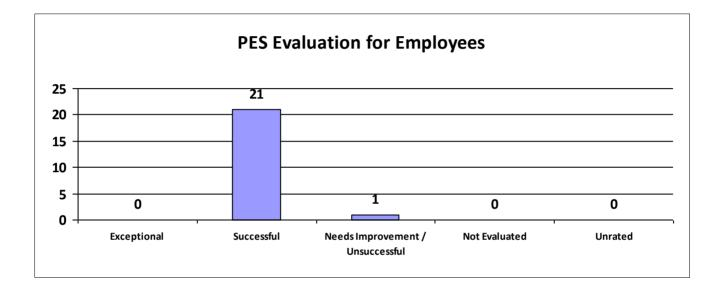


STATE CIVIL SERVICE

PES Annual Report - Fiscal Year 2020-2021

Agency: Houma Housing Authority

Performance Year 07/01/2020 - 06/30/2021	Total # of Employees	Total %
Number of employees that were rated	22	100%
Number of employees that were unrated	0	0%






STATE CIVIL SERVICE

PES Annual Report - Fiscal Year 2020-2021

Agency: Jefferson Parish Housing Authority

Performance Year 07/01/2020 - 06/30/2021	Total # of Employees	Total %
Number of employees that were rated	5	100%
Number of employees that were unrated	0	0%






STATE CIVIL SERVICE

PES Annual Report - Fiscal Year 2020-2021

Agency: Jennings Housing Authority

Performance Year 07/01/2020 - 06/30/2021	Total # of Employees	Total %
Number of employees that were rated	3	100%
Number of employees that were unrated	0	0%



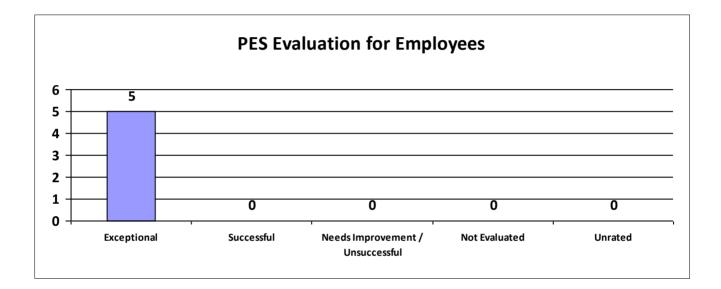


STATE CIVIL SERVICE

PES Annual Report - Fiscal Year 2020-2021

Agency: Jonesboro Housing Authority

Performance Year 07/01/2020 - 06/30/2021	Total # of Employees	Total %
Number of employees that were rated	5	100%
Number of employees that were unrated	0	0%






STATE CIVIL SERVICE

PES Annual Report - Fiscal Year 2020-2021

Agency: Kaplan Housing Authority

Performance Year 07/01/2020 - 06/30/2021	Total # of Employees	Total %
Number of employees that were rated	3	100%
Number of employees that were unrated	0	0%



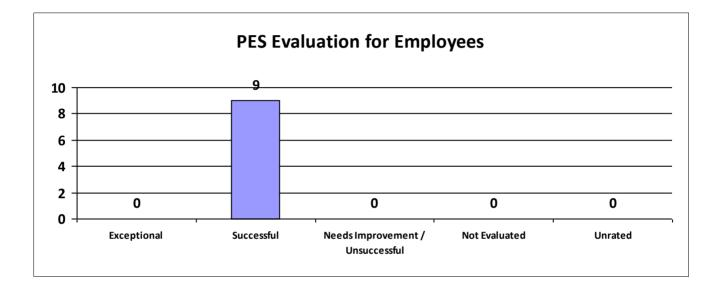


STATE CIVIL SERVICE

PES Annual Report - Fiscal Year 2020-2021

Agency: Lafourche Parish Housing Authority

Performance Year 07/01/2020 - 06/30/2021	Total # of Employees	Total %
Number of employees that were rated	9	100%
Number of employees that were unrated	0	0%






STATE CIVIL SERVICE

PES Annual Report - Fiscal Year 2020-2021

Agency: Lake Arthur Housing Authority

Performance Year 07/01/2020 - 06/30/2021	Total # of Employees	Total %
Number of employees that were rated	1	100%
Number of employees that were unrated	0	0%



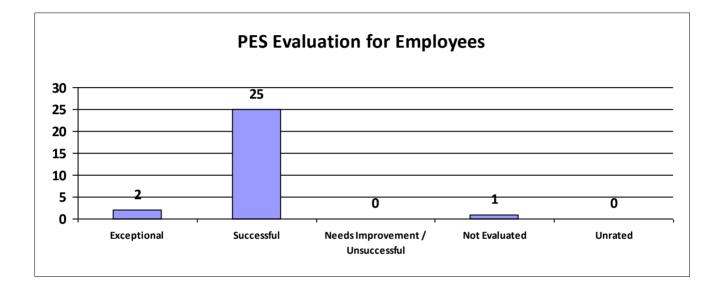


STATE CIVIL SERVICE

PES Annual Report - Fiscal Year 2020-2021

Agency: Lake Charles Housing Authority

Performance Year 07/01/2020 - 06/30/2021	Total # of Employees	Total %
Number of employees that were rated	28	100%
Number of employees that were unrated	0	0%



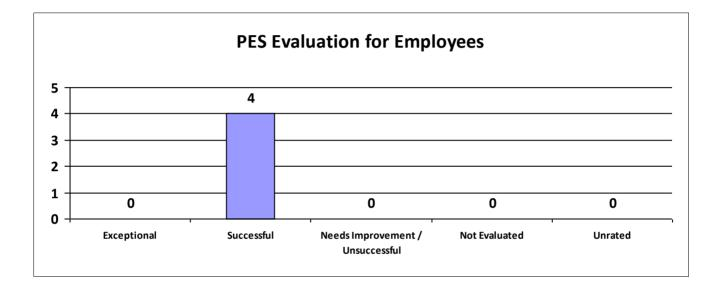


STATE CIVIL SERVICE

PES Annual Report - Fiscal Year 2020-2021

Agency: Lake Providence Housing Authority

Performance Year 07/01/2020 - 06/30/2021	Total # of Employees	Total %
Number of employees that were rated	4	100%
Number of employees that were unrated	0	0%






STATE CIVIL SERVICE

PES Annual Report - Fiscal Year 2020-2021

Agency: Mamou Housing Authority

Performance Year 07/01/2020 - 06/30/2021	Total # of Employees	Total %
Number of employees that were rated	2	100%
Number of employees that were unrated	0	0%



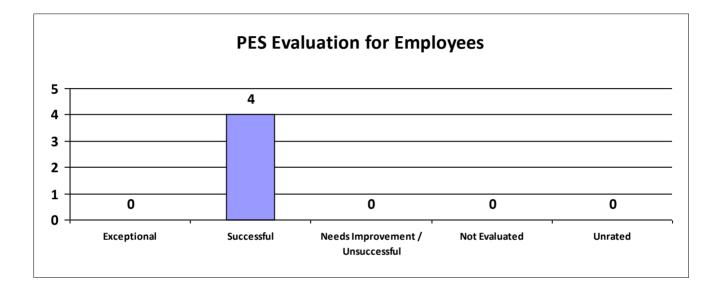


STATE CIVIL SERVICE

PES Annual Report - Fiscal Year 2020-2021

Agency: Marksville Housing Authority

Performance Year 07/01/2020 - 06/30/2021	Total # of Employees	Total %
Number of employees that were rated	4	100%
Number of employees that were unrated	0	0%



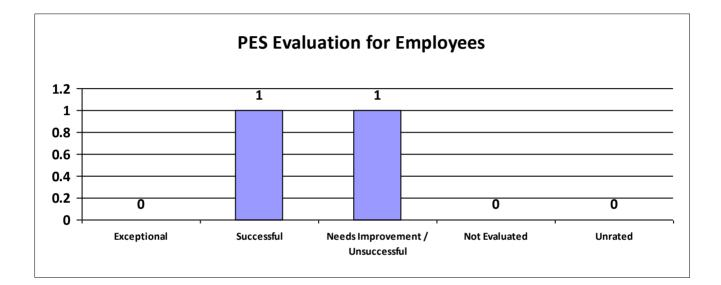


STATE CIVIL SERVICE

PES Annual Report - Fiscal Year 2020-2021

Agency: Merryville Housing Authority

Performance Year 07/01/2020 - 06/30/2021	Total # of Employees	Total %
Number of employees that were rated	2	100%
Number of employees that were unrated	0	0%






STATE CIVIL SERVICE

PES Annual Report - Fiscal Year 2020-2021

Agency: Minden Housing Authority

Performance Year 07/01/2020 - 06/30/2021	Total # of Employees	Total %
Number of employees that were rated	10	100%
Number of employees that were unrated	0	0%



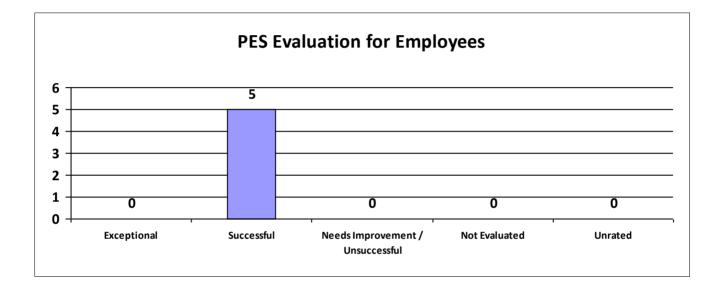


STATE CIVIL SERVICE

PES Annual Report - Fiscal Year 2020-2021

Agency: Morgan City Housing Authority

Performance Year 07/01/2020 - 06/30/2021	Total # of Employees	Total %
Number of employees that were rated	5	100%
Number of employees that were unrated	0	0%






STATE CIVIL SERVICE

PES Annual Report - Fiscal Year 2020-2021

Agency: Natchitoches Parish Housing Authority

Performance Year 07/01/2020 - 06/30/2021	Total # of Employees	Total %
Number of employees that were rated	3	100%
Number of employees that were unrated	0	0%



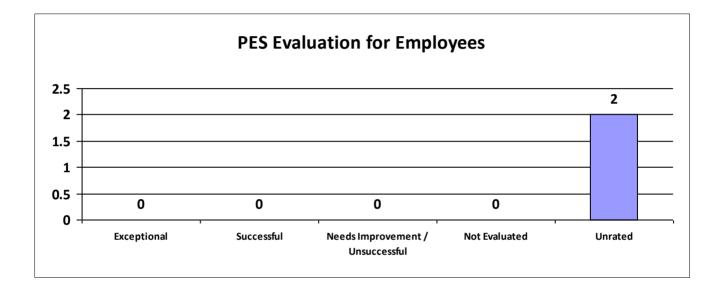


STATE CIVIL SERVICE

PES Annual Report - Fiscal Year 2020-2021

Agency: New Iberia Housing Authority

Performance Year 07/01/2020 - 06/30/2021	Total # of Employees	Total %
Number of employees that were rated	0	0%
Number of employees that were unrated	2	0%



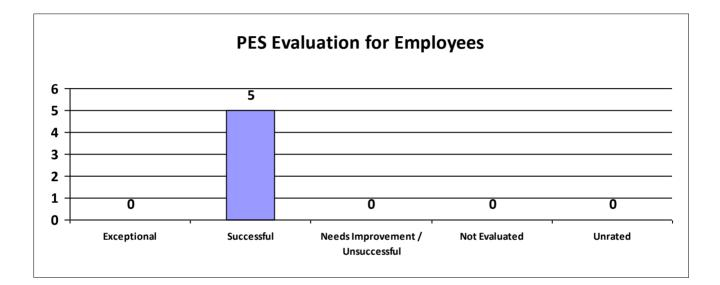


STATE CIVIL SERVICE

PES Annual Report - Fiscal Year 2020-2021

Agency: Oakdale Housing Authority

Performance Year 07/01/2020 - 06/30/2021	Total # of Employees	Total %
Number of employees that were rated	5	100%
Number of employees that were unrated	0	0%



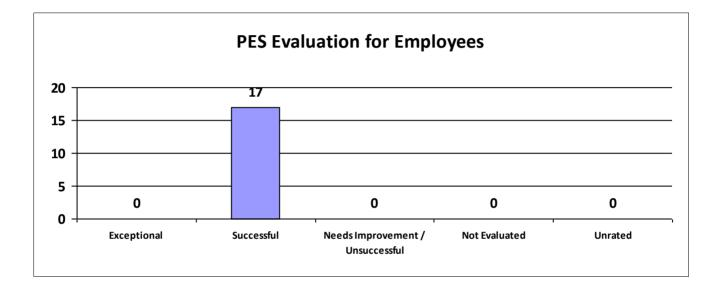


STATE CIVIL SERVICE

PES Annual Report - Fiscal Year 2020-2021

Agency: Opelousas Housing Authority

Performance Year 07/01/2020 - 06/30/2021	Total # of Employees	Total %
Number of employees that were rated	17	100%
Number of employees that were unrated	0	0%






STATE CIVIL SERVICE

PES Annual Report - Fiscal Year 2020-2021

Agency: Patterson Housing Authority

Performance Year 07/01/2020 - 06/30/2021	Total # of Employees	Total %
Number of employees that were rated	2	100%
Number of employees that were unrated	0	0%



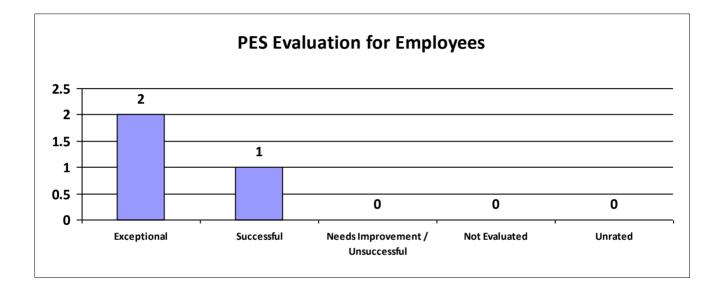


STATE CIVIL SERVICE

PES Annual Report - Fiscal Year 2020-2021

Agency: Pineville Housing Authority

Performance Year 07/01/2020 - 06/30/2021	Total # of Employees	Total %
Number of employees that were rated	3	100%
Number of employees that were unrated	0	0%






STATE CIVIL SERVICE

PES Annual Report - Fiscal Year 2020-2021

Agency: Ponchatoula Housing Authority

Performance Year 07/01/2020 - 06/30/2021	Total # of Employees	Total %
Number of employees that were rated	1	100%
Number of employees that were unrated	0	0%






STATE CIVIL SERVICE

PES Annual Report - Fiscal Year 2020-2021

Agency: Rayne Housing Authority

Performance Year 07/01/2020 - 06/30/2021	Total # of Employees	Total %
Number of employees that were rated	3	100%
Number of employees that were unrated	0	0%






STATE CIVIL SERVICE

PES Annual Report - Fiscal Year 2020-2021

Agency: Rayville Housing Authority

Performance Year 07/01/2020 - 06/30/2021	Total # of Employees	Total %
Number of employees that were rated	2	100%
Number of employees that were unrated	0	0%



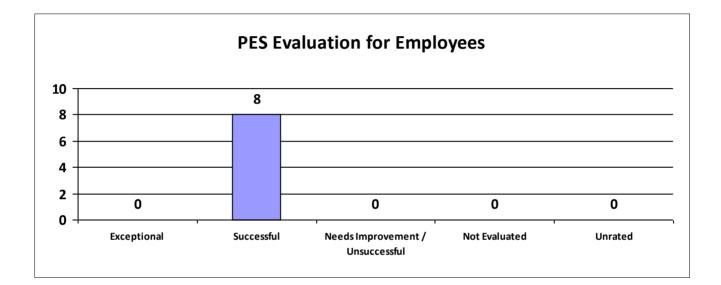


STATE CIVIL SERVICE

PES Annual Report - Fiscal Year 2020-2021

Agency: Ruston Housing Authority

Performance Year 07/01/2020 - 06/30/2021	Total # of Employees	Total %
Number of employees that were rated	8	100%
Number of employees that were unrated	0	0%



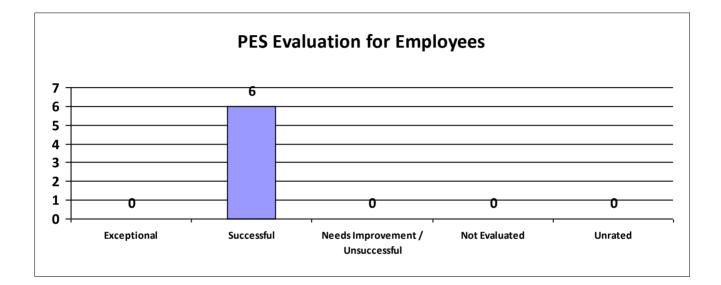


STATE CIVIL SERVICE

PES Annual Report - Fiscal Year 2020-2021

Agency: Sabine Parish Housing Authority

Performance Year 07/01/2020 - 06/30/2021	Total # of Employees	Total %
Number of employees that were rated	6	100%
Number of employees that were unrated	0	0%






STATE CIVIL SERVICE

PES Annual Report - Fiscal Year 2020-2021

Agency: Simmesport Housing Authority

Performance Year 07/01/2020 - 06/30/2021	Total # of Employees	Total %
Number of employees that were rated	2	100%
Number of employees that were unrated	0	0%






STATE CIVIL SERVICE

PES Annual Report - Fiscal Year 2020-2021

Agency: South Landry Housing Authority

Performance Year 07/01/2020 - 06/30/2021	Total # of Employees	Total %
Number of employees that were rated	3	100%
Number of employees that were unrated	0	0%



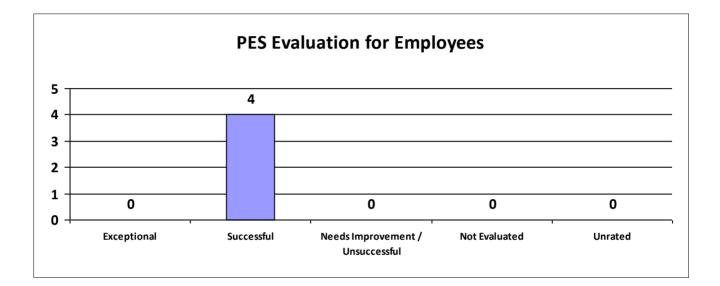


STATE CIVIL SERVICE

PES Annual Report - Fiscal Year 2020-2021

Agency: St Charles Parish Housing Authority

Performance Year 07/01/2020 - 06/30/2021	Total # of Employees	Total %
Number of employees that were rated	4	100%
Number of employees that were unrated	0	0%



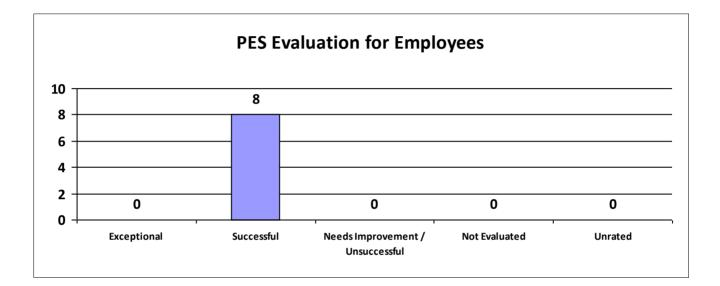


STATE CIVIL SERVICE

PES Annual Report - Fiscal Year 2020-2021

Agency: St Landry Parish Housing Authority

Performance Year 07/01/2020 - 06/30/2021	Total # of Employees	Total %
Number of employees that were rated	8	100%
Number of employees that were unrated	0	0%



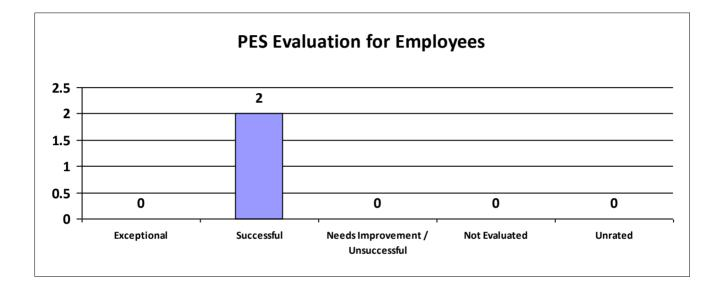


STATE CIVIL SERVICE

PES Annual Report - Fiscal Year 2020-2021

Agency: St Martinville Housing Authority

Performance Year 07/01/2020 - 06/30/2021	Total # of Employees	Total %
Number of employees that were rated	2	100%
Number of employees that were unrated	0	0%



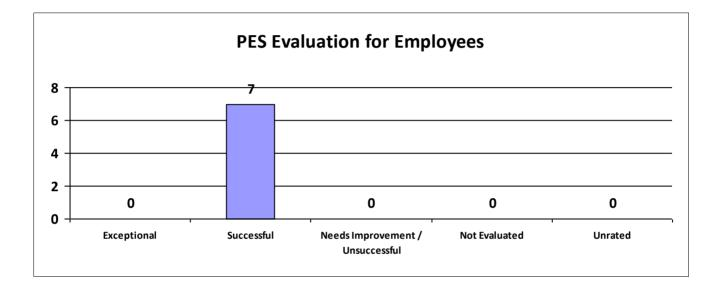


STATE CIVIL SERVICE

PES Annual Report - Fiscal Year 2020-2021

Agency: Sulphur Housing Authority

Performance Year 07/01/2020 - 06/30/2021	Total # of Employees	Total %
Number of employees that were rated	7	100%
Number of employees that were unrated	0	0%



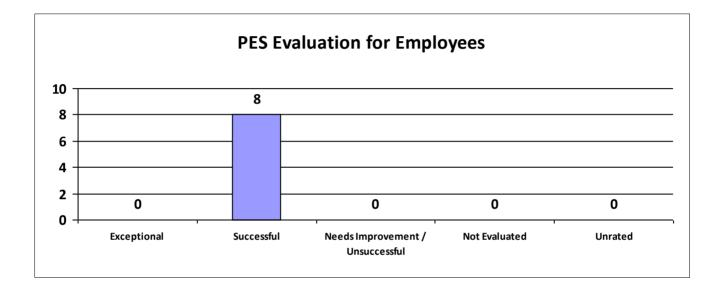


STATE CIVIL SERVICE

PES Annual Report - Fiscal Year 2020-2021

Agency: Thibodaux Housing Authority

Performance Year 07/01/2020 - 06/30/2021	Total # of Employees	Total %
Number of employees that were rated	8	100%
Number of employees that were unrated	0	0%



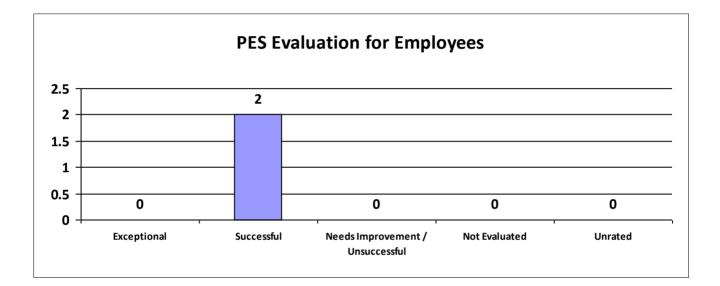


STATE CIVIL SERVICE

PES Annual Report - Fiscal Year 2020-2021

Agency: Vernon Parish Housing Authority

Performance Year 07/01/2020 - 06/30/2021	Total # of Employees	Total %
Number of employees that were rated	2	100%
Number of employees that were unrated	0	0%






STATE CIVIL SERVICE

PES Annual Report - Fiscal Year 2020-2021

Agency: Ville Platte Housing Authority

Performance Year 07/01/2020 - 06/30/2021	Total # of Employees	Total %
Number of employees that were rated	5	100%
Number of employees that were unrated	0	0%






STATE CIVIL SERVICE

PES Annual Report - Fiscal Year 2020-2021

Agency: Westwego Housing Authority

Performance Year 07/01/2020 - 06/30/2021	Total # of Employees	Total %
Number of employees that were rated	7	100%
Number of employees that were unrated	0	0%






STATE CIVIL SERVICE

PES Annual Report - Fiscal Year 2020-2021

Agency: White Castle Housing Authority

Performance Year 07/01/2020 - 06/30/2021	Total # of Employees	Total %
Number of employees that were rated	3	100%
Number of employees that were unrated	0	0%






STATE CIVIL SERVICE

PES Annual Report - Fiscal Year 2020-2021

Agency: Winnfield Housing Authority

Performance Year 07/01/2020 - 06/30/2021	Total # of Employees	Total %
Number of employees that were rated	2	100%
Number of employees that were unrated	0	0%



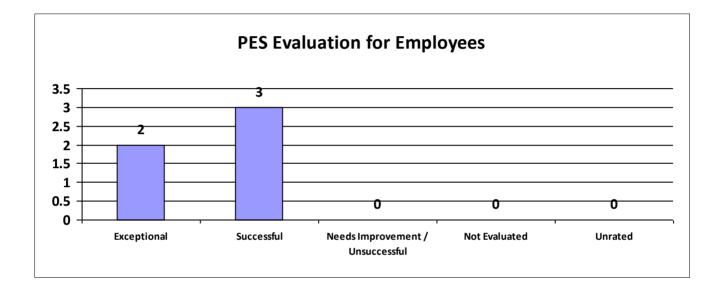


STATE CIVIL SERVICE

PES Annual Report - Fiscal Year 2020-2021

Agency: Winnsboro Housing Authority

Performance Year 07/01/2020 - 06/30/2021	Total # of Employees	Total %
Number of employees that were rated	5	100%
Number of employees that were unrated	0	0%





STATE CIVIL SERVICE

PES Annual Report - Fiscal Year 2020-2021

Major Department: LOUISIANA DEPARTMENT OF HEALTH

Performance Year 07/01/2020 - 06/30/2021	Total # of Employees	Total %
Number of employees that were rated	6,744	100%
Number of employees that were unrated	53	0.79%
Number of employees that were rated Exceptional	742	11%
Number of employees that were rated Successful	5,657	83.88%
Number of employees that were rated Needs Improvement / Unsuccessful	131	2%
Number of employees that were rated Not Evaluated	214	3.17%
Number of employees that were rated Unrated	53	1%




STATE CIVIL SERVICE

PES Annual Report - Fiscal Year 2020-2021

Agency: Embalm&Funrl Dir La St Bd /LDH

Performance Year 07/01/2020 - 06/30/2021	Total # of Employees	Total %
Number of employees that were rated	1	100%
Number of employees that were unrated	0	0%



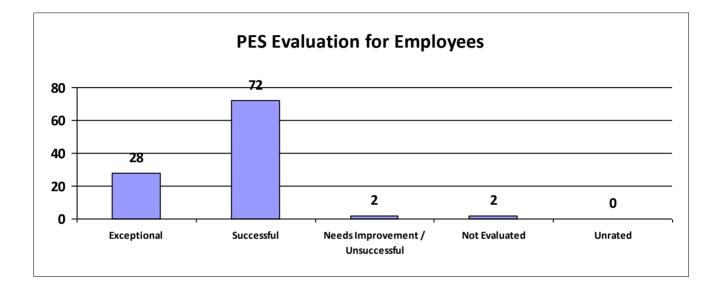


STATE CIVIL SERVICE

PES Annual Report - Fiscal Year 2020-2021

Agency: LDH-Acadiana Area Hman Svc Dst

Performance Year 07/01/2020 - 06/30/2021	Total # of Employees	Total %
Number of employees that were rated	104	100%
Number of employees that were unrated	0	0%



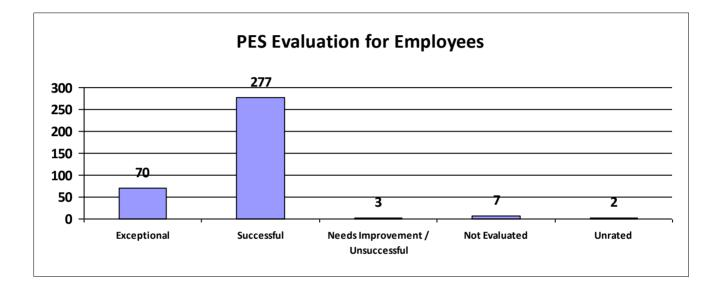


STATE CIVIL SERVICE

PES Annual Report - Fiscal Year 2020-2021

Agency: LDH-Aging and Adult Services

Performance Year 07/01/2020 - 06/30/2021	Total # of Employees	Total %
Number of employees that were rated	357	100%
Number of employees that were unrated	2	1%



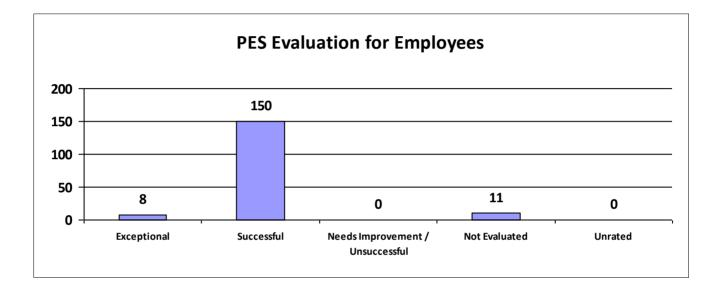


STATE CIVIL SERVICE

PES Annual Report - Fiscal Year 2020-2021

Agency: LDH-Capital Area Human Svc Dst

Performance Year 07/01/2020 - 06/30/2021	Total # of Employees	Total %
Number of employees that were rated	169	100%
Number of employees that were unrated	0	0%



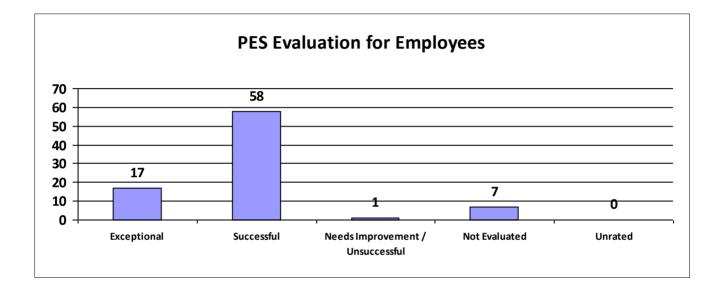


STATE CIVIL SERVICE

PES Annual Report - Fiscal Year 2020-2021

Agency: LDH-Central LA Hum Svc Dist

Performance Year 07/01/2020 - 06/30/2021	Total # of Employees	Total %
Number of employees that were rated	83	100%
Number of employees that were unrated	0	0%






STATE CIVIL SERVICE

PES Annual Report - Fiscal Year 2020-2021

Agency: LDH-Developml Disabilities Cn

Performance Year 07/01/2020 - 06/30/2021	Total # of Employees	Total %
Number of employees that were rated	1	100%
Number of employees that were unrated	1	100%



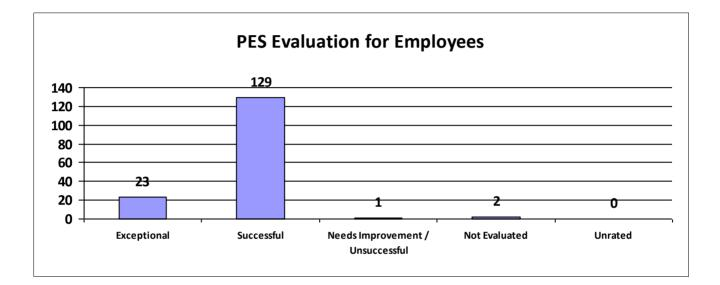


STATE CIVIL SERVICE

PES Annual Report - Fiscal Year 2020-2021

Agency: LDH-Fl Parishes Human Srv Auth

Performance Year 07/01/2020 - 06/30/2021	Total # of Employees	Total %
Number of employees that were rated	155	100%
Number of employees that were unrated	0	0%



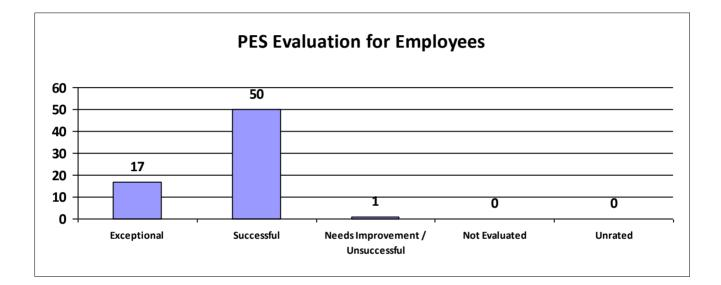


STATE CIVIL SERVICE

PES Annual Report - Fiscal Year 2020-2021

Agency: LDH-Imperial Calc Hum Svc Auth

Performance Year 07/01/2020 - 06/30/2021	Total # of Employees	Total %
Number of employees that were rated	68	100%
Number of employees that were unrated	0	0%



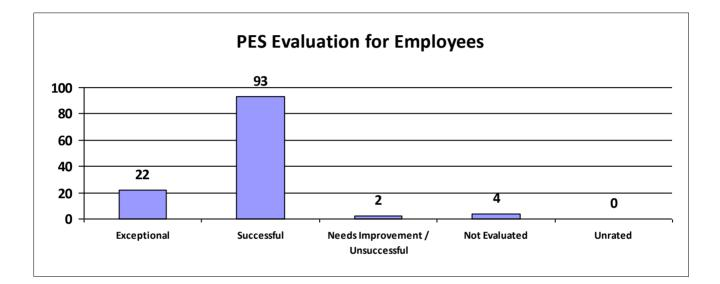


STATE CIVIL SERVICE

PES Annual Report - Fiscal Year 2020-2021

Agency: LDH-Jeff Parish Human Srv Auth

Performance Year 07/01/2020 - 06/30/2021	Total # of Employees	Total %
Number of employees that were rated	121	100%
Number of employees that were unrated	0	0%



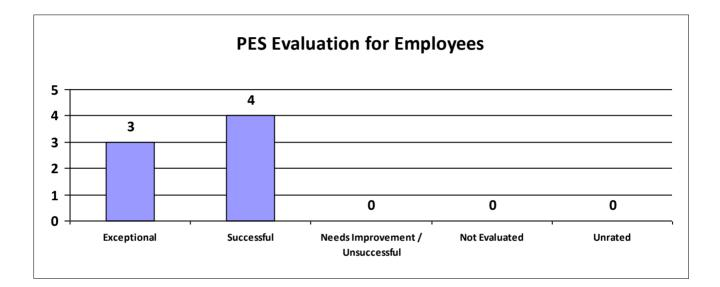


STATE CIVIL SERVICE

PES Annual Report - Fiscal Year 2020-2021

Agency: LDH-LA Emergency Response Net

Performance Year 07/01/2020 - 06/30/2021	Total # of Employees	Total %
Number of employees that were rated	7	100%
Number of employees that were unrated	0	0%



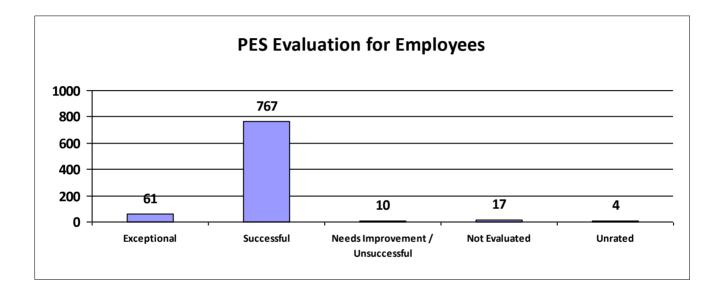


STATE CIVIL SERVICE

PES Annual Report - Fiscal Year 2020-2021

Agency: LDH-Medical Vendor Admin

Performance Year 07/01/2020 - 06/30/2021	Total # of Employees	Total %
Number of employees that were rated	855	100%
Number of employees that were unrated	4	0%






STATE CIVIL SERVICE

PES Annual Report - Fiscal Year 2020-2021

Agency: LDH-Mental Health Area C

Performance Year 07/01/2020 - 06/30/2021	Total # of Employees	Total %
Number of employees that were rated	0	0%
Number of employees that were unrated	0	0%



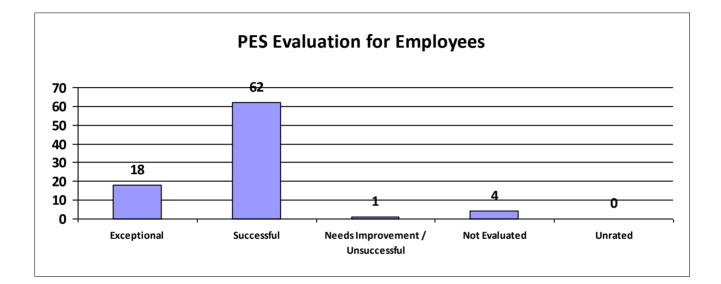


STATE CIVIL SERVICE

PES Annual Report - Fiscal Year 2020-2021

Agency: LDH-NE Delta Human Svc Auth

Performance Year 07/01/2020 - 06/30/2021	Total # of Employees	Total %
Number of employees that were rated	85	100%
Number of employees that were unrated	0	0%



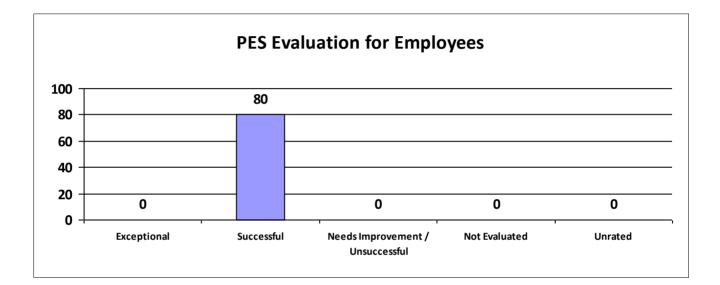


STATE CIVIL SERVICE

PES Annual Report - Fiscal Year 2020-2021

Agency: LDH-NW LA Hum Svcs District

Performance Year 07/01/2020 - 06/30/2021	Total # of Employees	Total %
Number of employees that were rated	80	100%
Number of employees that were unrated	0	0%



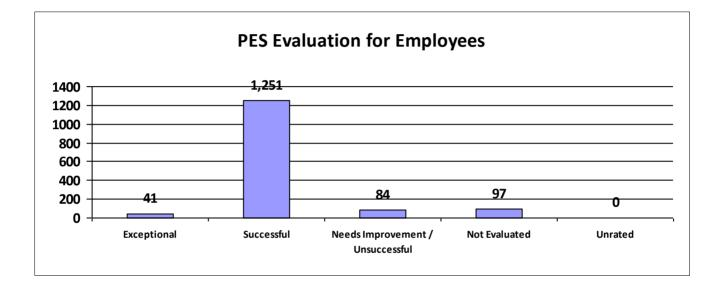


STATE CIVIL SERVICE

PES Annual Report - Fiscal Year 2020-2021

Agency: LDH-Off for Citizen w/ Dev Dis

Performance Year 07/01/2020 - 06/30/2021	Total # of Employees	Total %
Number of employees that were rated	1,473	100%
Number of employees that were unrated	0	0%



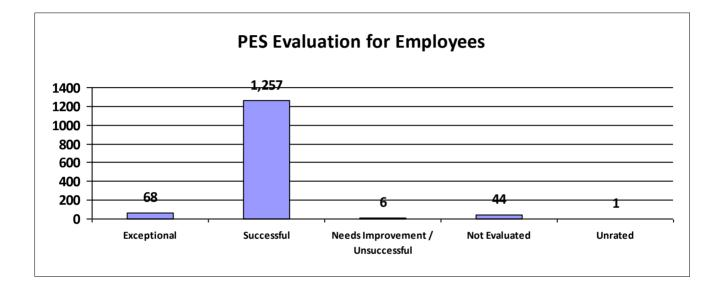


STATE CIVIL SERVICE

PES Annual Report - Fiscal Year 2020-2021

Agency: LDH-Off of Behavioral Health

Performance Year 07/01/2020 - 06/30/2021	Total # of Employees	Total %
Number of employees that were rated	1,375	100%
Number of employees that were unrated	1	0%



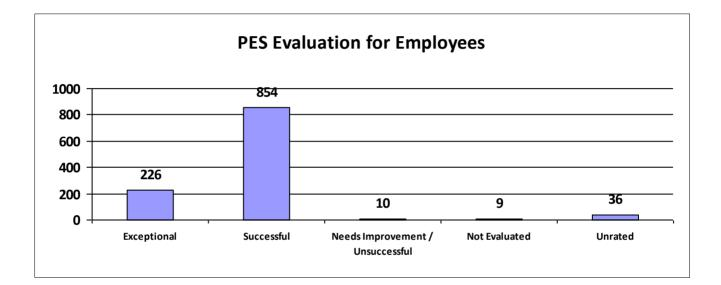


STATE CIVIL SERVICE

PES Annual Report - Fiscal Year 2020-2021

Agency: LDH-Office of Public Health

Performance Year 07/01/2020 - 06/30/2021	Total # of Employees	Total %
Number of employees that were rated	1,099	100%
Number of employees that were unrated	36	3%



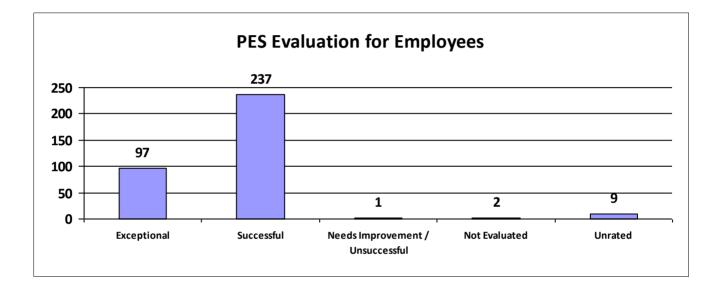


STATE CIVIL SERVICE

PES Annual Report - Fiscal Year 2020-2021

Agency: LDH-Office of Secretary

Performance Year 07/01/2020 - 06/30/2021	Total # of Employees	Total %
Number of employees that were rated	337	100%
Number of employees that were unrated	9	3%



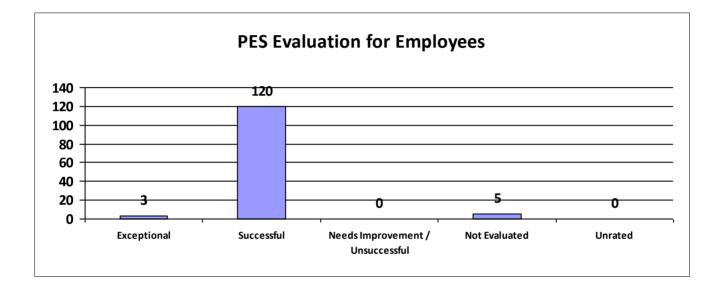


STATE CIVIL SERVICE

PES Annual Report - Fiscal Year 2020-2021

Agency: LDH-S Ctrl LA Human Ser Auth

Performance Year 07/01/2020 - 06/30/2021	Total # of Employees	Total %
Number of employees that were rated	128	100%
Number of employees that were unrated	0	0%






STATE CIVIL SERVICE

PES Annual Report - Fiscal Year 2020-2021

Agency: Lic Prof CounsIrs Bd Exam /LDH

Performance Year 07/01/2020 - 06/30/2021	Total # of Employees	Total %
Number of employees that were rated	1	100%
Number of employees that were unrated	0	0%



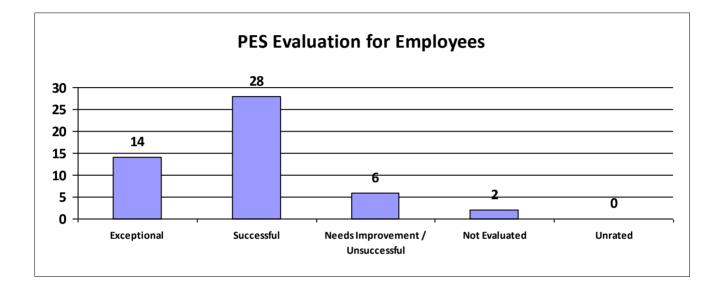


STATE CIVIL SERVICE

PES Annual Report - Fiscal Year 2020-2021

Agency: Med Examrs La St Bd /LDH

Performance Year 07/01/2020 - 06/30/2021	Total # of Employees	Total %
Number of employees that were rated	50	100%
Number of employees that were unrated	0	0%



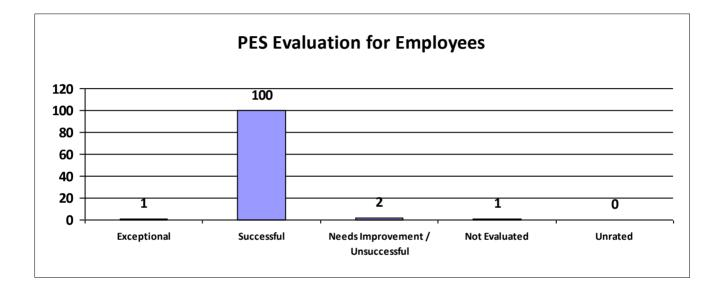


STATE CIVIL SERVICE

PES Annual Report - Fiscal Year 2020-2021

Agency: Metropolitan Human Svc Dst

Performance Year 07/01/2020 - 06/30/2021	Total # of Employees	Total %
Number of employees that were rated	104	100%
Number of employees that were unrated	0	0%



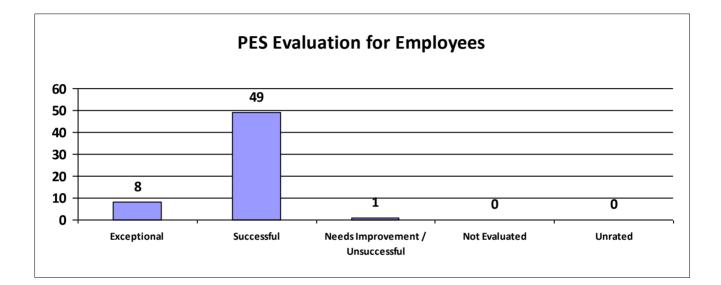


STATE CIVIL SERVICE

PES Annual Report - Fiscal Year 2020-2021

Agency: Nursing La St Bd /LDH

Performance Year 07/01/2020 - 06/30/2021	Total # of Employees	Total %
Number of employees that were rated	58	100%
Number of employees that were unrated	0	0%



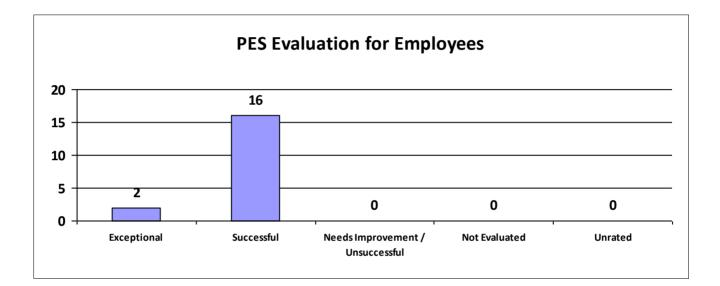


STATE CIVIL SERVICE

PES Annual Report - Fiscal Year 2020-2021

Agency: Pharmacy La Bd Of /LDH

Performance Year 07/01/2020 - 06/30/2021	Total # of Employees	Total %
Number of employees that were rated	18	100%
Number of employees that were unrated	0	0%






STATE CIVIL SERVICE

PES Annual Report - Fiscal Year 2020-2021

Agency: Physical Therapy St Bd /LDH

Performance Year 07/01/2020 - 06/30/2021	Total # of Employees	Total %
Number of employees that were rated	2	100%
Number of employees that were unrated	0	0%



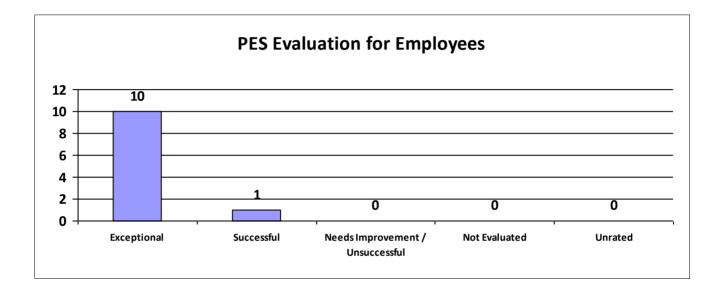


STATE CIVIL SERVICE

PES Annual Report - Fiscal Year 2020-2021

Agency: Prac Nurse Exam La St Bd /LDH

Performance Year 07/01/2020 - 06/30/2021	Total # of Employees	Total %
Number of employees that were rated	11	100%
Number of employees that were unrated	0	0%






STATE CIVIL SERVICE

PES Annual Report - Fiscal Year 2020-2021

Agency: Radiology La St Bd /LDH

Performance Year 07/01/2020 - 06/30/2021	Total # of Employees	Total %
Number of employees that were rated	1	100%
Number of employees that were unrated	0	0%






STATE CIVIL SERVICE

PES Annual Report - Fiscal Year 2020-2021

Agency: Wholesale Drug Dist Bd /LDH

Performance Year 07/01/2020 - 06/30/2021	Total # of Employees	Total %
Number of employees that were rated	1	100%
Number of employees that were unrated	0	0%





STATE CIVIL SERVICE

PES Annual Report - Fiscal Year 2020-2021

Major Department: LOUISIANA HEALTH CARE SERVICES DIVISION

Performance Year 07/01/2020 - 06/30/2021	Total # of Employees	Total %
Number of employees that were rated	269	100%
Number of employees that were unrated	0	0.00%
Number of employees that were rated Exceptional	0	0%
Number of employees that were rated Successful	262	97.40%
Number of employees that were rated Needs Improvement / Unsuccessful	0	0%
Number of employees that were rated Not Evaluated	7	2.60%
Number of employees that were rated Unrated	0	0%

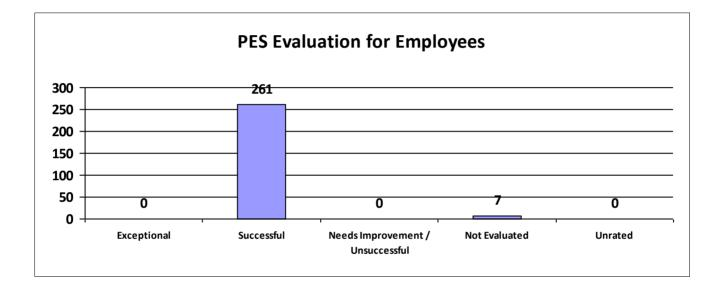


STATE CIVIL SERVICE

PES Annual Report - Fiscal Year 2020-2021

Agency: Lallie Kemp Regional Med Ctr

Performance Year 07/01/2020 - 06/30/2021	Total # of Employees	Total %
Number of employees that were rated	268	100%
Number of employees that were unrated	0	0%






STATE CIVIL SERVICE

PES Annual Report - Fiscal Year 2020-2021

Agency: LSU/Health Care Svc Div

Performance Year 07/01/2020 - 06/30/2021	Total # of Employees	Total %
Number of employees that were rated	1	100%
Number of employees that were unrated	0	0%





STATE CIVIL SERVICE

PES Annual Report - Fiscal Year 2020-2021

Major Department: LOUISIANA WORKFORCE COMMISSION

Performance Year 07/01/2020 - 06/30/2021	Total # of Employees	Total %
Number of employees that were rated	790	100%
Number of employees that were unrated	13	1.65%
Number of employees that were rated Exceptional	35	4%
Number of employees that were rated Successful	718	90.89%
Number of employees that were rated Needs Improvement / Unsuccessful	10	1%
Number of employees that were rated Not Evaluated	27	3.42%
Number of employees that were rated Unrated	13	2%




STATE CIVIL SERVICE

PES Annual Report - Fiscal Year 2020-2021

Agency: Barber Examiners Board /DOL

Performance Year 07/01/2020 - 06/30/2021	Total # of Employees	Total %
Number of employees that were rated	4	100%
Number of employees that were unrated	0	0%



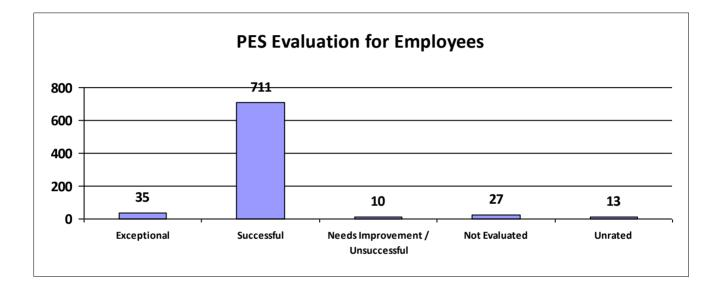


STATE CIVIL SERVICE

PES Annual Report - Fiscal Year 2020-2021

Agency: LWC-Workforce Support & Training

Performance Year 07/01/2020 - 06/30/2021	Total # of Employees	Total %
Number of employees that were rated	783	100%
Number of employees that were unrated	13	2%






STATE CIVIL SERVICE

PES Annual Report - Fiscal Year 2020-2021

Agency: Plumbing La St Bd /LWC

Performance Year 07/01/2020 - 06/30/2021	Total # of Employees	Total %
Number of employees that were rated	3	100%
Number of employees that were unrated	0	0%





STATE CIVIL SERVICE

PES Annual Report - Fiscal Year 2020-2021

Major Department: OFFICE OF JUVENILE JUSTICE

Performance Year 07/01/2020 - 06/30/2021	Total # of Employees	Total %
Number of employees that were rated	519	100%
Number of employees that were unrated	19	3.66%
Number of employees that were rated Exceptional	61	12%
Number of employees that were rated Successful	423	81.50%
Number of employees that were rated Needs Improvement / Unsuccessful	6	1%
Number of employees that were rated Not Evaluated	29	5.59%
Number of employees that were rated Unrated	19	4%

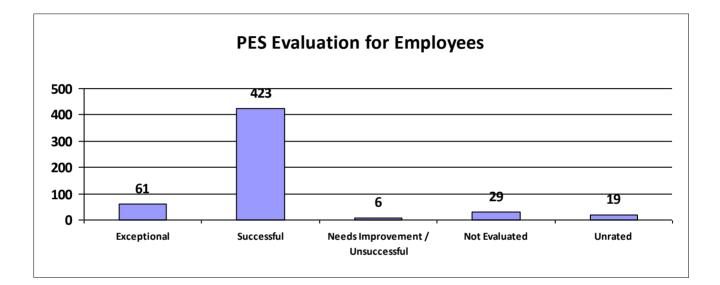


STATE CIVIL SERVICE

PES Annual Report - Fiscal Year 2020-2021

Agency: DYS-Off of Juvenile Justice

Performance Year 07/01/2020 - 06/30/2021	Total # of Employees	Total %
Number of employees that were rated	519	100%
Number of employees that were unrated	19	4%





STATE CIVIL SERVICE

PES Annual Report - Fiscal Year 2020-2021

Major Department: OFFICE OF THE LIEUTENANT GOVERNOR

Performance Year 07/01/2020 - 06/30/2021	Total # of Employees	Total %
Number of employees that were rated	4	100%
Number of employees that were unrated	0	0.00%
Number of employees that were rated Exceptional	4	100%
Number of employees that were rated Successful	0	0.00%
Number of employees that were rated Needs Improvement / Unsuccessful	0	0%
Number of employees that were rated Not Evaluated	0	0.00%
Number of employees that were rated Unrated	0	0%




STATE CIVIL SERVICE

PES Annual Report - Fiscal Year 2020-2021

Agency: LG-Lt Governor

Performance Year 07/01/2020 - 06/30/2021	Total # of Employees	Total %
Number of employees that were rated	4	100%
Number of employees that were unrated	0	0%





STATE CIVIL SERVICE

PES Annual Report - Fiscal Year 2020-2021

Major Department: PORTS, LEVEE BOARDS, FRESH WATER DISTRICTS

Performance Year 07/01/2020 - 06/30/2021	Total # of Employees	Total %
Number of employees that were rated	833	100%
Number of employees that were unrated	4	0.48%
Number of employees that were rated Exceptional	88	11%
Number of employees that were rated Successful	697	83.67%
Number of employees that were rated Needs Improvement / Unsuccessful	13	2%
Number of employees that were rated Not Evaluated	35	4.20%
Number of employees that were rated Unrated	4	0%

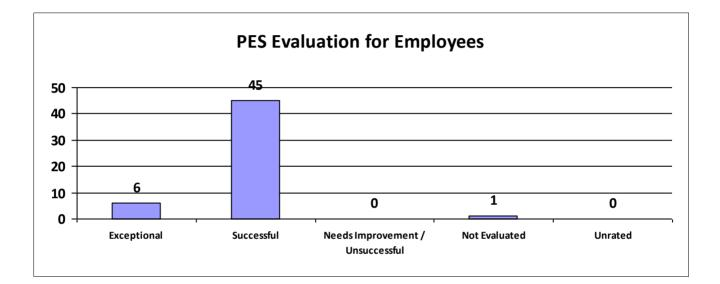


STATE CIVIL SERVICE

PES Annual Report - Fiscal Year 2020-2021

Agency: Atchafalaya Basin Levee District

Performance Year 07/01/2020 - 06/30/2021	Total # of Employees	Total %
Number of employees that were rated	52	100%
Number of employees that were unrated	0	0%



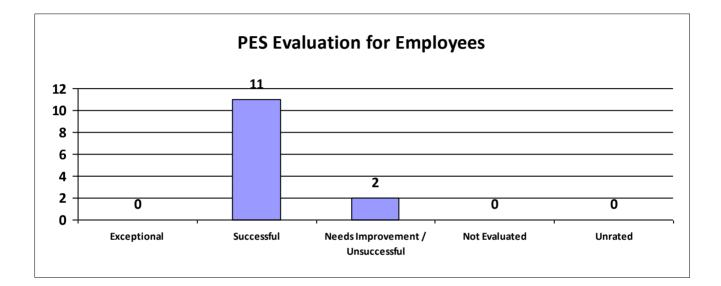


STATE CIVIL SERVICE

PES Annual Report - Fiscal Year 2020-2021

Agency: Caddo Levee District

Performance Year 07/01/2020 - 06/30/2021	Total # of Employees	Total %
Number of employees that were rated	13	100%
Number of employees that were unrated	0	0%



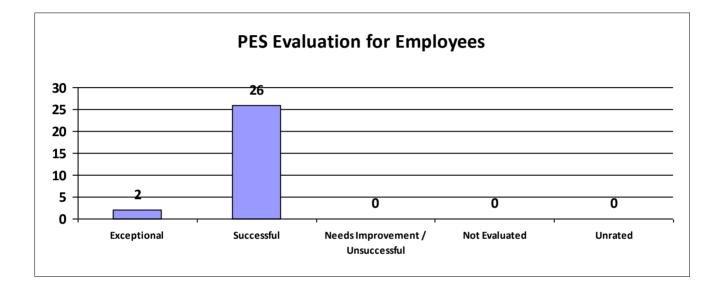


STATE CIVIL SERVICE

PES Annual Report - Fiscal Year 2020-2021

Agency: East Jefferson Levee District

Performance Year 07/01/2020 - 06/30/2021	Total # of Employees	Total %
Number of employees that were rated	28	100%
Number of employees that were unrated	0	0%






STATE CIVIL SERVICE

PES Annual Report - Fiscal Year 2020-2021

Agency: Fifth La Levee District

Performance Year 07/01/2020 - 06/30/2021	Total # of Employees	Total %
Number of employees that were rated	9	100%
Number of employees that were unrated	0	0%



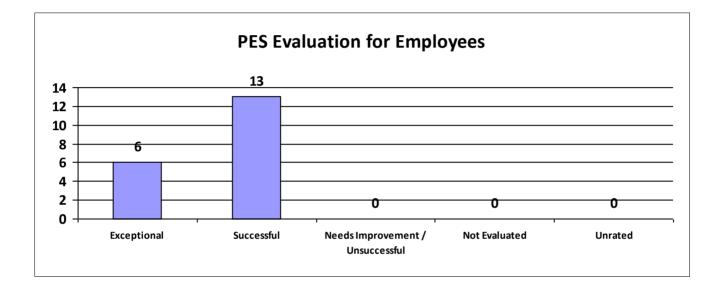


STATE CIVIL SERVICE

PES Annual Report - Fiscal Year 2020-2021

Agency: Greater BR Port Commission

Performance Year 07/01/2020 - 06/30/2021	Total # of Employees	Total %
Number of employees that were rated	19	100%
Number of employees that were unrated	0	0%



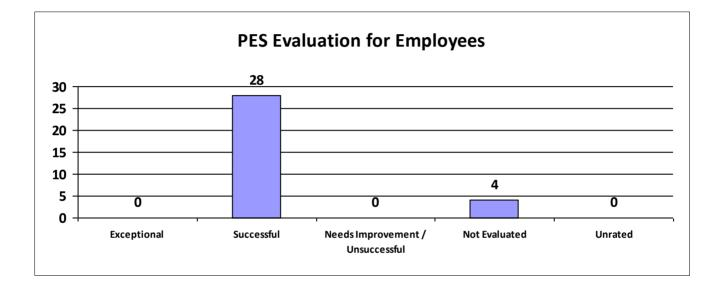


STATE CIVIL SERVICE

PES Annual Report - Fiscal Year 2020-2021

Agency: Lafourche Basin Levee District

Performance Year 07/01/2020 - 06/30/2021	Total # of Employees	Total %
Number of employees that were rated	32	100%
Number of employees that were unrated	0	0%



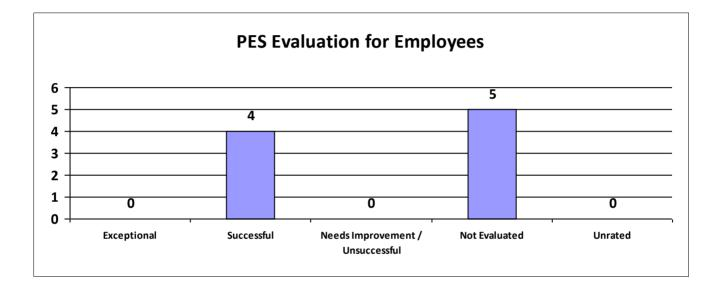


STATE CIVIL SERVICE

PES Annual Report - Fiscal Year 2020-2021

Agency: Lake Borgne Basin Levee District

Performance Year 07/01/2020 - 06/30/2021	Total # of Employees	Total %
Number of employees that were rated	9	100%
Number of employees that were unrated	0	0%



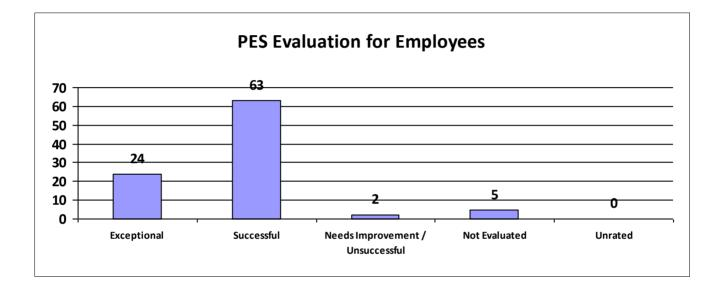


STATE CIVIL SERVICE

PES Annual Report - Fiscal Year 2020-2021

Agency: Lake Charles Harbor & Term District

Performance Year 07/01/2020 - 06/30/2021	Total # of Employees	Total %
Number of employees that were rated	94	100%
Number of employees that were unrated	0	0%



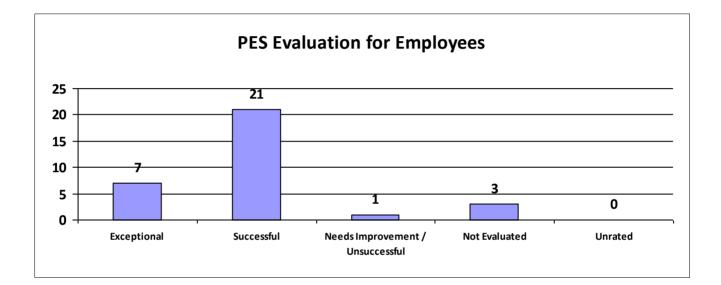


STATE CIVIL SERVICE

PES Annual Report - Fiscal Year 2020-2021

Agency: Lakefront Management Authority

Performance Year 07/01/2020 - 06/30/2021	Total # of Employees	Total %
Number of employees that were rated	32	100%
Number of employees that were unrated	0	0%






STATE CIVIL SERVICE

PES Annual Report - Fiscal Year 2020-2021

Agency: Natchitoches Levee & Drainage

Performance Year 07/01/2020 - 06/30/2021	Total # of Employees	Total %
Number of employees that were rated	5	100%
Number of employees that were unrated	0	0%



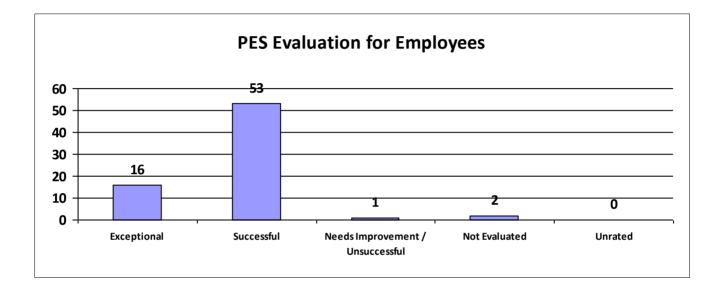


STATE CIVIL SERVICE

PES Annual Report - Fiscal Year 2020-2021

Agency: Orleans Levee District

Performance Year 07/01/2020 - 06/30/2021	Total # of Employees	Total %
Number of employees that were rated	72	100%
Number of employees that were unrated	0	0%



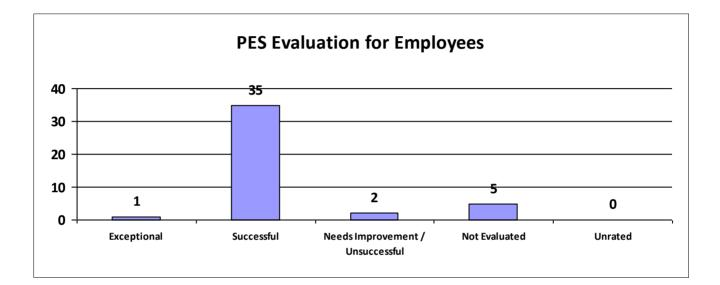


STATE CIVIL SERVICE

PES Annual Report - Fiscal Year 2020-2021

Agency: Pontchartrain Levee District

Performance Year 07/01/2020 - 06/30/2021	Total # of Employees	Total %
Number of employees that were rated	43	100%
Number of employees that were unrated	0	0%



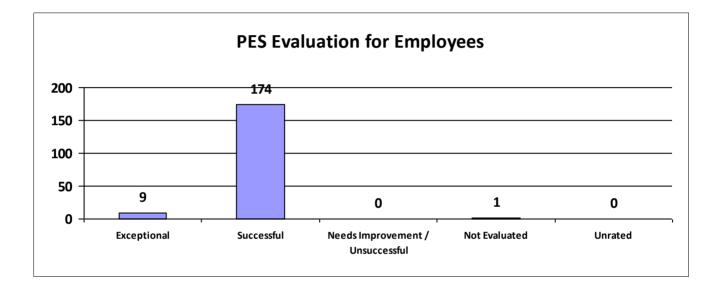


STATE CIVIL SERVICE

PES Annual Report - Fiscal Year 2020-2021

Agency: Port of New Orleans Port Commission

Performance Year 07/01/2020 - 06/30/2021	Total # of Employees	Total %
Number of employees that were rated	184	100%
Number of employees that were unrated	0	0%



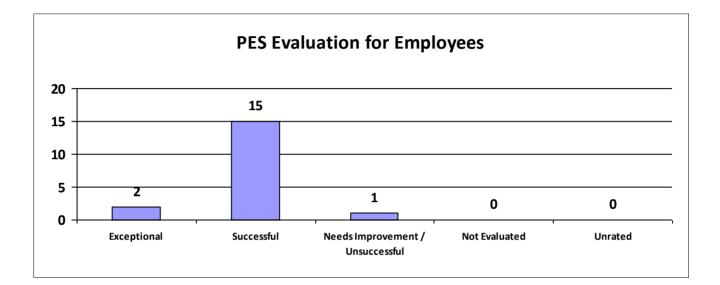


STATE CIVIL SERVICE

PES Annual Report - Fiscal Year 2020-2021

Agency: Red River/Atchaf/Bayou Boeuf

Performance Year 07/01/2020 - 06/30/2021	Total # of Employees	Total %
Number of employees that were rated	18	100%
Number of employees that were unrated	0	0%



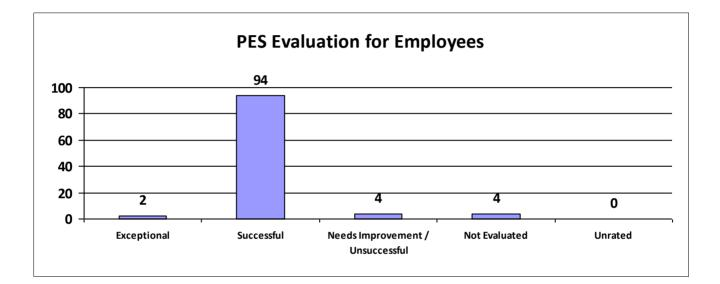


STATE CIVIL SERVICE

PES Annual Report - Fiscal Year 2020-2021

Agency: SE LA Flood Protect Auth-East

Performance Year 07/01/2020 - 06/30/2021	Total # of Employees	Total %
Number of employees that were rated	104	100%
Number of employees that were unrated	0	0%



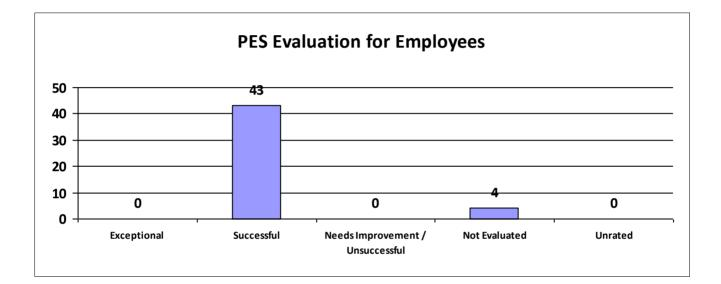


STATE CIVIL SERVICE

PES Annual Report - Fiscal Year 2020-2021

Agency: SE LA Flood Protect Auth-West

Performance Year 07/01/2020 - 06/30/2021	Total # of Employees	Total %
Number of employees that were rated	47	100%
Number of employees that were unrated	0	0%



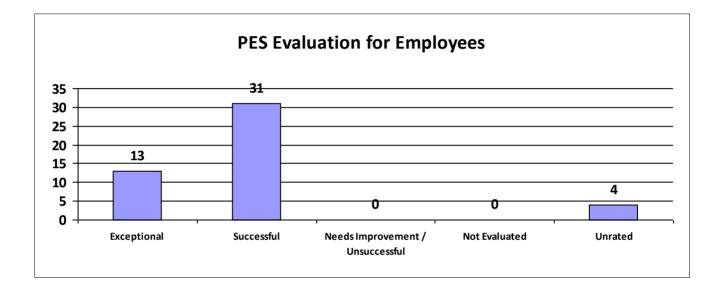


STATE CIVIL SERVICE

PES Annual Report - Fiscal Year 2020-2021

Agency: South Louisiana Port Commission

Performance Year 07/01/2020 - 06/30/2021	Total # of Employees	Total %
Number of employees that were rated	44	100%
Number of employees that were unrated	4	9%



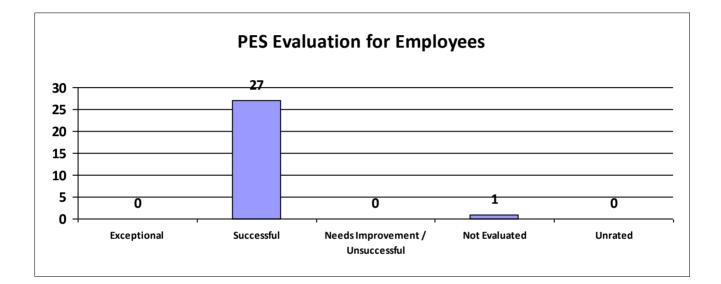


STATE CIVIL SERVICE

PES Annual Report - Fiscal Year 2020-2021

Agency: Tensas Basin Levee District

Performance Year 07/01/2020 - 06/30/2021	Total # of Employees	Total %
Number of employees that were rated	28	100%
Number of employees that were unrated	0	0%





STATE CIVIL SERVICE

PES Annual Report - Fiscal Year 2020-2021

Major Department: PUBLIC SERVICE COMMISSION

Performance Year 07/01/2020 - 06/30/2021	Total # of Employees	Total %
Number of employees that were rated	59	100%
Number of employees that were unrated	0	0.00%
Number of employees that were rated Exceptional	22	37%
Number of employees that were rated Successful	36	61.02%
Number of employees that were rated Needs Improvement / Unsuccessful	0	0%
Number of employees that were rated Not Evaluated	1	1.69%
Number of employees that were rated Unrated	0	0%

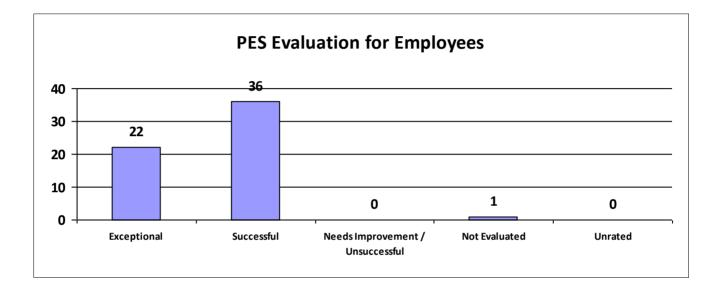


STATE CIVIL SERVICE

PES Annual Report - Fiscal Year 2020-2021

Agency: PSC-Public Service Commission

Performance Year 07/01/2020 - 06/30/2021	Total # of Employees	Total %
Number of employees that were rated	59	100%
Number of employees that were unrated	0	0%





STATE CIVIL SERVICE

PES Annual Report - Fiscal Year 2020-2021

Major Department: RETIREMENT SYSTEMS

Performance Year 07/01/2020 - 06/30/2021	Total # of Employees	Total %
Number of employees that were rated	253	100%
Number of employees that were unrated	0	0.00%
Number of employees that were rated Exceptional	85	34%
Number of employees that were rated Successful	159	62.85%
Number of employees that were rated Needs Improvement / Unsuccessful	5	2%
Number of employees that were rated Not Evaluated	4	1.58%
Number of employees that were rated Unrated	0	0%

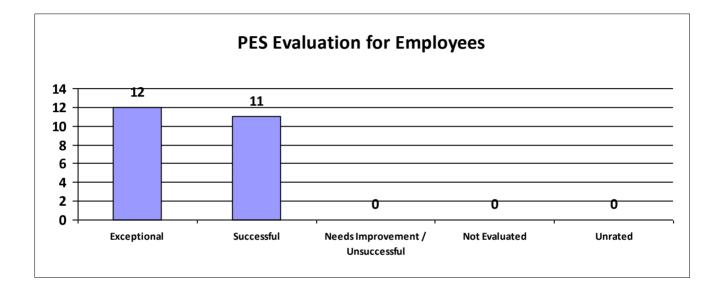


STATE CIVIL SERVICE

PES Annual Report - Fiscal Year 2020-2021

Agency: La School Emp Retirement Sys

Performance Year 07/01/2020 - 06/30/2021	Total # of Employees	Total %
Number of employees that were rated	23	100%
Number of employees that were unrated	0	0%



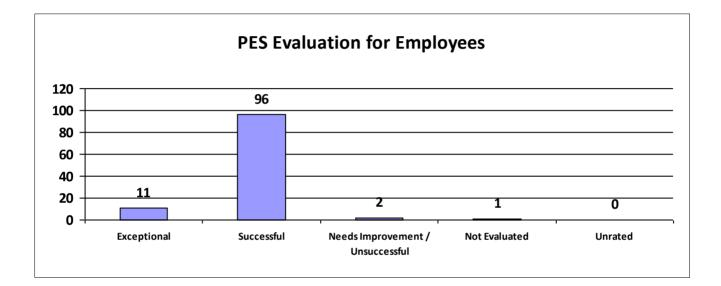


STATE CIVIL SERVICE

PES Annual Report - Fiscal Year 2020-2021

Agency: La St Emp Retirement System

Performance Year 07/01/2020 - 06/30/2021	Total # of Employees	Total %
Number of employees that were rated	110	100%
Number of employees that were unrated	0	0%






STATE CIVIL SERVICE

PES Annual Report - Fiscal Year 2020-2021

Agency: State Police Retirement System

Performance Year 07/01/2020 - 06/30/2021	Total # of Employees	Total %
Number of employees that were rated	2	100%
Number of employees that were unrated	0	0%



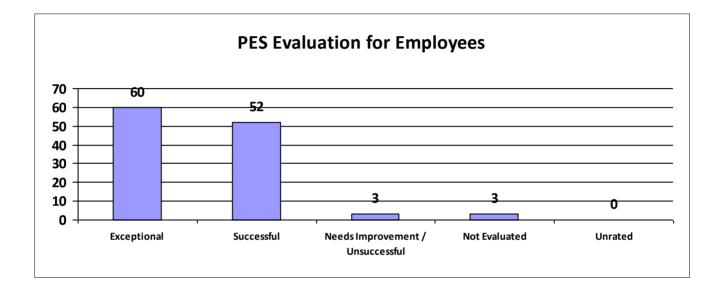


STATE CIVIL SERVICE

PES Annual Report - Fiscal Year 2020-2021

Agency: Teachers Retirement System La

Performance Year 07/01/2020 - 06/30/2021	Total # of Employees	Total %
Number of employees that were rated	118	100%
Number of employees that were unrated	0	0%





STATE CIVIL SERVICE

PES Annual Report - Fiscal Year 2020-2021

Major Department: SECRETARY OF STATE

Performance Year 07/01/2020 - 06/30/2021	Total # of Employees	Total %
Number of employees that were rated	251	100%
Number of employees that were unrated	99	39.44%
Number of employees that were rated Exceptional	75	30%
Number of employees that were rated Successful	173	68.92%
Number of employees that were rated Needs Improvement / Unsuccessful	2	1%
Number of employees that were rated Not Evaluated	1	0.40%
Number of employees that were rated Unrated	99	39%

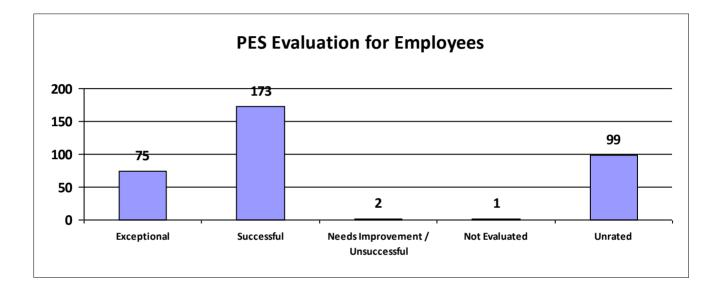


STATE CIVIL SERVICE

PES Annual Report - Fiscal Year 2020-2021

Agency: DOS-Secretary of State

Performance Year 07/01/2020 - 06/30/2021	Total # of Employees	Total %
Number of employees that were rated	251	100%
Number of employees that were unrated	99	39%





STATE CIVIL SERVICE

PES Annual Report - Fiscal Year 2020-2021

Major Department: VETERANS AFFAIRS

Performance Year 07/01/2020 - 06/30/2021	Total # of Employees	Total %
Number of employees that were rated	638	100%
Number of employees that were unrated	0	0.00%
Number of employees that were rated Exceptional	236	37%
Number of employees that were rated Successful	371	58.15%
Number of employees that were rated Needs Improvement / Unsuccessful	11	2%
Number of employees that were rated Not Evaluated	20	3.13%
Number of employees that were rated Unrated	0	0%

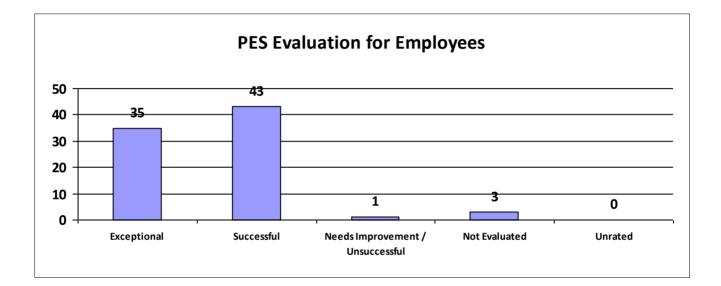


STATE CIVIL SERVICE

PES Annual Report - Fiscal Year 2020-2021

Agency: DVA-Dept of Veterans Affairs

Performance Year 07/01/2020 - 06/30/2021	Total # of Employees	Total %
Number of employees that were rated	82	100%
Number of employees that were unrated	0	0%



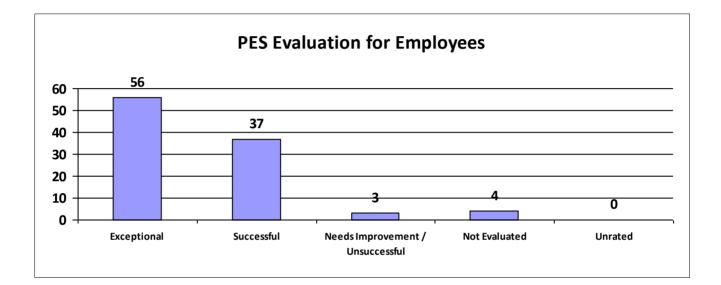


STATE CIVIL SERVICE

PES Annual Report - Fiscal Year 2020-2021

Agency: DVA-Louisiana Veterans Home

Performance Year 07/01/2020 - 06/30/2021	Total # of Employees	Total %
Number of employees that were rated	100	100%
Number of employees that were unrated	0	0%



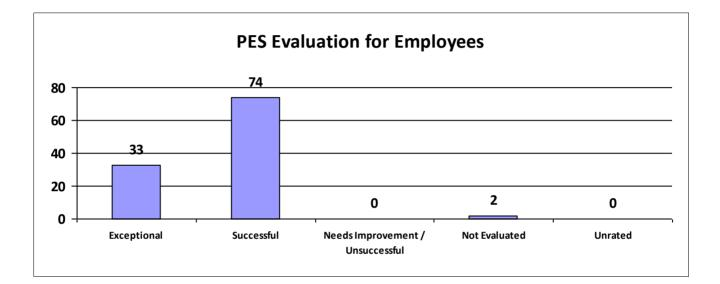


STATE CIVIL SERVICE

PES Annual Report - Fiscal Year 2020-2021

Agency: DVA-NE Louisiana Veterans Home

Performance Year 07/01/2020 - 06/30/2021	Total # of Employees	Total %
Number of employees that were rated	109	100%
Number of employees that were unrated	0	0%



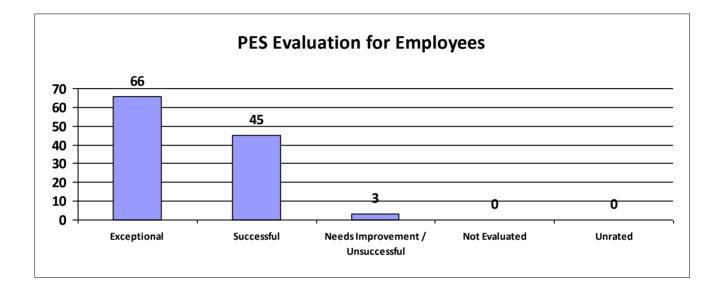


STATE CIVIL SERVICE

PES Annual Report - Fiscal Year 2020-2021

Agency: DVA-NW Louisiana Veterans Home

Performance Year 07/01/2020 - 06/30/2021	Total # of Employees	Total %
Number of employees that were rated	114	100%
Number of employees that were unrated	0	0%



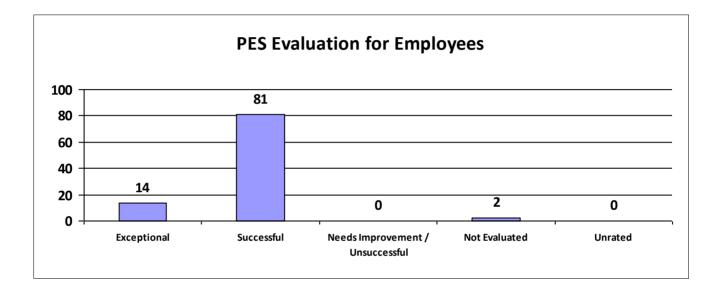


STATE CIVIL SERVICE

PES Annual Report - Fiscal Year 2020-2021

Agency: DVA-SE Louisiana Veterans Home

Performance Year 07/01/2020 - 06/30/2021	Total # of Employees	Total %
Number of employees that were rated	97	100%
Number of employees that were unrated	0	0%



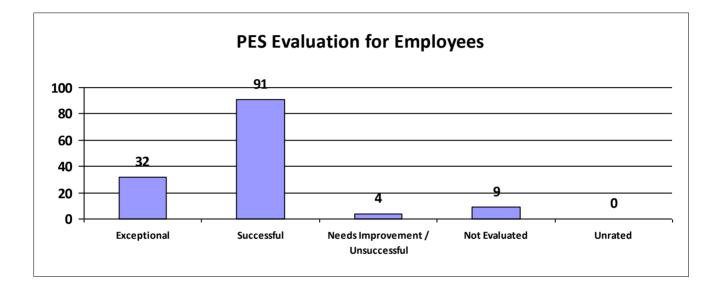


STATE CIVIL SERVICE

PES Annual Report - Fiscal Year 2020-2021

Agency: DVA-SW Louisiana Veterans Home

Performance Year 07/01/2020 - 06/30/2021	Total # of Employees	Total %
Number of employees that were rated	136	100%
Number of employees that were unrated	0	0%



Major Department	Personnel Area	Pers Area Name
CIVIL SERVICE AGENCIES	0560	CS-State Civil Service
CIVIL SERVICE AGENCIES	0561	CS-Municipal Fire Police
CIVIL SERVICE AGENCIES	0562	CS-Ethics Administration
DEPARTMENT OF AGRICULTURE AND FORESTRY	0160	DAF-Agriculture & Forestry
DEPARTMENT OF CHILDREN & FAMILY SERVICES	0360	DCFS-Off for Child/Family Srv
DEPARTMENT OF CORRECTIONS	0400	DOC-Administration
DEPARTMENT OF CORRECTIONS	0402	DOC-La State Penitentiary
DEPARTMENT OF CORRECTIONS	0405	DOC-Raymond Laborde Corr Ctr
DEPARTMENT OF CORRECTIONS	0406	DOC-La Correctional Inst Women
DEPARTMENT OF CORRECTIONS	0408	DOC-Allen Correctional Centr
DEPARTMENT OF CORRECTIONS	0409	DOC-Dixon Correctional Inst
DEPARTMENT OF CORRECTIONS	0413	DOC-Elayn Hunt Correction Ctr
DEPARTMENT OF CORRECTIONS	0414	DOC-David Wade Correction Ctr
DEPARTMENT OF CORRECTIONS	0415	DOC-Adult Probation and Parole
DEPARTMENT OF CORRECTIONS	0416	DOC-Rayburn Correctional Ctr
DEPARTMENT OF CORRECTIONS	0811	DOC-Prison Enterprises
DEPARTMENT OF ECONOMIC DEVELOPMENT	0251	DED-Off of the Secretary
DEPARTMENT OF ECONOMIC DEVELOPMENT	0252	DED-Off Of Business Developmen
DEPARTMENT OF EDUCATION	0678	DOE State Activities
DEPARTMENT OF ENVIRONMENTAL QUALITY	0856	Dept of Environmental Quality
DEPARTMENT OF INSURANCE	0165	DOI-Commissioner of Insurance
DEPARTMENT OF NATURAL RESOURCES	0431	DNR-Office of the Secretary
DEPARTMENT OF NATURAL RESOURCES	0432	DNR-Office of Conservation
DEPARTMENT OF NATURAL RESOURCES	0434	DNR-Off of Mineral Resources
DEPARTMENT OF NATURAL RESOURCES	0435	DNR-Off of Coastal Management
DEPARTMENT OF PUBLIC SAFETY	0418	DPS-Office of Mgt and Finance
DEPARTMENT OF PUBLIC SAFETY	0419	DPS-Office of State Police
DEPARTMENT OF PUBLIC SAFETY	0420	DPS-Office of Motor Vehicles
DEPARTMENT OF PUBLIC SAFETY	0422	DPS-Off of State Fire Marshall
DEPARTMENT OF PUBLIC SAFETY	0424	DPS-Liquefied Petrol Gas Comm
DEPARTMENT OF PUBLIC SAFETY	0425	DPS-La Highway Safety Comm
DEPARTMENT OF PUBLIC SAFETY	0A88	Private Security Examiners
DEPARTMENT OF PUBLIC SAFETY	0A91	Private Investigator Examiners
DEPARTMENT OF REVENUE	0440	DOR-Office of Revenue
DEPARTMENT OF TREASURY	0147	STO-State Treasurer
DEPARTMENT OF WILDLIFE AND FISHERIES	0511	WLF-Off of Mgt & Finance
DEPARTMENT OF WILDLIFE AND FISHERIES	0512	WLF-Off of Secretary
DEPARTMENT OF WILDLIFE AND FISHERIES	0513	WLF-Office of Wildlife
DEPARTMENT OF WILDLIFE AND FISHERIES	0514	WLF-Office of Fisheries
DEPT OF CULTURE, RECREATION AND TOURISM	0261	CRT-Off of the Secretary
DEPT OF CULTURE, RECREATION AND TOURISM	0262	CRT-Off of the State Library
DEPT OF CULTURE, RECREATION AND TOURISM	0263	CRT-Off of State Museum
DEPT OF CULTURE, RECREATION AND TOURISM	0264	CRT-Office of State Parks
DEPT OF CULTURE, RECREATION AND TOURISM	0265	CRT-Off of Cultural Dev
DEPT OF CULTURE, RECREATION AND TOURISM	0267	CRT-Off of Tourism

Major Department	Personnel Area	Pers Area Name
DEPT OF TRANSPORTATION AND DEVELOPMENT	0273	DOTD-Administration
DEPT OF TRANSPORTATION AND DEVELOPMENT	0276	DOTD-Engineering & Operations
DEPT OF TRANSPORTATION AND DEVELOPMENT	0A90	Bd of Reg Prof Eng & Land Surv
DEPT OF TRANSPORTATION AND DEVELOPMENT	N813	Sabine River Authority
EDUCATION - OTHER	0653	SSC-Schools for Deaf & Vis Imp
EDUCATION - OTHER	0656	SSC - Special School District
EDUCATION - OTHER	0657	SSC-JDL La Sch Math Sci & Arts
EDUCATION - OTHER	0662	SSC-La Educational TV Author
EDUCATION - OTHER	0673	SSC-N O Ctr for Creative Arts
EXECUTIVE DEPARTMENT	0102	Gov-Office of Inspector Gen
EXECUTIVE DEPARTMENT	0103	Gov-Mental Health Advocacy Ser
EXECUTIVE DEPARTMENT	0106	Gov-La Tax Commission
EXECUTIVE DEPARTMENT	0107	Gov-Div of Administration
EXECUTIVE DEPARTMENT	0109	Gov - Coast Prot & Restor Auth
EXECUTIVE DEPARTMENT	0112	Gov-Dept of Military Affairs
EXECUTIVE DEPARTMENT	0116	Gov-LA Public Defender Board
EXECUTIVE DEPARTMENT	0129	Gov-La Comm Law Enforce Adm CJ
EXECUTIVE DEPARTMENT	0133	Gov-Office of Elderly Affairs
EXECUTIVE DEPARTMENT	0254	GOV-La St Racing Commission
EXECUTIVE DEPARTMENT	0255	GOV-Office of Financial Instit
EXECUTIVE DEPARTMENT	0800	DOA-Office of Group Benefits
EXECUTIVE DEPARTMENT	0804	DOA-Office of Risk Management
EXECUTIVE DEPARTMENT	0806	DOA-La Property Assist Agency
EXECUTIVE DEPARTMENT	0807	DOA-Fed Property Assistance
EXECUTIVE DEPARTMENT	0815	DOA-Office of Technology Svcs
EXECUTIVE DEPARTMENT	0816	CS-Div of Administrative Law
EXECUTIVE DEPARTMENT	0820	DOA-Office of St Procurement
EXECUTIVE DEPARTMENT	0829	DOA-Off of Aircraft Services
EXECUTIVE DEPARTMENT	0A04	Louisiana Housing Corporation
EXECUTIVE DEPARTMENT	0A97	La Patients Compensation Fund
EXECUTIVE DEPARTMENT	0B01	Arch Examrs La St Bd /Gov
EXECUTIVE DEPARTMENT	0B05	Cemetery Bd La /Gov
EXECUTIVE DEPARTMENT	0B07	CPAs La St Bd /Gov
EXECUTIVE DEPARTMENT	0B11	Real Est Appr Bd Cert La /Gov
EXECUTIVE DEPARTMENT	0B12	Contractor Lic Bd La St /Gov
EXECUTIVE DEPARTMENT	0B20	Real Estate Comm La /Gov
EXECUTIVE DEPARTMENT	0B27	Used Mtr Veh&Parts Comm /Gov
EXECUTIVE DEPARTMENT	0B28	Motor Vehicle Comm La /Gov
EXECUTIVE DEPARTMENT	0B83	State Board of Cosmetology
HIGHER EDUCATION	0601	LSU A & M College
HIGHER EDUCATION	0602	LSU-Alexandria
HIGHER EDUCATION	0603	University of New Orleans
HIGHER EDUCATION	0604	LSU-Health Sciences Center NO
HIGHER EDUCATION	0605	LSU-Eunice
HIGHER EDUCATION	0606	LSU-Shreveport

Major Department	Personnel Area	Pers Area Name	
HIGHER EDUCATION	0607	LSU-Agriculture Center	
HIGHER EDUCATION	0609	LSU-Pennington Biomedical Res	
HIGHER EDUCATION	0611	LSU-Health Sciences Ctr Shreve	
HIGHER EDUCATION	0612	Baton Rouge Community College	
HIGHER EDUCATION	0616	SU A & M College	
HIGHER EDUCATION	0617	SU New Orleans	
HIGHER EDUCATION	0618	SU Shreveport	
HIGHER EDUCATION	0621	Nicholls State University	
HIGHER EDUCATION	0623	Grambling State University	
HIGHER EDUCATION	0625	La Tech University	
HIGHER EDUCATION	0627	McNeese State University	
HIGHER EDUCATION	0629	University of La-Monroe	
HIGHER EDUCATION	0631	Northwestern State University	
HIGHER EDUCATION	0634	Southeastern La University	
HIGHER EDUCATION	0640	University of La-Lafayette	
HIGHER EDUCATION	0641	Delgado Community College	
HIGHER EDUCATION	0643	Nunez Community College	
HIGHER EDUCATION	0644	Bossier Community College	
HIGHER EDUCATION	0671	HED-Board of Regents	
HIGHER EDUCATION	0731	L.E.Fletcher Tech Comm College	
HIGHER EDUCATION	0751	Sowela Tech Comm College	
HIGHER EDUCATION	0770	Northwest Technical College	
HIGHER EDUCATION	0788	Northshore Tech Comm College	
HIGHER EDUCATION	0789	Central LA Tech Comm College	
HIGHER EDUCATION	N645	South La Community College-NP	
HIGHER EDUCATION	N646	River Parish Comm College-NP	
HIGHER EDUCATION	N647	La Delta Community College-NP	
HIGHER EDUCATION	N649	La Comm/Tech College BdSup-NP	
HOUSING AUTHORITIES	0H01	Abbeville Housing Authority	
HOUSING AUTHORITIES	0H02	Colfax Housing Authority	
HOUSING AUTHORITIES	0H03	Alexandria Housing Authority	
HOUSING AUTHORITIES	0H04	Bogalusa Housing Authority	
HOUSING AUTHORITIES	0H05	Berwick Housing Authority	
HOUSING AUTHORITIES	0H07	Breaux Bridge Housing Auth	
HOUSING AUTHORITIES	0H08	Church Point Housing Auth	
HOUSING AUTHORITIES	0H10	Caldwell Parish Housing Auth	
HOUSING AUTHORITIES	0H11	Crowley Housing Authority	
HOUSING AUTHORITIES	0H12	Donaldsonville Housing Auth	
HOUSING AUTHORITIES	0H13	Merryville Housing Authority	
HOUSING AUTHORITIES	0H15	Eunice Housing Authority	
HOUSING AUTHORITIES	0H16	Dequincy Housing Authority	
HOUSING AUTHORITIES	0H18	Jefferson Parish Housing Auth	
HOUSING AUTHORITIES	0H19	Kaplan Housing Authority	
HOUSING AUTHORITIES	0H20	Jonesboro Housing Auth	
HOUSING AUTHORITIES	0H21	Jennings Housing Authority	

Major Department	Personnel Area	Pers Area Name	
HOUSING AUTHORITIES	0H23	Lake Charles Housing Auth	
HOUSING AUTHORITIES	0H24	Mamou Housing Authority	
HOUSING AUTHORITIES	0H25	Marksville Housing Auth	
HOUSING AUTHORITIES	0H27	Morgan City Housing Authority	
HOUSING AUTHORITIES	0H28	New Iberia Housing Authority	
HOUSING AUTHORITIES	0H30	Oakdale Housing Authority	
HOUSING AUTHORITIES	0H32	Opelousas Housing Authority	
HOUSING AUTHORITIES	0H33	Patterson Housing Authority	
HOUSING AUTHORITIES	0H34	Rayne Housing Authority	
HOUSING AUTHORITIES	0H35	Ruston Housing Authority	
HOUSING AUTHORITIES	0H36	St Martinville Housing Auth	
HOUSING AUTHORITIES	0H38	Sulphur Housing Authority	
HOUSING AUTHORITIES	0H39	Thibodaux Housing Authority	
HOUSING AUTHORITIES	0H41	Vernon Parish Housing Auth	
HOUSING AUTHORITIES	0H42	Ville Platte Housing Auth	
HOUSING AUTHORITIES	0H43	Westwego Housing Authority	
HOUSING AUTHORITIES	0H44	St Landry Parish Housing Auth	
HOUSING AUTHORITIES	0H45	Pineville Housing Authority	
HOUSING AUTHORITIES	0H46	South Landry Housing Authority	
HOUSING AUTHORITIES	0H49	Ponchatoula Housing Auth	
HOUSING AUTHORITIES	0H50	Sabine Parish Housing Auth	
HOUSING AUTHORITIES	0H51	Lafourche Parish Housing Auth	
HOUSING AUTHORITIES	0H52	Delacambre Housing Authority	
HOUSING AUTHORITIES	0H55	Lake Providence Housing Auth	
HOUSING AUTHORITIES	0H56	Deridder Housing Authority	
HOUSING AUTHORITIES	0H57	Rayville Housing Authority	
HOUSING AUTHORITIES	0H61	St Charles Parish Housing Auth	
HOUSING AUTHORITIES	0H63	City Of Natchitoches Hse Auth	
HOUSING AUTHORITIES	0H64	Winnfield Housing Authority	
HOUSING AUTHORITIES	0H65	Minden Housing Authority	
HOUSING AUTHORITIES	0H66	Lake Arthur Housing Authority	
HOUSING AUTHORITIES	0H67	Houma Housing Authority	
HOUSING AUTHORITIES	0H70	White Castle Housing Authority	
HOUSING AUTHORITIES	0H72	Natchitoches Parish Hse Auth	
HOUSING AUTHORITIES	0H76	Simmesport Housing Auth	
HOUSING AUTHORITIES	0H83	Elton Housing Authority	
HOUSING AUTHORITIES	0H84	Homer Housing Authority	
HOUSING AUTHORITIES	0H86	Haynesville Housing Authority	
HOUSING AUTHORITIES	0H91	Winnsboro Housing Authority	
LOUISIANA DEPARTMENT OF HEALTH	0300	LDH-Jeff Parish Human Srv Auth	
LOUISIANA DEPARTMENT OF HEALTH	0301	LDH-FI Parishes Human Srv Auth	
LOUISIANA DEPARTMENT OF HEALTH	0302	LDH-Capital Area Human Svc Dst	
LOUISIANA DEPARTMENT OF HEALTH	0303	LDH-Developml Disabilities Cn	
LOUISIANA DEPARTMENT OF HEALTH	0305	LDH-Medical Vendor Admin	
LOUISIANA DEPARTMENT OF HEALTH	0307	LDH-Office of Secretary	

Major Department	Personnel Area	Pers Area Name
LOUISIANA DEPARTMENT OF HEALTH	0309	LDH-S Ctrl LA Human Ser Auth
LOUISIANA DEPARTMENT OF HEALTH	0310	LDH-NE Delta Human Svc Auth
LOUISIANA DEPARTMENT OF HEALTH	0320	LDH-Aging and Adult Services
LOUISIANA DEPARTMENT OF HEALTH	0324	LDH-LA Emergency Response Net
LOUISIANA DEPARTMENT OF HEALTH	0325	LDH-Acadiana Area Hman Svc Dst
LOUISIANA DEPARTMENT OF HEALTH	0326	LDH-Office of Public Health
LOUISIANA DEPARTMENT OF HEALTH	0330	LDH-Off of Behavioral Hlth
LOUISIANA DEPARTMENT OF HEALTH	0331	DHH-Mental Health Area C
LOUISIANA DEPARTMENT OF HEALTH	0340	LDH-Off for Citizen w/ Dev Dis
LOUISIANA DEPARTMENT OF HEALTH	0375	LDH-Imperial Calc Hum Svc Auth
LOUISIANA DEPARTMENT OF HEALTH	0376	LDH-Central LA Hum Svc Dist
LOUISIANA DEPARTMENT OF HEALTH	0377	LDH-NW LA Hum Svcs District
LOUISIANA DEPARTMENT OF HEALTH	0B10	Embalm&Funrl Dir La St Bd /DHH
LOUISIANA DEPARTMENT OF HEALTH	0B13	Med Examrs La St Bd /DHH
LOUISIANA DEPARTMENT OF HEALTH	0B14	Nursing La St Bd /DHH
LOUISIANA DEPARTMENT OF HEALTH	0B15	Physical Therapy St Bd /DHH
LOUISIANA DEPARTMENT OF HEALTH	0B18	Prac Nurse Exam La St Bd /DHH
LOUISIANA DEPARTMENT OF HEALTH	0B19	Radiology La St Bd /DHH
LOUISIANA DEPARTMENT OF HEALTH	0B36	BRD of Drug/Device Distributor
LOUISIANA DEPARTMENT OF HEALTH	0B38	Lic Prof Counslrs Bd Exam /DHH
LOUISIANA DEPARTMENT OF HEALTH	0B41	Pharmacy La Bd Of /DHH
LOUISIANA DEPARTMENT OF HEALTH	N304	Metropolitan Human Svc Dst
LOUISIANA HEALTH CARE SERVICES DIVISION	0308	LSU/Health Care Svc Div
LOUISIANA HEALTH CARE SERVICES DIVISION	0317	Lallie Kemp Regional Med Ctr
LOUISIANA WORKFORCE COMMISSION	0474	LWC-Workforce Support/Training
LOUISIANA WORKFORCE COMMISSION	0B16	Plumbing La St Bd /DOL
LOUISIANA WORKFORCE COMMISSION	0B46	Barber Examiners Board /DOL
OFFICE OF JUVENILE JUSTICE	0403	DYS-Off of Juvenile Justice
OFFICE OF THE LIEUTENANT GOVERNOR	0146	LG-Lt Governor
PORTS, LEVEE BOARDS, FRESH WATER DISTRICTS	0L02	Caddo Levee Dist
PORTS, LEVEE BOARDS, FRESH WATER DISTRICTS	0L03	Lafourche Basin Levee District
PORTS,LEVEE BOARDS,FRESH WATER DISTRICTS	0L05	Tensas Basin Levee Dist
PORTS, LEVEE BOARDS, FRESH WATER DISTRICTS	0L06	Fifth La Levee District
PORTS,LEVEE BOARDS,FRESH WATER DISTRICTS	0L08	Lake Borgne Basin Levee Dist
PORTS,LEVEE BOARDS,FRESH WATER DISTRICTS	0L09	Atchafalaya Basin Levee Dist
PORTS,LEVEE BOARDS,FRESH WATER DISTRICTS	0L10	Orleans Levee Dist
PORTS,LEVEE BOARDS,FRESH WATER DISTRICTS	0L13	Pontchartrain Levee Dist
PORTS,LEVEE BOARDS,FRESH WATER DISTRICTS	0L14	Red River/Atchaf/Bayou Boeuf
PORTS,LEVEE BOARDS,FRESH WATER DISTRICTS	0L21	East Jefferson Levee Dist
PORTS,LEVEE BOARDS,FRESH WATER DISTRICTS	0L26	Natchitoches Levee & Drainage
PORTS,LEVEE BOARDS,FRESH WATER DISTRICTS	0L30	SE LA Flood Protect Auth-East
PORTS,LEVEE BOARDS,FRESH WATER DISTRICTS	0L31	SE LA Flood Protect Auth-West
PORTS,LEVEE BOARDS,FRESH WATER DISTRICTS	0L34	Lakefront Management Authority
PORTS, LEVEE BOARDS, FRESH WATER DISTRICTS	0P03	Greater BR Port Comm
PORTS,LEVEE BOARDS,FRESH WATER DISTRICTS	0P17	Port of New Orleans Port Comm

Major Department	Personnel Area	Pers Area Name
PORTS, LEVEE BOARDS, FRESH WATER DISTRICTS	0P21	South Louisiana Port Comm
PORTS, LEVEE BOARDS, FRESH WATER DISTRICTS	0P26	Lake Charles Harbor & Term Dist
PUBLIC SERVICE COMMISSION	0158	PSC-Public Service Commission
RETIREMENT SYSTEMS	0571	La School Emp Retirement Sys
RETIREMENT SYSTEMS	0572	La St Emp Retirement System
RETIREMENT SYSTEMS	0573	Teachers Retirement System La
RETIREMENT SYSTEMS	0575	State Police Retirement System
SECRETARY OF STATE	0139	DOS-Secretary of State
VETERANS AFFAIRS	0130	DVA-Dept of Veterans Affairs
VETERANS AFFAIRS	0131	DVA-Louisiana Veterans Home
VETERANS AFFAIRS	0132	DVA-NE Louisiana Veterans Home
VETERANS AFFAIRS	0134	DVA-SW Louisiana Veterans Home
VETERANS AFFAIRS	0135	DVA-NW Louisiana Veterans Home
VETERANS AFFAIRS	0136	DVA-SE Louisiana Veterans Home

Major Department	Personnel Area	Personnel Area Code	Classified Employee Count
EDUCATION - OTHER	SSC-Thrive Academy	0658	2
HOUSING AUTHORITIES	Arcadia Housing Authority	0H77	2
HOUSING AUTHORITIES	Bunkie Housing Authority	0H09	3
HOUSING AUTHORITIES	Erath Housing Authority	0H69	1
HOUSING AUTHORITIES	Ferriday Housing Authority	0H75	1
HOUSING AUTHORITIES	Grambling Housing Authority	0H80	1
HOUSING AUTHORITIES	Independence Housing Authority	0H53	1
HOUSING AUTHORITIES	Kinder Housing Authority	0H74	1
HOUSING AUTHORITIES	Leesville Housing Authority	0H62	1
HOUSING AUTHORITIES	Oberlin Housing Authority	0H82	1
HOUSING AUTHORITIES	Rapides Housing Authority	0H71	4
HOUSING AUTHORITIES	St James Parish Housing Authority	0H59	7
HOUSING AUTHORITIES	St John The Baptist Housing Authority	0H54	4
HOUSING AUTHORITIES	Vinton Housing Authority	0H40	2
LOUISIANA DEPARTMENT OF HEALTH	Dentistry La St Bd /LDH	0B35	3
LOUISIANA DEPARTMENT OF HEALTH	Social Work Exam La Bd /LDH	0B48	1

CONTACT INFORMATION

BYRON P. DECOTEAU, JR., MSHLD DIRECTOR	CHRIS DEER, CCP DEPUTY DIRECTOR	NICOLE TUCKER, MBA CHIEF OPERATING OFFICER
		005 0 40 00 4 4

225.342.8272 byron.decoteau@la.gov chris.deer@la.gov

225.219.9424

225.342.8264 nicole.tucker@la.gov

State Civil Service

P.O. Box 94111 Baton Rouge, LA 70804-9111 225.342.8274 www.civilservice.la.gov

